

MGM INSTITUTE OF HEALTH SCIENCES

(Deemed to be University u/s 3 of UGC Act, 1956) **Grade 'A++' Accredited by NAAC**

Sector-01, Kamothe, Navi Mumbai -410 209 Tel 022-27432471, 022-27432994, Fax 022 -27431094

E-mail: registrar@mgmuhs.com; Website: www.mgmuhs.com

CHOICE BASED CREDIT SYSTEM

(CBCS)

(with effect from 2022-23 Batch onwards)

Curriculum for

B.Sc. Nursing

Amended upto AC-46/2023, Dated 28/04/2023

Amended History

- Approved as per AC 42/2022 [Resolution No. 4.17], Dated 26/04/2022.
 Amended as per AC 44/2022 [Resolution No. 6.15] Dated 09/12/2022.
- 3. Amended as per AC 46/2023 [Resolution No. 6.18], [Resolution No 6.19] Dated 28/04/2023.



(Deemed University u/s of UGC Act,1956) Grade 'A++' Accredited by NAAC

B.S_C. NURSING CURRICULUM

2023



(Deemed University u/s of UGC Act,1956) **Grade 'A++' Accredited by NAAC**



Nursing is an art; and if it is to be made an art, requires as exclusive a devotion, as hard a preparation as any painter's or sculptor's work; for what is the having to do with dead canvas or cold marble, compared with having to do with the living body......the temple of God's spirit....... it is one of the fine arts. I have almost said the finest of fine arts.

Florence Nightingale



(Deemed University u/s of UGC Act,1956)
Grade 'A++' Accredited by NAAC
B.Sc. NURSING CURRICULUM

INTRODUCTION OF THE PROGRAM

The B.Sc. nursing degree program is a four-year fulltime program comprising eight semesters, which prepares B.Sc. nursing graduates qualified to practice nursing and midwifery in a variety of settings in either public/government or private healthcare settings. It adopts credit system and semester system as per the authority guidelines with minor modifications suitable to professional education in a hybrid form. The program encompasses foundational, core and elective courses. The choice-based system is applicable to electives only and is offered in the form of modules. Modular learning is also integrated in the foundational as well as core courses that are mandatory.

The program prepares nurses and midwives for generalist nursing including midwifery practice. Knowledge acquisition related to wellness, health promotion, illness, disease management and care of the dying is core to nursing practice. Mastery of competencies is the main focus. Students are provided with opportunities to learn a whole range of skills in addition to acquiringknowledge related to nursing practice (nursing and midwifery). This is achieved through learning in skill lab/ simulated lab and clinical environment. Simulation will be integrated throughout the curriculum wherever feasible to enable them to develop competencies before entry into real field of practice.

The revised curriculum embraces competency-based and outcome-based approach throughout the program integrating mastery learning and self-directed learning. Transformational and relationship based educational approaches are emphasized. Through the educational process the students assimilate and synthesize knowledge, cultivate critical thinking skills and developcare strategies. Competencies that reflect practice standards of the Council address the areas of cultural diversity, communication technology, teamwork and collaboration, safety, quality, therapeutic interventions and evidence- based practice. They are prepared to provide safe and competent care to patients across life span and influence patient outcomes.



(Deemed University u/s of UGC Act,1956)
Grade 'A++' Accredited by NAAC
B.Sc. NURSING CURRICULUM

PHILOSOPHY OF THE PROGRAMME

Philosophy based on Indian Nursing Council

Health and wellness are two fundamental concepts that are integrated throughout the program. Health is a state of well- being that encompasses physical, psychological, social, economic and spiritual dimensions. Wellness is the individual's perception of wellness and is influenced by the presence of disease and individual's ability to adapt. Health is a right of all people. Individuals have a right to be active participants in achieving health as they perceive it. Society consists of dynamic and interactive systems involving individuals, families, groups and communities. Cultural diversity, race, caste, creed, socio economic levels, religion, lifestyles, changes in environment and political factors influence it. Nurses and midwives recognize and respect human differences and diversity of population within society and provide ethical care with respect and dignity and protect their rights.

Nursing as a profession and a discipline utilizes knowledge derived from arts, sciences (physical, biological and behavioral), humanities and human experience. Nursing science incorporates clinical competence, critical thinking, communication, teaching learning, professionalism, and caring and cultural competency. Nurses collaborate with other health disciplines to solve individual and community health problems. Nursing facilitates evidence-based practice, compassionate caring among its practitioners in response to emerging issues in healthcare and new discoveries and technologies in profession. Nursing practice requires personal commitment to professional development and life-long learning.

Scope of nursing and midwifery practice encompasses provision of promotive, preventive, curative and rehabilitative aspects of care to people across the life span in a wide variety of healthcare settings. Nursing practice is based on acquisition of knowledge, understanding, attitude, competencies and skills through the Council's curricular and practice standards. The competencies in which the students are trained will guide them in performing their scopeof practice. Nursing offers qualified nurses and midwives a wealth of opportunities in the fieldof practice, education, management and research in India and overseas.



(Deemed University u/s of UGC Act,1956)
Grade 'A++' Accredited by NAAC
B.Sc. NURSING CURRICULUM

The undergraduate nursing program is broad based education within an academic curricular framework specifically directed to the development of critical thinking skills, competencies appropriate to human and professional values. Blended learning approach comprising of experiential learning, reflective learning, scenario based learning and simulated learning is also inbuilt. The teaching learning process encourages mastery learning, modular, self-directed and self-accountable in choice making in terms of elective courses. The program prepares its graduates to become exemplary citizens by adhering to code of ethics and professional conduct at all times in fulfilling personal, social and professional obligations so as to respond to national aspirations. Health and community orientation are provided with special emphasis on national health problems, national health programs and national health policy directives to achieve universal health care for all citizens of India. The main roles of graduates would be provider of care with beginning proficiency in delivering safe care, coordinator/manager of care by being active participant of inter-professional team and member of a profession demonstrating self-responsibility and accountability for practice as well as to support the profession.

The faculty has the responsibility to be role models and create learning environment that facilitates cultivation of critical thinking, curiosity, creativity and inquiry driven self-directed learning and attitude of life-long learning in students. Learners and educators interact in a process whereby students gain competencies required to function within their scope of practice.



(Deemed University u/s of UGC Act,1956)
Grade 'A++' Accredited by NAAC
B.Sc. NURSING CURRICULUM

AIMS & OBJECTIVES OF B.Sc. NURSING PROGRAMME:

The aims and objectives of the undergraduate program are to

AIMS:

- 1. Produce knowledgeable competent nurses and midwives with clear critical thinking skills who are caring, motivated, assertive and well-disciplined responding to the changing needs of profession, healthcare delivery system and society.
- Prepare them to assume responsibilities as professional, competent nurses and midwives in providing promotive, preventive, curative and rehabilitative healthcare services in any healthcare setting.
- 3. Prepare nurses and midwives who can make independent decisions in nursing situations within the scope of practice, protect the rights of individuals and groups and conduct research in the areas of nursing practice and apply evidence- based practice.
- 4. Prepare them to assume role of practitioner, teacher, supervisor and manager in all healthcare settings.

OBJECTIVES

On completion of the B.Sc. Nursing program, the nursing graduates will be able to;

- 1. Utilize critical thinking to synthesize knowledge derived from physical, biological, behavioral sciences, and humanities, in the practice of professional nursing and midwifery.
- 2. Practice professional nursing and midwifery competently and safely in diverse settings, utilizing caring, critical thinking and therapeutic nursing interventions with individuals, families, populations and communities at any developmental stage and with varied lived health experiences.
- 3. Provide promotive, preventive and restorative health services in line with national health policies and programs.
- 4. Integrate professional caring into practice decisions that encompass values, ethical, and moral and legal aspects of nursing.



(Deemed University u/s of UGC Act,1956)
Grade 'A++' Accredited by NAAC
B.Sc. NURSING CURRICULUM

- 5. Respect the dignity, worth, and uniqueness of self and others.
- 6. Apply concepts of leadership, autonomy and management to the practice of nursing and midwifery to enhance quality and safety in health care.
- 7. Utilize the latest knowledge and skills related to information and technology to enhance patient outcomes.
- 8. Communicate effectively with patients, peers, and all health care providers.
- 9. Utilize the requisite knowledge, skills and technologies to practice independently and collaboratively with all health professionals applying the principles of safety and quality improvement.
- 10. Integrate research findings and nursing theory in decision making in evidence-based practice.
- 11. Accept responsibility and accountability for the effectiveness of one's own nursing and midwifery practice and professional growth as a learner, clinician and leader.
- 12. Participate in the advancement of the profession to improve health care for the betterment of the global society.



(Deemed University u/s of UGC Act,1956)
Grade 'A++' Accredited by NAAC
B.Sc. NURSING CURRICULUM

CORE COMPETENCIES FOR NURSING AND MIDWIFERY PRACTICE BY B.Sc. NURSING GRADUATE

{Is adapted from NLN Model and Massachusetts: Nurse of the Future – Core Competencies (2016) as shown in **figure 1**}

The B.Sc. Graduate nurse will be able to:

- 1. **Patient centered care:** Provide holistic care recognizing individual patient's preferences, values and needs, that is compassionate, coordinated, age and culturally appropriate safe and effective care.
- 2. **Professionalism:** Demonstrate accountability for the delivery of standard-based nursing care as per the Council standards that is consistent with moral, altruistic, legal, ethical, regulatory and humanistic principles.
- 3. **Teaching & Leadership:** Influence the behavior of individuals and groups within their environment and facilitate establishment of shared goals through teaching and leadership
- 4. **System-based practice:** Demonstrate awareness and responsiveness to the context of healthcare system and ability to manage resources essential to provide optimal quality of care.
- 5. **Health informatics and Technology:** Use technology and synthesize information and collaborate to make critical decisions that optimize patient outcomes.
- 6. **Communication:** Interact effectively with patients, families and colleagues fostering mutual respect and shared decision making to enhance patient satisfaction and health outcomes.
- 7. **Teamwork and Collaboration:** Function effectively within nursing and interdisciplinary teams, fostering open communication, mutual respect, shared decision making, team learning and development.
- 8. **Safety:** Minimize risk of harm to patients and providers through both system effectiveness and individual performance.
- 9. **Quality improvement:** Use data to monitor the outcomes of care processes andutilize improvement methods to design and test changes to continuously improve quality and safety of healthcare system.
- 10. **Evidence based practice:** Identify, evaluate and use the best current evidence coupled with clinical expertise and consideration of patient's preferences, experience and values to make practical decisions.



(Deemed University u/s of UGC Act,1956) **Grade 'A++' Accredited by NAAC**

B.Sc. NURSING CURRICULUM

CORE COMPETENCIES REQUIRED FOR PROFESSIONAL NURSING AND MIDWIFERY PRACTICE IN ALL PRACTICE SETTINGS

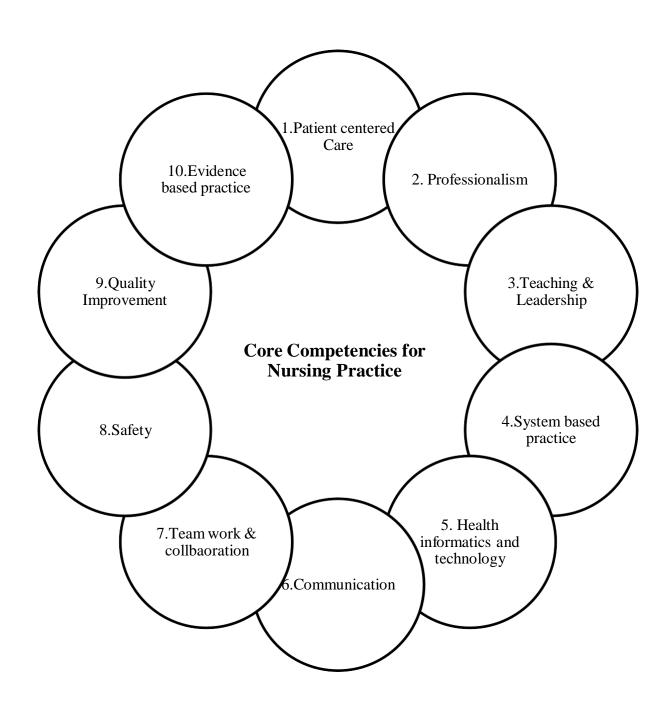


Figure 1. Core competencies for nursing and midwifery practice by B.Sc. Nursing Graduate {Adapted from NLN Model and Massachusetts: Nurse of the Future – Core Competencies (2016)}

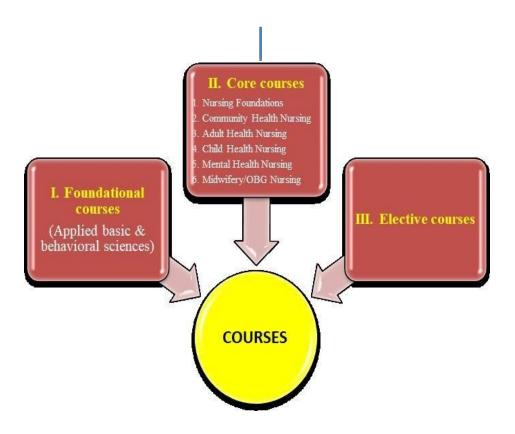


(Deemed University u/s of UGC Act,1956)
Grade 'A++' Accredited by NAAC
B.Sc. NURSING CURRICULUM

CURRICULAR FRAMEWORK: COMPETENCY BASED URRICULUM

The B.Sc. Nursing program is a four-year program comprising of eight semesters that is credit and semester based. It is choice based only for elective courses. Competency based curriculum is the main approach that is based on ten core competencies. The courses are categorized into foundational courses, core courses and elective courses. The curricular framework shown in Figure 2 depicts the entire course of curriculum, which is further outlined in the program structure.

B.Sc. NURSING PROGRAM - Four years (8 semesters) CREDIT SYSTEM & SEMESTER SYSTEM



TEN CORE COMPETENCIES (Figure 1)

Figure 2. Curricular Framework



(Deemed University u/s of UGC Act,1956)

Grade 'A++' Accredited by NAAC

B.Sc. NURSING CURRICULUM

	B.Sc. Nursing Prog	gram Structure	
I Semester	III Semester	V Semester	VII Semester
 Communicative English Applied Anatomy Applied Physiology 	Applied Microbiology and Infection Control including Safety Pharmacology I	 *Child Health Nursing I Mental Health Nursing I 	Community Health Nursing II Nursing Research & Statistics
 4. Applied Sociology 5. Applied Psychology 6. *Nursing Foundations I 	3. Pathology I 4. *Adult Health (Medical Surgical) Nursing I with integrated pathophysiology	3. Community Health Nursing I (including Environmental Science& Epidemiology) 4. Educational Technology/Nursing Education 5. Introduction to Forensic Nursing and Indian Laws	3. Midwifery/Obstetrics and Gynecology (OBG) Nursing II
Mandatory Module *First Aid as part of Nursing Foundation I Course	Mandatory Module *BCLS as part of Adult Health Nursing I	*Essential Newborn Care (ENBC), Facility Based Newborn Care (FBNBC), IMNCI and PLS as part of Child Health Nursing	Mandatory Modules *Safe delivery app under OBG Nursing I/II (VI/VII Semester)
II Semester	IV Semester	VI Semester	VIII Semester
 Applied Biochemistry Applied Nutrition and Dietetics *Nursing Foundations II Health/Nursing Informatics & Technology 	 *Pharmacology II Pathology II & Genetics Adult Health Nursing II with integrated pathophysiology including Geriatric Nursing Professionalism, Professional Values & Ethics including Bioethics 	1. Child Health Nursing II 2. Mental Health Nursing II 3. Nursing Management & Leadership 4. *Midwifery/Obstetrics and Gynecology (OBG)Nursing I	Internship (Intensive Practicum/ Residency Posting)
*Health Assessment as part of Nursing Foundation II Course	*Fundamentals of Prescribing under Pharmacology II *Palliative care module under Adult Health Nursing II	Mandatory Module * SBA Module under OBG Nursing I/II (VI/VII Semester)	

Note: No institute/University will modify the curriculum. However they can add units/subject in the syllabus as deemed necessary.

#Modules both mandatory and elective shall be certified by the institution/external agency.



(Deemed University u/s of UGC Act,1956)
Grade 'A++' Accredited by NAAC
B.Sc. NURSING CURRICULUM

MANDATORY MODULES

The prepared modules/modules outlined by the Council such as Health Assessment & Fundamentals of Prescribing and available modules as National Guidelines (First Aid – NDMA, IMNCI, ENBC, FBNBC), Palliative Care, Safe Delivery App and SBA module will be provided in separate learning resource package.

For BCLS, PLS – Standard national/international modules can be used.

ELECTIVE MODULES

Number of electives to be completed: 3 (Every module = 1 credit = 20 hours)

III & IV Semesters: To complete any one elective by end of 4th semester across 1st to 4th semesters

- Human values
- Diabetes care
- Soft skills

V & VI Semesters: To complete any one of the following before end of 6th semester

- CBT
- Personality development
- Addiction psychiatry
- Adolescent health
- Sports health
- Accreditation and practice standards
- Developmental psychology
- Menopausal health
- Health Economics

VII & VIII Semesters: To complete any one of the following before end of 8th semester

- Scientific writing skills
- Lactation management
- Sexuality & Health
- Stress management
- Job readiness and employability in health care setting



(Deemed University u/s of UGC Act,1956)
Grade 'A++' Accredited by NAAC
B.Sc. NURSING CURRICULUM

CURRICULUM IMPLEMENTATION: OVERALL PLAN

DURATION OF THE PROGRAM	M: 8 SEMESTERS
First Semester to Seventh Semes	ters
Total Weeks per Semester	: 26 weeks per semester
Number of Weeks per Semester for instruction	: 20 weeks (40 hours per week × 20 weeks = 800 hours)
Number of Working Days	: Minimum of 100 working days (5 days per week × 20 weeks)
Vacation, Holidays, Examination	Total : 6 weeks'
and Preparatory Holidays:	Vacation: 3 weeks
	Holidays: 1 week
	Examination and Preparatory Holidays : 2 weeks
Eighth Semester	
Total Weeks	Total : 22 weeks
Vacation, Holidays, Examination	Vacation : 1 week
and Preparatory Holidays	Holidays : 1 week
	Examination and Preparatory Holidays : 2 weeks



(Deemed University u/s of UGC Act,1956) **Grade 'A++' Accredited by NAAC**

B.Sc. NURSING CURRICULUM

COURSES OF INSTRUCTION WITH CREDIT STRUCTURE FIRST SEMESTER

		The	ory	Lab /Skil	l Lab	Clinic	cal	Tot	tal
Course Code	Course/Subject Title	Credits	Hrs	Credits	Hrs	Credits	Hrs	Credits	Hrs
ENGL 101	Communicative English	2	40	-	-	-	-	2	40
ANAT 105	Applied Anatomy	3	60	-	-	-	-	3	60
PHYS 110	Applied Physiology	3	60	-	-	-	-	3	60
SOCI 115	Applied Sociology	3	60	-	-	-	-	3	60
PSYC 120	Applied Psychology	3	60	-	-	-	-	3	60
N-NF (I) 125	Nursing Foundation I including First Aid module	6	120	2	80	2	160	10	360
SSCC (I) 130 Self-study/Co-curricular		-	-	-	-	-	-	-	40+40
TOTAL		20	400	2	80	2	160	24	640+80 = 720

SECOND SEMESTER

		The	Theory		Lab /Skill Lab		Clinical		tal
Course Code	Course/Subject Title	Credits	Hrs	Credits	Hrs	Credits	Hrs	Credits	Hrs
BIOC 135	Applied Biochemistry	2	40	-	-	-	-	-	40
NUTR 140	Applied Nutrition andDietetics	3	60	-	-	-	-	-	60
N-NF (II) 125	Nursing Foundation II including Health Assessmentmodule	6	120	3	120	4	320	-	560
HNIT 145	Health/Nursing Informatics& Technology	2	40	1	40	-	-	-	80
SSCC(II) 130	Self-study/Co-curricular	-	-	-	-	-	-	-	40+20
	TOTAL	13	260	4	160	4	320	13+4+ 4=21	740+60 = 800



(Deemed University u/s of UGC Act,1956) **Grade 'A++' Accredited by NAAC**

B.Sc. NURSING CURRICULUM

THIRD SEMESTER

Course Code	Convege/Subject Title	The	ory	Lab /Sk	ill Lab	Clini	cal	To	tal
Course Code	Course/Subject Title	Credits	Hrs	Credits	Hrs	Credits	Hrs	Credits	Hrs
MICR 201	MICR 201 Applied Microbiology and Infection Control including Safety		40	1	40	-	-	-	80
PHAR (I) 205	Pharmacology I	1	20	-	1	-	-	-	20
PATH (I) 210	210 Pathology I		20	-	-	-	-	-	20
N-AHN (I) Adult Health Nursing I wi integrated pathophysiology including BCLS module		7	140	1	40	6	480	-	660
SSCC (I) 220 Self-study/Co-curricular		-	-	-	-	-	-	-	20
TOTAL		11	220	2	80	6	480	11+2+ 6=19	780+20 =800

FOURTH SEMESTER

Course Code	Course/Subject Title	The	ory	Lab /Sk	ill Lab	Clini	cal	To	tal
Course Code	Course/Subject Title	Credits	Hrs	Credits	Hrs	Credits	Hrs	Credits	Hrs
PHAR (II) 205	Pharmacology II including Fundamentals of prescribing module	3	60	-	ı	-	-	-	60
PATH (II) 210 Pathology II and Geneti		1	20	-	-	-	-	-	20
N-AHN (II) 225	Adult Health Nursing II with integrated pathophysiology including Geriatric Nursing + Palliative care module	7	140	1	40	6	480		660
PROF 230	Professionalism, Professional Values and Ethics including bioethics	1	20	-	1	1	-	1	20
SSCC(II) 220	Self-study/Co-curricular	-	-	-	-	-	-	-	40
	Total	12	240	1	40	6	480	12+1+ 6=19	760+40 =800



(Deemed University u/s of UGC Act,1956) **Grade 'A++' Accredited by NAAC**

B.Sc. NURSING CURRICULUM

FIFTH SEMESTER

Course Code	Connect Subject Title	The	ory	Lab /Sk	ill Lab	Clini	cal	Te	otal
Course Code	Course/Subject Title	Credits	Hrs	Credits	Hrs	Credits	Hrs	Credits	Hrs
N-CHN(I) 301	Child Health Nursing I including Essential Newborn Care (ENBC),FBNC, IMNCI and PLS, modules	3	60	1	40	2	160	-	260
N-MHN(I) 305	Mental Health Nursing I	3	60	-	-	1	80	-	140
N-COMH(I) 310	Community Health Nursing I including Environmental Science & Epidemiology	5	100	-	-	2	160	-	260
EDUC 315	Educational Technology/Nursing Education	2	40	1	40	-	-	-	80
N-FORN 320	Introduction to Forensic Nursing and Indian laws	1	20	-	-	-	-	-	20
SSCC(I) 325	Self-study/Co-curricular	-	-	-	-	-	-	-	20+20
TOTAL		14	280	2	80	5	400	14+2+ 5=21	760+40 =800

SIXTH SEMESTER

		The	Theory		Lab /Skill Lab		cal	Total	
Course Code	Course/Subject Title	Credits	Hrs	Credits	Hrs	Credits	Hrs	Credits	Hrs
N-CHN(II) 301	Child Health Nursing II	2	40	-	-	1	80	-	120
N-MHN(II) 305	Mental Health Nursing II	2	40	-	-	2	160	-	200
NMLE 330	Nursing Management &Leadership	3	60	-	-	1	80	-	140
N-MIDW(I) / OBGN 335	N-MIDW(I) / Midwifery/Obstetrics and		60	1	40	3	240	-	340
SSCC(II) 325	Self-study/Co-curricular	-	-	-	-	-	-	-	-
	TOTAL	10	200	1	40	7	560	10+1+ 7=18	800



(Deemed University u/s of UGC Act,1956) **Grade 'A++' Accredited by NAAC**

B.Sc. NURSING CURRICULUM

SEVENTH SEMESTER

C C-1-	Course/Subject Title	Theory		Lab /Skill Lab		Clinical		Total	
Course Code		Credits	Hrs	Credits	Hrs	Credits	Hrs	Credits	Hrs
N-COMH(II) 401	Community Health Nursing II	5	100	-	-	2	160	-	260
NRST 405	Nursing Research & Statistics	2	40	2	80	-	-	-	120
N-MIDW(II)/ OBGN 410	Midwifery/Obstetrics and Gynaecology (OBG) Nursing II including Safe delivery app module	3	60	1	40	4	320	-	420
	Self-study/Co-curricular	-	-	-	-	-	ı	-	-
TOTAL		10	200	3	120	6	480	10+3+ 6=19	800

EIGTH SEMESTER

(INTERNSHIP)

Course Code	Course/Subject Title	Theory		Lab /Skill Lab		Clinical		Total	
course coue		Credits	Hrs	Credits	Hrs	Credits	Hrs	Credits	Hrs
INTE 415	Community Health Nursing - 4 weeks	-	-	-	-	-	-	-	-
INTE 420	Adult Health Nursing – 6 weeks	-	-	-	-	-	-	-	-
INTE 425	Child Health Nursing – 4 weeks	-	-	-	-	-	-	-	-
INTE 430	Mental Health Nursing - 4 weeks	-	-	-	-	-	-	-	-
INTE 435	INTE 435 Midwifery – 4 weeks		-	-	=	-	=	-	-
	Total 22 weeks	12 (1 Credit = 4 hours per week per semester) 1056 (4hrsx 22 weeks=88 hours x12 credits =1056 hours) (48 hours per week x22 weeks)							

Distribution of credits and hours by courses, internship and electives

Learning Environment	Learning Credit (C)
1 Hour of Learning from Lecture session per week (L)	1
1 Hour of Learning from Lab/Skill session per week (SL)	2
1 Hour of Learning from Practice session per week (C)	4
1 Hour of Learning from Course Elective session per week (E)	1

Total Semesters = 8



(Deemed University u/s of UGC Act,1956) **Grade 'A++' Accredited by NAAC**

B.Sc. NURSING CURRICULUM

Seven semesters: One semester = $20 \text{ weeks} \times 40 \text{ hours per week} = 800 \text{ hours}$

(**Eighth semester – Internship:** One semester = $22 \text{ weeks} \times 48 \text{ hours per week} = 1056 \text{ hours}$)

Total number of course credits including internship and electives – 156 (141+12+3)

S.No.	Credits	Theory (Cr/Hrs)	Lab (Cr/Hrs)	Clinical (Cr/Hrs)	Total credits	Hours
1	Course	90 credit per	15/600	36/2880	141	5280
	credits	1800 hours				
2	Internship				12	1056
3	Electives				3	60
		TOTAL			156	6396
4	Self-study	Saturdays (one semester	r = 5 hours per	r week ×20 weeks	12	240
	And Co-	× 7 semes	ters = 700 ho	urs)	35	700
	curricular					
	1	47	940			

Distribution of credits, hours and percentage for theory and practicum (Skill Lab & Clinical) across eight semesters

S.No.	Theory & Practicum (Skill Lab & Clinical)	Credits	Hours	Percentage
1	Theory	90	1800	28
2	Lab/Skill Lab	15	600	10
3	Clinical	36	3936	62
	Total	141	6336 hours	100

Practicum (7 semesters) excluding internship

Lab/skill lab/simulation lab – 600 (17%)

Clinical – 2880 (83%)

Total - 3480

Lab/skill lab/simulation lab = 17% of the total practicum planned

Note: Besides the stipulated lab and clinical hours, a maximum of 13% (400-450 hours) from the clinical hours can be used in simulation lab/skill lab for skill lab/simulation learning and not to exceed 30% of total hours.



(Deemed University u/s of UGC Act,1956) **Grade 'A++' Accredited by NAAC**

B.Sc. NURSING CURRICULUM

SCHEME OF EXAMINATION

The distribution of marks in internal assessment, End Semester College Exam, and End Semester University Exam for each course is shown below.

			FIRST SEM	ESTER				
		Inter	nal Assessme	ent	End	End	Duration	Total
S.No	Course	Continuous	Sessional	Total	Semester	Semester		Mark
5.110	Course	Assessment	Exam	Internal	Collegiate	University	y	
				Marks	Exam	Exam		
Theor	y			•				
1	Communicative English	10	15	25	25	-	2	50
2	Applied Anatomy &	10	15	25		75	3	100
	Applied Physiology					75	3	
3	Applied Sociology &	10	15	25	_	75	3	100
	Applied Psychology				_	75	3	
4	Nursing Foundations I	10	15	*25		-	-	-
	<u> </u>		Practi	cal				
5	Nursing Foundations I	10	15	*25	-	-	-	

^{*}Will be added to the internal marks of Nursing Foundations II Theory and Practical respectively in the next semester (Total weightage remains the same)

				I SEME	ESTER					
	COURS	SES	G 14	Internal Assessment		End Semester College/University Exam		Final	Letter	Grade
S. No.	Course Code	Title of the Course	Credits	Marks obtained	Pass Marks out of	Marks obtained	Pass Marks out of	Marks (%)	Grade	Point
1	ENGL 101	*Communicative English	2		10/25 (40%)		10/25 (40%)			
2	ANAT 105 & PHYS 110	Applied Anatomy & Applied Physiology	6 (3+3)		12.5/25		37.5/75			
3	SOCI 115 & PSYC 120	Applied Sociology & Applied Psychology	6 (3+3)		12.5/25		37.5/75			

^{*}ENGL 101-College Exam, Marks are not added for calculating SGPA, Pass marks-40%



(Deemed University u/s of UGC Act,1956) **Grade 'A++' Accredited by NAAC**

B.Sc. NURSING CURRICULUM

		Int	ernal Assessi	nent	End	End	Duration	Total
S.No	Course	Continuous Assessment	Sessional Exam	Total Internal Marks	Semester Collegiate Exam	Semester University Exam	Duration	Marks
Theor	y y							
1	Applied Biochemistry and Applied Nutrition & Dietetics	10	15	25		75	3	100
2	Nursing Foundations(I & II)	10	15	25 (I & II =25+25 = 50/2= 25)	-	75	3	100
3	Health/Nursing Informatics & Technology	10	15	25	25	-	2	50
Practi	cal							
4	Nursing Foundation (I & II)	10	15	25 (I & II = 25+25 = 50)	-	*50	-	100

				II SEI	MESTER					
	COURSES		Credits		Assessment		emester versity Exam	Final	Letter	Grade
S. No.		Title of the Course		Marks obtained	Pass Marks out of	Marks obtained	Pass Marks out of	Marks (%)	Grade	Point
1		Applied Biochemistry and Applied Nutrition & Dietetics	5 (2+3)		12.5/25		37.5/75			
2	N-NF(I&II) 125		T-12 (6+6)		12.5/25		37.5/75			
			P-11 (4+7)		25/50		25/50			
3	*HNIT 145	Health/Nursing Informatics & Technology	3		12.5/25		12.5/25			



(Deemed University u/s of UGC Act,1956) **Grade 'A++' Accredited by NAAC**

B.Sc. NURSING CURRICULUM

			THIRD S	SEMESTER	₹			
S.No	Course	Inter Continuous Assessment	Sessional Exam	Total Internal Marks	End Semester Collegiate Exam	End Semester University Exam	Duration	Total Marks
Theor	ry							
1	Applied Microbiology and Infection Control including Safety	10	15	25		75	3	100
2	Pharmacology I and Pathology I	10	15	*25		-	-	-
3	Adult Health Nursing I with integrated pathophysiology including BCLS module	10	15	25	-	75	3	100
Practio	cal	•	•	•				
4	Adult Health Nursing I	20	30	50	-	50	-	100

^{*}Will be added to the internal marks of Pharmacology II and Pathology II & Genetics in the next semester(Total weightage remains the same).

				III SI	EMESTER					
	COURSES		C 1:4-		Assessment	End Semester College/University Exam		Final	Letter	Grade
S. No.		Title of the Course	Credits	Marks obtained	Pass Marks out of	Marks obtained	Pass Marks out of	Marks (%)	Grade	Point
1	MICR 201	Applied Microbiology and Infection Control including Safety	3		12.5/25		37.5/75			
2	N-AHN (I) 215	Adult Health Nursing I with	T-7		12.5/25		37.5/75			
		Integrated Pathophysiology including BCLS module	P-7		25/50		25/50			

T-Theory, P-Practical



(Deemed University u/s of UGC Act,1956) Grade 'A++' Accredited by NAAC

B.Sc. NURSING CURRICULUM

			IV SE	MESTER				
S.No	Course	Inte Continuous Assessment			End Semester Collegiate Exam	End Semester University Exam	Duration	Total Marks
Theor	r y							
1	Pharmacology II & Pathology III & II	10	15	25 (I & II = 25+25 = 50/2= 25)	-	75	3	100
2	Adult Health Nursing II with integrated pathophysiology including Geriatric Nursing	10	15	25		75	3	100
3	Professionalism, Professional values & Ethics including bioethics	10	15	25	25	-	2	50
Practio	cal						•	•
4	Adult Health Nursing II	20	30	50	-	50	-	100

				IV S	SEMESTER					
CO	URSES		Credits	Internal A	Assessment	End Semes College/Un	ter iversity Exam			Grade Point
S. No.		Title of the Course		Marks obtained	Pass Marks out of	Marks obtained	Pass Marks out of	(%)	02440	1 omt
1	205	Pharmacology (I&II) & Pathology (I&II) (including Genetics)	6 (4+2)		12.5/25		37.5/75			
2	N-AHN (II) 225	Adult Health Nursing II with	T-7		12.5/25		37.5/75			
		Integrated Pathophysiology including Geriatric Nursing & Palliative Care	P-7		25/50		25/50			
3	*PROF 230	Professionalism, Professional Values and Ethics including Bioethics	1		12.5/25		12.5/25			
4	*Elective 1	Ex. Human Values	1				40/100			



(Deemed University u/s of UGC Act,1956) Grade 'A++' Accredited by NAAC

B.Sc. NURSING CURRICULUM

			V SEME	STER				
		Inter	nal Assessm	ent	End	End	Duration	Total
S.No	Course	Continuous	Sessional	Total	Semester	Semester		Marks
202 (0	004150	Assessment	Exam	Internal	Collegiate	University		
				Marks	Exam	Exam		
Theory	7							
1	Child Health Nursing I	10	15	*25		-	-	-
2	Mental Health Nursing I	10	15	*25		-	-	-
3	Community Health Nursing I including Environmental Science & Epidemiology	10	15	25	-	75	3	100
4	Educational Technology/ Nursing education	10	15	25		75	3	100
5	Introduction to Forensic Nursing and Indian Laws	10	15	25	25	-	2	50
Practio	cal				•		•	•
6	Child Health Nursing I	10	15	*25		-	-	-
7	Mental Health Nursing I	10	15	*25	_	-	-	-
8	Community Health Nursing I	20	30	50		50	-	100

^{*}Will be added to the internal marks of Child Health Nursing II and Mental Health Nursing II in both theory and practical respectively in the next semester (Total weightage remains same).

				V SI	EMESTER					
	CO	URSES	C 114-	Internal Assessment		End Semester College/University Exam		Final	Letter	Grade
S. No.		Title of the Course	Credits	Marks obtained	Pass Marks out of	Marks obtained	Pass Marks out of	Marks (%)	Grade	Point
1	N-COMH (I) 310	Community Health Nursing I including	T-5		12.5/25		37.5/75			
		Environmental Science & Epidemiology	P- 2		25/50		25/50			
2	EDUC 315	Educational Technology/Nursing Education	3		12.5/25		37.5/75			
3	*N-FORN 320	Introduction to Forensic Nursing	1		12.5/25		12.5/25			

T-Theory, P-Practical *N-FORN 320-College Exam



(Deemed University u/s of UGC Act,1956) **Grade 'A++' Accredited by NAAC**

B.Sc. NURSING CURRICULUM

			VI SEM	ESTER				
		Inte Continuous	ernal Assessr Sessional	nent Total	End Semester	End Semester	Duration	Total
S.No	Course	Assessment	Exam	Internal Marks	Collegiate Exam	University Exam		Marks
Theory	y		•		•			
1	Child Health Nursing (I & II)	10	15	*25 (I & II = 25+25 = 50/2=25)		75	3	100
2	Mental Health Nursing (I & II)	10	15	25 (I & II = 25+25 = 50/2=25)	-	75	3	100
3	Nursing Management & Leadership	10	15	25		75	3	100
4	Midwifery/Obstetrics & Gynecology I	10	15	*25		-	-	-
Praction	cal		l .	1				
5	Child Health Nursing (I & II)	10	15	25 (I & II = 25+25 = 50)		50	-	100
6	Mental Health Nursing (I & II)	10	15	25 (I & II = 25+25 = 50)	-	50	-	100
7	Midwifery/Obstetrics & Gynecology I	10	15	*25		-	-	-

				VI SEM	ESTER									
	COURSES		COURSES		COURSES		C P	Internal	Assessment		Semester iversity Exam	Final	Letter	Grade
S. No.	Course Code	Title of the Course	Credits	Marks obtained	Pass Marks out of	Marks obtained	Pass Marks out of	Marks (%)	Grade	Point				
1		Child Health Nursing (I & II)	T-5 (3+2)		12.5/25		37.5/75							
	(I&II) 301		P-4 (3+1)		25/50		25/50							
2	- , ,	Mental Health	T-5 (3+2)		12.5/25		37.5/75							
	(I&II) 305	Nursing (I & II)	P-3 (1+2)		25/50		25/50							
3	NMLE 330	Nursing Management & Leadership	4 (T-3, P-1)		12.5/25		37.5/75							
4	*Elective-2	Ex. Menopausal Health	1				40/100							

T-Theory, P-Practical

Elective-2-College Exam, Marks are not added for calculating SGPA, Pass marks-40%



(Deemed University u/s of UGC Act,1956) **Grade 'A++' Accredited by NAAC**

B.Sc. NURSING CURRICULUM

			VII SE	MESTER				
		Inte	rnal Assessm	ent	End	End	Duration	Total
S.No	Course	Continuous Assessment	Sessional Exam	Total Internal Marks	Semester Collegiate Exam	Semester University Exam		Marks
Theory	y							
1	Community Health Nursing II	10	15	25		75	3	100
2	Nursing Research & Statistics	10	15	25		75	3	100
3	Midwifery/Obstetrics and Gynecology(OBG) Nursing (I & II)	10	15	25 (I & II = 25+25 = 50/2)	-	75	3	100
		•	Prac	tical				
3	Community Health Nursing II	20	30	50		50	-	100
4	Midwifery/Obstetrics and Gynecology(OBG) Nursing (I & II)	10	15	25 (I &II = 25+25 = 50)	1	50	-	100

	VII SEMESTER											
C	COURSES		COURSES		Credits	Internal A	Assessment	End Semes University	ter College/ Exam		Letter Grade	Grade Point
S. No.	Course Code	Title of the Course		Marks obtained			Pass Marks out of		Grade	Tonk		
1		Community Health	T-5		12.5/25		37.5/75					
	401	Nursing II	P-2		25/50		25/50					
2	NRST 405	Nursing Research & Statistics	4 (T-2, P-2)		12.5/25		37.5/75					
3		-	T-6 (3+3)		12.5/25		37.5/75					
		and Gynaecology (OBG) Nursing I&II	P-9 (4+5)		25/50		25/50					

T-Theory, P-Practical



(Deemed University u/s of UGC Act,1956) **Grade 'A++' Accredited by NAAC**

B.Sc. NURSING CURRICULUM

		VIII SI	EMESTE	ER (INTER	NSHIP)			
		Internal Assessment			End	End	Duration	Total
S.No	Course	Continuous	OSCE	Total	Semester	Semester		Marks
9.110	Course	Assessment		Internal	Collegiate	Competency		
				Marks	Exam	assessment		
Practio	cal		I	I			l .	I
1	Adult Health Nursing	10	10					
	Child Health Nursing I	10	10					
	Mental Health Nursing I	10	10					
	Community Health Nursing	10	10	100	-	100	-	200
	Midwifery/Obstetrics and Gynecology(OBG) Nursing	10	10					

	VIII SEMESTER									
	COURSES		Internal Assessment			End Semester College/University Exam		Final Letter	Grade	
S. No.		Title of the Course	Credits	Marks obtained	Pass Marks out of	Marks obtained	Pass Marks out of	Marks (%)	Grade	Point
1	INTE 415, 420, 425, 430 & 435	Competency Assessment Community Health Nursing Adult Health Nursing Child Health Nursing Mental Health Nursing Midwifery/OBG Nursing	P-12		50/100		50/100			
2	*Elective-3	Ex. Scientific Writing Skills	1				40/100			

P-Practical

^{*}Elective 3-College Exam, Marks are not added for calculating SGPA



(Deemed University u/s of UGC Act,1956) **Grade 'A++' Accredited by NAAC**

B.Sc. NURSING CURRICULUM

EXAMINATION REGULATIONS

Note:

- 1. Applied Anatomy and Applied Physiology: Question paper will consist of Section-A Applied Anatomy of 37 marks and Section-B Applied Physiology of 38 marks.
- 2. Applied Sociology and Applied Psychology: Question paper will consist of Section-A Applied Sociology of 37 marks and Section-B Applied Psychology of 38 marks.
- 3. Applied Microbiology and Infection Control including Safety: Question paper will consist of Section-A Applied Microbiology of 37 marks and Section-B Infection Control including Safety of 38 marks.
- 4. Applied Nutrition and Dietetics and Applied Biochemistry: Question paper will consist of Section-A Applied Nutrition and Dietetics of 50 marks and Section-B Biochemistry of 25 marks.
- 5. Pharmacology, Genetics and Pathology: Question paper will consist of Section-A of Pharmacology with 38 marks, Section-B of Pathology with 25 marks and Genetics with 12 marks.
- 6. Nursing Research and Statistics: Nursing Research should be of 55 marks and Statistics of 20 marks.
- 7. A candidate must have minimum of 80% attendance (irrespective of the kind of absence) in theory and practical in each course/subject for appearing for examination.
- 8. A candidate must have 100% attendance in each of the practical areas before award of degree.
- 9. Following exams shall be conducted as College exam and minimum pass is 50% (C Grade) and to be sent to the University for Inclusion in the marks sheet and shall be considered for calculating aggregate.
 - i. Communicative English
 - ii. Health/Nursing Informatics and Technology
 - iii. Professionalism, Professional Values and Ethics including Bioethics
 - iv. Introduction to Forensic Nursing & Indian Laws
- 10. Minimum pass marks shall be 40% (P grade/4 point) for English only and elective modules.
- 11. Minimum pass marks shall be 50% in each of the Theory and practical papers separately except in English.
- 12. The student has to pass in all **mandatory modules** placed within courses and the pass markfor each module is 50% (C Grade). The allotted percentage of marks will be included in theinternal assessment of College/University Examination (Refer Appendix 2).
- 13. A candidate has to pass in theory and practical exam separately in each of the paper.
- 14. If a candidate fails in either theory or practical, he/she has to re-appear for both the papers



(Deemed University u/s of UGC Act,1956) **Grade 'A++' Accredited by NAAC**

B.Sc. NURSING CURRICULUM

(Theory and Practical).

- 15. If the student has failed in only one subject and has passed in all the other subjects of a particular semester and Grace marks of up to 5 marks to theory marks can be added for one course/subject only, provided that by such an addition the student passes the semester examination.
- 16. The candidate shall appear for exams in each semester:
 - i. The candidate shall have cleared all the previous examinations before appearing for fifth semester examination. However, the candidates shall be permitted to attend the consecutive semesters.
 - ii. The candidate shall have cleared all the previous examinations before appearing for seventh semester examination. However, the candidates shall be permitted to attend the consecutive semesters.
 - iii. The candidate shall have cleared all the previous examination before appearing for final year examination.
 - iv. The maximum period to complete the course successfully should not exceed 8 years.
- 17. The candidate has to pass separately in internal and external examination (shall be reflected in the marks sheet). No institution shall submit average internal marks of the students not more than 75% (i.e. if 40 students are admitted in a course the average score of the 40 students shall not exceed 75% of total internal marks).
- 18. At least 50% of the Non-nursing subjects like Applied Anatomy & Physiology, Applied Biochemistry, Applied Psychology & Sociology, Applied Microbiology, Pharmacology, Genetics, Nutrition & Dietetics, Communicative English and Health/Nursing Informatics & Technology should be taught by the Nursing teachers. Teachers who are involved in teaching non-nursing subjects can be the examiners for the program.
- 19. Maximum number of candidates for practical examination should not exceed 20 per day. Particular year and of same institution batch shall be examined by the same set of examiners.
- 20. All practical examinations must be held in the respective clinical areas.
- 21. One internal and one external examiner should jointly conduct practical examination for each student.
- 22. An examiner for theory and practical/OSCE examination should be an Assistant Professor or above in a College of Nursing with M.Sc. (Nursing) in concerned subject and minimum 3 years of teaching experience. To be an examiner for Nursing Foundations course, the faculty having M.Sc. (Nursing) with any specialty shall be considered.



(Deemed University u/s of UGC Act,1956) **Grade 'A++' Accredited by NAAC**

B.Sc. NURSING CURRICULUM

INTERNAL ASSESSMENT GUIDELINES - THEORY

Continuous Assessment: 10 marks

Continuous Assessment for Theory	Marks				
Written Assignments (2)	10 marks				
Seminar/Microteaching/Individual Presentation (2)	12 marks				
Group project/ Work /Report (!)	6 marks				
Attendance	2 marks				
95-100% : 2 marks, 90-94 : 1.5 marks, 85-89 : 1 mark, 80-84 : 0.5 mark, <80 : 0 mark					
Total Marks	30 marks				
Continuous Assessment	30/3= 10 marks				
If there is mandatory module in that semester, marks obtained by student out of 10 can be added to 30 totaling 40 marks					
Total = 40/4 = 10 marks					

Sessional Examinations: 15 marks

	Exam Pattern for Sessional Exams							
Question & Marks	MCQ (1 Mark)	Very short Notes (2 marks)	Short Answer (5 marks)	Essay (10 marks)	Total (30 marks)			
No of questions to attempt	4	3	2	1	10			
Optional questions	-	5	2	2				

Two sessional exams per course =30 marks \times 2 = 60/4 = 15



(Deemed University u/s of UGC Act,1956) **Grade 'A++' Accredited by NAAC**

B.Sc. NURSING CURRICULUM

INTERNAL ASSESSMENT GUIDELINES- PRACTICAL

Continuous Assessment: 10 marks

Continuous Assessment for Practical	Marks
Clinical Assignments	10 marks
(Clinical presentation -3 , drug presentation & report -2 , case study report -5)	
Continuous Evaluation of Clinical Performance	10 marks
End Of Posting OSCE	5 marks
Completion of procedures and clinical requirements	3 marks
Attendance	2 marks
95-100% : 2 marks,	
90-94 : 1.5 marks,	
85-89 : 1 mark,	
80-84 : 0.5 mark,	
<80 : 0 mark	
Total Marks	30 marks
Continuous Assessment	30/3= 10 marks

Sessional Examinations: 15 marks

Sessional Examinations for Practical							
OSCE Objective Structured Clinical Examination DOP Total {DOP - Directly observed practical in the clinical setting}							
10 marks	20 marks	30 marks					

Sessional exams per course = 30/2 = 15

Note: For Adult Health Nursing I, Adult Health Nursing II, Community Health Nursing I & Community Health Nursing II, the marks can be calculated as per weightage. Double the weightage as 20 marks for continuous assessment and 30 for sessional exams.

Competency Assessment: (VIII Semester)

Internal assessment for Internship (VIII Semester)					
OSCE Objective Structured Clinical Examination	Clinical Performance Evaluation	Total			
5 specialty x 10 marks	5 specialty x 10 marks	100 marks			
50 marks	50 marks				



(Deemed University u/s of UGC Act,1956) **Grade 'A++' Accredited by NAAC**

B.Sc. NURSING CURRICULUM

UNIVERSITY EXAMINATION QUESTION PAPER PATTERN

S. N o	Subjects	Section	MCQ (1 mark)	Very short Answer Questions (2marks)	Short answer Questions (5 marks)	Essay Questions (10 marks)	Total Marks
1.	Applied Anatomy and Applied P	hysiology					
	Applied Anatomy	A	6	3	3	1	37
	Applied Physiology	В	7	3	3	1	38
2.	Applied Sociology and Applied	Psycholog	У				
	Applied Sociology	A	6	3	3	1	37
	Applied Psychology	В	7	3	3	1	38
3.	Applied Microbiology & Infection	on Control	Including Sa	fety			I
	Applied Microbiology	A	6	3	3	1	37
	Infection Control Including Safety	В	7	3	3	1	38
4.	Applied Biochemistry & Applied	d Nutrition	n & Dietetics				
	Applied Biochemistry	A	4	3	3		25
	Applied Nutrition & Dietetics	В	8	6	4	1	50
5.	Pharmacology, Pathology and C	Genetics:					
	Pharmacology	A	7	3	3	1	38
	Pathology	В	4	3	3		25
	Genetics	С	3	2	1		12
6.	Research & statistics						
	Research	A	9	3	2	2	55
	Statistics	В	4	3	2		
7.	All other University Exams		12	4	5	2	75
8.	Collegiate Exams		8	6	4	1	50

I. UNIVERSITY PRACTICAL EXAMINATION – 50 marks

OSCE – 15 marks + DOP – 35 marks

II. COMPETENCY ASSESSMENT – University Exam (VIII Semester)

Integrated OSCE including all 5 specialties (Stations based on every specialty) = 5 specialty 5 \times 20 = 100 marks

Total of 5 Examiners: external -2 and internal -3 (One from each specialty) Internal examiners may be chosen from college faculty with required qualification or from hospital with required qualification.



(Deemed University u/s of UGC Act,1956) **Grade 'A++' Accredited by NAAC**

B.Sc. NURSING CURRICULUM

ASSESSMENT GUIDELINES

a. Grading of Performance

Based on the performance, each student shall be awarded a final grade at the end of thesemester for each course.

Absolute grading is used by converting the marks to grade, based on predetermined class intervals.

UGC 10-point grading system is used with pass grade modified.

Letter grade	Grade point	Percentageof marks
O (Outstanding)	10	85% and Above
A+ (Excellent)	9	80% - 84.99%
A (Very Good)	8	75%-79.99%
B+ (Good)	7	65%-74.99%
B (Above Average)	6	60%-64.99%
C (Average)	5	50%-59.99%
P (Pass)	-	50% and Above
F (Fail)	0	<50%
Ab (Absent)	0	0

^{*}Pass for Communicative English and Electives- 40% and above Grade point 4 (40-49.99%)

Computation of Semester Grade Point Average (SGPA) and Cumulative Grade Point Average (CGPA)

SPGA is the weighted average of the grade points obtained in all courses by the student during the semester (All courses excluding English and electives)

Ex. SGPA Computation

Course Number	Credit/s	Letter grade	Grade point	Credit point (Credit × grade)
1	3 (C1)	A	8 (G1)	3 × 8 = 24
2	4 (C2)	B+	7 (G2)	$4 \times 7 = 28$
3	3 (C3)	В	6 (G3)	$3\times 6=18$

$$SGPA = \frac{C1G1 + C2G2 + C3G3}{C1 + C2 + C3} = \frac{70}{10} = 7 \text{ (rounded off to two decimal points)}$$



(Deemed University u/s of UGC Act,1956) **Grade 'A++' Accredited by NAAC**

B.Sc. NURSING CURRICULUM

Computation of CGPA

CGPA is calculated with SGPA of all semesters to two decimal points and is indicated in final grade in mark card/transcript showing grades of all 8 semesters and their courses/subjects.

CGPA reflects the failed statuses in case of fail till the course/s are passed.

Semester I	Semester 2	Semester 3	Semester 4
Credit Cr			
Cr: 20	Cr: 22	Cr: 25	Cr: 26
SGPA: 6.5	SGPA: 7.0	SGPA: 5.5	SGPA: 6.0
$Cr \times SGPA = 20 \times 6.5$			

$$CGPA = \frac{20 \times 6.5 + 22 \times 7 + 25 \times 5.5 + 26 \times 6}{93}$$

$$=\frac{577.5}{93}=6.2$$

Transcript Format

Based on the above recommendation on letter grades, grade points, SPGA and CGPA, the transcript shall be issued for each semester with a consolidated transcript indicating the performance in all semesters.

Declaration of Pass

First Class with Distinction – CGPA of 7.5 and above

First Class – CGPA of 6.00-7.49

Second Class - CGPA of 5.00-5.99



(Deemed University u/s of UGC Act,1956) **Grade 'A++' Accredited by NAAC**

B.Sc. NURSING CURRICULUM

FIRST SEMESTER



(Deemed University u/s of UGC Act,1956) **Grade 'A++' Accredited by NAAC**

B.Sc. NURSING CURRICULUM

Credit Distribution in First Semester of B.Sc Nursing Programme

Course Code	Course/Subject Title	Lecture (L)	Lab /Skill Lab (SL)	Practical (P)	Total Credit (C)
ENGL 101	Communicative English	2	-	-	2
ANAT 105	Applied Anatomy	3	-	-	3
PHYS 110	Applied Physiology	3	-	-	3
SOCI 115	Applied Sociology	3	-	-	3
PSYC 120	Applied Psychology	3	-	-	3
N-NF (I) 125	Nursing Foundation I including First Aid module	6	2	2	10
SSCC (I) 130	Self-study/Co- curricular	-	-	-	
TOT	TAL	20	2	2	24

First Semester Hours Distribution Per Week

		Н	ours Per we	ek	Hours	Tatal
Course Code	Course/ SubjectTitle	Lecture (L)	Lab/Skill Lab(SL)	Practical (P)	Per Week	Total Hours 20 week
ENGL 101	Communicative English	2	-	-	2	40
ANAT 105	Applied Anatomy	3	-	-	3	60
PHYS 110	Applied Physiology	3	-	-	3	60
SOCI 115	Applied Sociology	3	-	-	3	60
PSYC 120	Applied Psychology	3	-	-	3	60
N-NF (I) 125	Nursing Foundation I including First Aid module	6	4	8	18	360
SSCC (I) 130	Self-study/Co- curricular		-	-	7	40
	Elective	1			1	40
TOT	ΓAL	20	4	8	40	720



(Deemed University u/s of UGC Act,1956) **Grade 'A++' Accredited by NAAC**

B.Sc. NURSING CURRICULUM

SYLLABUS COMMUNICATIVE

ENGLISH

PLACEMENT: I SEMESTER

Course	Course/Subject Title	Theory		Lab /Skill Lab		Clinical		Total	
Code	Course/Subject Title	Credits	Hrs	Credits	Hrs	Credits	Hrs	Credits	Hrs
	Communicative English	2	40	-	-	-	-	2	40

DESCRIPTION: The course is designed to enable students to enhance their ability to speak and write the language (and use English) required for effective communication in their professional work. Students will practice their skills in verbal and written English during clinical and classroom experience.

COMPETENCIES: On completion of the course, the students will be able to

- 1. Identify the significance of Communicative English for healthcare professionals.
- 2. Apply the concepts and principles of English Language use in professional development such as pronunciation, vocabulary, grammar, paraphrasing, voice modulation, Spelling, pause and silence.
- 3. Demonstrate attentive listening in different hypothetical situations.
- 4. Converse effectively, appropriately and timely within the given context and theindividual or team they are communicating with either face to face or by other means.
- 5. Read, interpret and comprehend content in text, flow sheet, framework, figures, tables, reports, anecdotes etc.
- 6. Analyze the situation and apply critical thinking strategies.
- 7. Enhance expressions through writing skills.
- 8. Apply LSRW (Listening, Speaking, Reading and Writing) Skill in combination tolearn, teach, educate and share information, ideas and results.



(Deemed University u/s of UGC Act,1956) **Grade 'A++' Accredited by NAAC**

B.Sc. NURSING CURRICULUM

COMMUNICATIVE ENGLISH: PROGRAMME OUTCOME AND COURSE OUTCOME MAPPING

Course Outcomes		P01	PO2	PO3	P04	PO5	90d	PO7	80d	60d	PO10
CO1	Describes the Concepts of communication				X						
CO2	Demonstrates skill in listening				X	X					
CO3	Demonstrates skill in presentation				X			X	X		
CO4	Demonstrates skill in reading and comprehending				X		X				
CO5	Demonstrates Skill in writing reports				X	X					

			Competency	Integration	
Cour	Course Outcomes		Level	Vertical	Horizontal
CO1	Describes the Concepts of communication	I, II,VII	Knows		Nursing Foundation I
CO2	Demonstrates skill in listening	III	Does		
CO3	Demonstrates skill in presentation	IV	Does	Nursing Education	
CO4	Demonstrates skill in reading and comprehending	V	Does		Nursing Foundation I
CO5	Demonstrates Skill in writing reports	VI	Does		Nursing Foundation I



(Deemed University u/s of UGC Act,1956) **Grade 'A++' Accredited by NAAC**

B.Sc. NURSING CURRICULUM

COURSE OUTLINE

T – Theory

Unit	Learning	Content	Teaching/ Learning	Assessment
	 Outcomes		Activities	Methods
I	Identify the significance of communicative English	 Communication What is communication? What are communication roles of listeners, speakers, readers and writers as healthcare professionals? 	 Definitions with examples, illustrations and explanations Identifying competencies/ communicative strategies in LSRW Reading excerpts on the above and interpreting them through tasks 	Checking for understanding through tasks
II	Describe concepts and principles of Language (English) use in professional development such as pronunciation, vocabulary, grammar, paraphrasing, voice modulation, spelling, pause and silence	Introduction to LSRGW • L – Listening: Different • types of listening • S – Speaking: Understanding Consonants, Vowels, Wordand Sentence Stress, Intonation • R – Reading: Medical vocabulary, • Gr – Grammar: Understanding tenses, linkers • W – Writing simple sentences and short paragraphs – emphasis on correct grammar	 Exercises on listening to news, announcements, telephone conversations and instructions from others Information on fundamentals of Speech – Consonant, Vowel, Stress and Intonation with tasks based on these through audio/video and texts Reading a medical dictionary/ glossary ofmedical terms with matching exercises Information on tenses and basic concepts of correct grammar through fill in the blanks, true/false questions 	• Through – check your understanding exercises



(Deemed University u/s of UGC Act,1956)

Grade 'A++' Accredited by NAAC

Unit	Learning Outcomes	Content	Teaching/ Learning Activities	Assessment Methods
Ш	Demonstrate attentive listening in different hypothetical situations	 Attentive Listening Focusing on listening in different situations announcements, descriptions, narratives, instructions, discussions, demonstrations Reproducing Verbatim Listening to academic talks/ lectures Listening to presentation 	Listening to announcements, news, documentaries with tasksbased on listening With multiple choice, Yes/No and fill in the blank activities	 Checking individually against correct answers Listening for specific information, overall meaning and instructions Listening to attitudes and opinions, to audio, video andidentify key points
IV	Converse effectively, appropriately and timely within the given context and the individual or team they are communicating with either face to face or other means	Speaking – Effective Conversation Conversation situations – informal, formal and neutral Factors influencing way of speaking – setting, topic, social relationship, attitude andlanguage Greetings, introductions, requesting, asking for andgiving permission, speaking personally and casual conversations Asking for information, giving instructions and directions Agreeing and disagreeing, giving opinions Describing people, places, events and things, narrating, reporting & reaching conclusions Evaluating and comparing	 Different types of speaking activities related to the content Guided with prompts and free discussions Presentation techniques Talking to peers andother adults. Talking to patients andPatient attenders Talking to other healthcare professionals Classroom conversation Scenario based learning tasks 	 Individual and group/peer assessment through live speaking tests Presentation of situation in emergency and routine Handoff Reporting in doctors/nurses' rounds Case presentation Face to face oral communication Speaking individually (Nurse to nurse/patient/ doctor) and to others in the group Telephonictalking



(Deemed University u/s of UGC Act,1956) **Grade 'A++' Accredited by NAAC**

Unit		Learning Outcomes	Content	Teaching/ Learning Activities	Assessment Methods
			 Complaints and suggestions Telephone conversations Delivering presentations 		
V	5 (T)	Read, interpret and comprehe nd content in text, flow sheet, framewor k, figures, tables, reports, anecdotes	 Reading Reading strategies, reading notes and messages Reading relevant articles and news items Vocabulary for everyday activities, abbreviations and medical vocabulary Understanding visuals, graphs, figures and notes on instructions Reading reports and interpreting them Using idioms and phrases, spotting errors, vocabulary for presentations Remedial Grammar 	 Detailed tasks and exercises on reading for information, inference and evaluation Vocabulary games and puzzles for medical lexis 	 Reading/ summarizing/ justifying answers orally Patient document Doctor 's prescription of care Journal/ newsreading and interpretation Notes/Reports
VI	5 (T)	Enhance expression s through writing skills	 Writing Skills Writing patient history Note taking Summarizing Anecdotal records Letter writing Diary/Journal writing Report writing Paper writing skills Abstract writing 	Writing tasks with focus on task fulfilment, coherence and cohesion, appropriate vocabularyand correct grammar Guided and free tasks Different kinds of letterwriting tasks	 Paper based assessment by the teacher/ trainer against set band descriptors Presentation of situation Documentation Report writing Paper writing skills Verbatim reproducing Letter writing Resume/CV



(Deemed University u/s of UGC Act,1956) **Grade 'A++' Accredited by NAAC**

B.Sc. NURSING CURRICULUM

VII	8 (T)	11 0	LSRW Skills	•	Valuating different	 Consolidated
		Skill in combination to learn, teach, educate and share information, ideas and results	 Critical thinking strategies for listening and reading Oral reports, presentations Writing instructions, letters and reports Error analysis regarding LSRW 	•	options/multiple answers and interpreting decisions through situational activities Demonstration — individually and in groups Group Discussion Presentation Role Play Writing reports	assessment orally and through written tasks/exercises

Bibliography:

- 1. Living English Grammar & Composition Tickoo M.L. & Subramanian A.E OrientalLongman, New Delhi.
- 2. English for practical purposes Valke, Thorat Patil & Merchant, Macmillan. Publication, New Delhi.
- 3. Enriching your competence in English, by Thorat, Valke, Orient Publication, Pune
- 4. English Grammar & Composition Wren & Martin, S. Chand Publications- 2005, Delhi.
- 5. Selva Rose, Carrier English for Nurses, 1st edition -1999, published by Orient LongmanPvt. Ltd. 1997, Chennai.

INTERNAL ASSESSMENT: ENGLISH

Item	Marks allotted	Weightage	Marks
Assignment	·		
Written Assignment(2 x 5 marks) • Reading Skills • Listening Skills	10 marks		
Presentation (2 x 6 marks) SpeakingSkills	12 marks	40%	10
Report (1x 6 marks) • Writing Skills	06 marks		
Attendance	02 marks		
Internal Examination		·	
First Sessional Exam	30 marks		15
Second Sessional Exam	30 marks	60%	
Total	90 marks	100%	25



(Deemed University u/s of UGC Act,1956) **Grade 'A++' Accredited by NAAC**

B.Sc. NURSING CURRICULUM

FINAL ASSESSMENT: ENGLISH

S.No	Assessment	Marks			
1.	Internal Assessment	25			
2.	2. End Semester College Exam				
	Grand Total				



(Deemed University u/s of UGC Act,1956) **Grade 'A++' Accredited by NAAC**

B.Sc. NURSING CURRICULUM

APPLIED ANATOMY

PLACEMENT: I SEMESTER

Course	Course/Subject Title	Theory		Lab /Skill Lab		Clinical		Total	
Code		Credits	Hrs	Credits	Hrs	Credits	Hrs	Credits	Hrs
ANAT 105	Applied Anatomy	3	60	-	-	-	-	3	60

DESCRIPTION: The course is designed to assists student to recall and further acquirethe knowledge of the normal structure of human body, identify alteration in anatomical structure with emphasis on clinical application to practice nursing.

COMPETENCIES: On completion of the course, the students will be able to

- 1. Describe anatomical terms.
- 2. Explain the general and microscopic structure of each system of the body.
- 3. Identify relative positions of the major body organs as well as their generalanatomic locations.
- 4. Explore the effect of alterations in structure.
- 5. Apply knowledge of anatomic structures to analyze clinical situations andtherapeutic applications.

APPLIED ANATOMY

PROGRAMME OUTCOME AND COURSE OUTCOME MAPPING

Course Outcomes			PO2	P03	P04	P05	90d	PO7	P08	P09	PO10
CO6	Describes anatomical terms and organization of human body	X	X								
CO7	Describes normal human body structure, its application and implications in nursing	X	X								

			Competency	Integr	ation
Course Outcomes		Units	Level	Vertical	Horizontal
CO6	Describes anatomical terms and organization of human body	I	Knows		
CO7	Describes normal human body structure, its application and implications in nursing	II-X	Knows How	1. Adult Health Nursing-I &II 2. OBG Nursing	Nursing Foundation I



(Deemed University u/s of UGC Act,1956)

Grade 'A++' Accredited by NAAC

B.Sc. NURSING CURRICULUM

COURSE OUTLINE T – Theory

		Learning Outcomes	Content	Teaching/ Learning Activities	Assessment Methods
I	8 (T)	Define the terms relativeto the anatomical position Describe the anatomical planes Define and describe the terms used to describe movements Organization of human body and structure of cell, tissues membranes and glands	Introduction to anatomical terms and organization of the human body Introduction to anatomical terms relative to position – anterior, ventral, posterior dorsal, superior, inferior, median, lateral, proximal, distal, superficial, deep, prone, supine, palmar and plantar Anatomical planes (axial/ transverse/ horizontal, sagittal/vertical plane andcoronal/frontal/oblique plane) Movements (flexion, extension, abduction, adduction, medial rotation, lateral rotation, inversion, eversion, supination, pronation, plantar flexion, dorsal flexion and circumduction Cell structure, Cell division Tissue – definition, types, characteristics, classification, location Membrane, glands – classification and structure Identify major surface and bony landmarks in each body region, Organization of human body Hyaline, fibro cartilage, elastic cartilage	• Lecture cum	• Quiz • MCQ • Short answer
		-	 Features of skeletal, smooth and cardiac muscle Application and implication in nursing 		
		contrast the features of skeletal, smooth and cardiac muscle			
II		Describe the structure of respiratory system	 The Respiratory system Structure of the organs of respiration 	Lecture cum DiscussionModelsVideo/Slides	Short answerObjective type



(Deemed University u/s of UGC Act,1956)

Grade 'A++' Accredited by NAAC

Unit	l l	Learning Outcomes	Content	Teaching/ Learning Activities	Assessment Methods
		Identify the muscles of respiration and examine their contribution to the mechanism	Muscles of respiration		
		of breathing	Application and implication in nursing		
III	6 (T)	Describe the structure of digestive system	 The Digestive system Structure of alimentary canal and accessory organs of digestion Application and implications in nursing 	 Lecture cum Discussion Video/Slides Anatomical Torso 	• Short answer Objective type
IV	6 (T)	Describe the structure of circulatory and lymphatic system.	The Circulatory and Lymphatic system • Structure of blood components, blood vessels - Arterial and Venous system • Position of heart relative to the associated structures • Chambers of heart, layers of heart • Heart valves, coronary arteries • Nerve and blood supply to heart • Lymphatic tissue • Veins used for IV injections Application and implication in nursing	Lecture Models Video/Slides	• Short answer MCQ
V	4 (T)	Identify the major endocrine glands and describe the structure of endocrine Glands	The Endocrine system • Structure of Hypothalamus, Pineal Gland, Pituitary gland, Thyroid, Parathyroid, Thymus, Pancreas and Adrenal glands	LectureModels/charts	Short answerObjective type
VI	4 (T)	Describe the structure of varioussensory organs	 The Sensory organs Structure of skin, eye, ear, nose and tongue Application and implications in nursing 	 Lecture Explain with Video/ models/charts 	Short answer MCQ



(Deemed University u/s of UGC Act,1956) **Grade 'A++' Accredited by NAAC**

Unit		Learning Outcomes	Content	Learning	Assessment Methods
VII	10 (T)	Describe anatomical position and structure of bonesand joints Identify major bones that make up the axial and appendicular skeleton Classify the joints Identify the application and implicationsin nursing	The Musculoskeletal system: The Skeletal system Anatomical positions Bones – types, structure, growth and ossification Axial and appendicular skeleton Joints – classification, major joints and structure Application and implications innursing	• Lecture	• Short answer Objective type
VIII	5 (T)	Describe the structure of muscle Apply the knowledge in performing nursing procedures /skills Describe the structure of renalsystem	 The Muscular system Types and structure of muscles Muscle groups – muscles of the head, neck, thorax, abdomen, pelvis, upper limb and lower limbs Principal muscles – deltoid, biceps, triceps, respiratory, abdominal, pelvicfloor, pelvic floor muscles, gluteal muscles and vastus lateralis Major muscles involved in nursing procedures The Renal system Structure of kidney, ureters, bladder, urethra 	• Lecture • Models/charts	• MCQ • Short answer
IX	5 (T)	Describe the structure of reproductive system	 Application and implication in nursing The Reproductive system Structure of male reproductive organs Structure of female reproductive organs Structure of breast 	LectureModels/charts	• MCQ • Short answer



(Deemed University u/s of UGC Act,1956) **Grade 'A++' Accredited by NAAC**

B.Sc. NURSING CURRICULUM

X	6 (T) Describe the	The Nervous system	• Lecture	• MCQ
	structure of nervous system including the distribution of the nerves, nerve plexuses	 Review Structure of neurons CNS, ANS and PNS (Central, autonomic and peripheral) Structure of brain, spinal cord, cranial nerves, spinal nerves, peripheral nerves, functional areas of cerebral cortex 	Explain with modelsVideo slides	• Short answer
	Describe the ventricular system	 Ventricular system – formation, circulation, and drainage Application and implication in nursing 		

Note: Few lab hours can be planned for visits, observation and handling (less than 1 credit lab hours are not specified separately)



(Deemed University u/s of UGC Act,1956) **Grade 'A++' Accredited by NAAC**

B.Sc. NURSING CURRICULUM

APPLIED PHYSIOLOGY

PLACEMENT: I SEMESTER

Course Code	C/C-1: -4 T'4	Theory		Lab /Skill Lab		Clinical		Total	
	Course/Subject Title	Credits	Hrs	Credits	Hrs	Credits	Hrs	Credits	Hrs
PHYS 110	HYS 110 Applied Physiology		60	-	-	-	-	3	60

DESCRIPTION: The course is designed to assists student to acquire comprehensive knowledge of the normal functions of the organ systems of the human body to facilitate understanding of physiological basis of health, identify alteration in functions & provide the student with the necessaryphysiological knowledge to practice nursing.

COMPETENCIES: On completion of the course, the students will be able to

- 1. Develop understanding of the normal functioning of various organ systems of thebody.
- 2. Identify the relative contribution of each organ system towards maintenance ofhomeostasis.
- 3. Describe the effect of alterations in functions.
- 4. Apply knowledge of physiological basis to analyze clinical situations and therapeutic applications.

APPLIED PHYSIOLOGY:

PROGRAMME OUTCOME AND COURSE OUTCOME MAPPING

Course Outcomes		P01	PO2	PO3	P04	PO5	90d	PO7	PO8	PO9	PO10
CO8	Describes the basic concepts of human physiology	X	X								
CO9	Describes the normal human physiology its application and implications in nursing	X	X								

			Competency	Integra	ation	
Cour	se Outcomes	Units	Level	Vertical	Horizontal	
CO8	Describes the basic concepts of human physiology	I	Knows			
CO9	Describes the normal human physiology its application and implications in nursing	II-XI	Knows How	1.Adult Health Nursing-I & II 2.OBG Nursing	Nursing Foundation - I	



(Deemed University u/s of UGC Act,1956) **Grade 'A++' Accredited by NAAC**

B.Sc. NURSING CURRICULUM

COURSE OUTLINE T – Theory

Unit		Learning Outcomes	COURSE OUTLINE T – Theory Content	Teaching/ Learning Activities	Assessment Methods
I		physiology of cell, tissues, membranes and glands	 General Physiology – Basic concepts Cell physiology including transportation across cell membrane Body fluid compartments, Distribution of total body fluid, intracellular and extracellular compartments, major electrolytes and maintenance of homeostasis Cell cycle Tissue – formation, repair Membranes and glands – functions Application and implication in nursing 	 Review discussion Lecture cum Discussionn Video demonstrations 	 Quiz MCQ Short answer
П		Describe the physiology and mechanism of respiration Identify the muscles of respiration and examine their contribution to the mechanism of breathing	 Respiratory system Functions of respiratory organs Physiology of respiration Pulmonary circulation – functional features Pulmonary ventilation, exchange of gases Carriage of oxygen and carbondioxide, Exchange of gases intissue Regulation of respiration Hypoxia, cyanosis, dyspnea, periodic breathing Respiratory changes during exercise Application and implication in nursing 	 Lecture Video slides 	EssayShort answerMCQ
III	8 (T)	Describe the functions of digestive system	 Digestive system Functions of the organs of digestive tract Saliva – composition, regulation of secretion and functions of saliva Composition and function of gastric juice, mechanism and regulation of gastric secretion Composition of pancreatic juice, function, regulation of pancreatic secretion Functions of liver, gall bladder and pancreas Composition of bile and function Secretion and function of small and 	 Lecture cum Discussion Video slides 	EssayShort answerMCQ



(Deemed University u/s of UGC Act,1956)

Grade 'A++' Accredited by NAAC

Unit		Learning Outcomes	Content	Teaching/ Learning	Assessment Methods
IV	6 (T)	Explain the functions of the heart, and physiology of circulation	 Large intestine Movements of alimentary tract Digestion in mouth, stomach, small intestine, large intestine, absorption of food Application and implications in nursing Circulatory and Lymphatic System Functions of heart, conduction system cardiac cycle, Stroke volume and cardiac output Blood pressure and Pulse Circulation – principles, factors influencing blood pressure, pulse Coronary circulation, Pulmonary and systemiccirculation Heart rate – regulation of heart rate Normal value and variations Cardiovascular homeostasis in exercise and posture Application and implication innursing 	Lecture Discussion Video/Slides	• Short answer MCQ
V	5 (T)	Describe the composition and functions of blood	 Blood Blood – Functions, Physical characteristics, Formation of blood cells Erythropoiesis – Functions of RBC, RBC lifecycle WBC – types, functions Platelets – Function and production of platelets Clotting mechanism of blood, clotting time, bleeding time, PTT Hemostasis – role of vasoconstriction, platelet plug formation in hemostasis, coagulation factors, intrinsic and extrinsic pathways of coagulation Blood groups and types Functions of reticuloendothelialsystem, immunity Application in nursing 	LectureDiscussionVideos	EssayShort answerMCQ



(Deemed University u/s of UGC Act,1956) **Grade 'A++' Accredited by NAAC**

Unit	Time (Hrs)		Content	Teaching/ Learning Activities	Assessment Methods
VI	5 (T)	Identify the major endocrine glands and describe their functions	 The Endocrine system Functions and hormones of Pineal Gland, Pituitary gland, Thyroid, Parathyroid, Thymus, Pancreas and Adrenal glands, Other hormones Alterations in disease Application and implication in nursing 	LectureExplain using charts	Short answerMCQ
VII	4 (T)	Describe the structure of various sensory organs	 The Sensory Organs Functions of skin Vision, hearing, taste and smell Errors of refraction, aging changes Application and implications in nursing 	Lecture Video	• Short answer MCQ
VIII	6 (T)		Musculoskeletal system Bones – Functions, movements of bones of axial and appendicular skeleton, Bone healing Joints and joint movements Alteration of joint disease Properties and Functions of skeletal muscles –mechanism of muscle contraction Structure and properties of cardiac muscles and smooth muscles Application and implication in nursing	 Lecture Discussion Video presentation 	 Structured essay Short answer MCQ
IX	4 (T)	Describe the physiology of renal system	 Renal system Functions of kidney in maintaining homeostasis GFR Functions of ureters, bladder and urethra Micturition Regulation of renal function Application and implication in nursing 	LectureCharts and models	Short answerMCQ



(Deemed University u/s of UGC Act,1956) **Grade 'A++' Accredited by NAAC**

B.Sc. NURSING CURRICULUM

Unit	Time (Hrs)	Learning Outcomes	Content	Teaching/ Learning Activities	Assessment Methods
X	4 (77)	Describe the	The Reproductive system	• Lecture	• Short answer
A	4 (T)	structure of	• Female reproductive system –	Explain using	MCQ
		reproductive	Menstrual cycle, function and	charts, models,	
		system	hormones of ovary, oogenesis,	specimens	
			fertilization, implantation, Functions		
			of breast		
			• Male reproductive system –		
			Spermatogenesis, hormones and its		
			functions, semen		
			Application and implication in		
			Providing nursing care		
XI	8 (T)	Describe	• Nervous system	• Lecture cum	• Brief
		the	Overview of nervous system	Discussion	structured
		functions	• Review of types, structure and	Video slides	essays
		of brain,	functions of neurons		• Short answer
		physiolog	Nerve impulse		• MCQ
		y of nerve	• Review functions of Brain-Medulla,		Critical
		stimulus,	Pons, Cerebrum, Cerebellum		reflection
		reflexes,	Sensory and Motor Nervous system		
		cranial	Peripheral Nervous system		
		and spinal	Autonomic Nervous system		
		nerves	• Limbic system and higher mental		
			Functions-Hippocampus, Thalamus,		
			Hypothalamus		
			 Vestibular apparatus Functions of cranial nerves		
			Autonomic functions		
			Physiology of Pain-somatic, visceral and referred		
			Reflexes		
			• CSF formation, composition,		
			circulation of CSF, blood brain		
			barrier and blood CSF barrier		
			Application and implication in nursing		

Note: Few lab hours can be planned for visits, observation and handling (less than 1 credit lab hours are not specified separately)



(Deemed University u/s of UGC Act,1956) **Grade 'A++' Accredited by NAAC**

B.Sc. NURSING CURRICULUM

INTERNAL ASSESSMENT: APPLIED ANATOMY & APPLIED PHYSIOLOGY (25 marks)

Item	Marks allotted	Weightage	Marks
Assignment			
Written Assignment			
Journal book -2	10 marks		
(Anatomy ,Physiology)			
Presentation (2 x 6 marks)	12 marks	40%	10
 Seminar 			
(Anatomy -1,Physiology -1)			
Group Project (1x 6 marks)	06 marks		
Learning Resource Material			
(Self-directed Module /model			
Preparation on human organs)			
Attendance	02 marks		
Internal Examination			
First Sessional Exam	30 marks		15
Second Sessional Exam	30 marks	60%	
Total	90 marks	100%	25

UNIVERSITY EXAMINATION: APPLIED ANATOMY & APPLIED PHYSIOLOGY

S. No	Assessment	Marks
1.	Section A: Applied Anatomy	37 marks
2.	Section B : Applied Physiology	38 marks
	75 marks	

FINAL ASSESSMENT: APPLIED ANATOMY & APPLIED PHYSIOLOGY

S. No	Assessment	Marks			
1.	Internal Assessment	25			
2.	University Exam - Duration 3 hours	75			
	Grand Total				



(Deemed University u/s of UGC Act,1956) **Grade 'A++' Accredited by NAAC**

B.Sc. NURSING CURRICULUM

Topics Gu

First Semester- Applied Anatomy Guidelines for Journal Book

1.	The Cell.					
2.	The Tissues – Epithelial, muscular, nervous and connective.					
3.	Bones of 50Appendicular skeleton – Pectoral Girdle, Pelvic Girdle, Upper limb, Lower Limb					
4.	Bones of the axial skeleton – Skull, Vertebral Column, Thoracic Cage					
5.	The Joints- Structure of major joints					
6.	Muscles – Deltoid, Biceps, Triceps, Respiratory, Abdominal, Pelvic Floor, Vastus Lateralis					
	and Gluteal					
7.	Respiratory System – Structure of respiratory organs					
8.	Digestive System – Structure of Alimentary canal and accessory organs of digestion.					
9.	Abdominal regions					
10.	Circulatory System – Structure of heart, aorta and its branches, venous branches, lymph node					
11.	Urinary System – Structure of Kidney, ureters, bladder, urethra					
12.	Reproductive Male Reproductive organs					
	Female Reproductive organs					
13.	Endocrine system – Pituitary, Thyroid, Parathyroid, Adrenal, Thymus, Pineal, Pancreas.					
14.	Nervous system – Brain, Central, Autonomous and Peripheral Nervous System					
15.	Sense organs – Skin, Eye, Ear, Nose, Oral cavity					

Applied Physiology

Topics

1.	Cell Cycle, Cell Division
2.	Pulmonary gas Exchange
3.	Functions of Liver, Pancreas and gall bladder
4.	Reflex arc
5.	Clotting mechanism of blood, Erythropoiesis, Blood Groups, coagulation cascade
6.	Cardiac Conduction system, Cardiac Cycle, Coronary, Pulmonary & Systemic circulation
7.	Regulation of kidney function
8.	Errors of refraction
9.	Menstrual Cycle, spermatogenesis
10.	CSF Circulation, Blood brain barrier, Nerve conduction, Pain Physiology



(Deemed University u/s of UGC Act,1956) **Grade 'A++' Accredited by NAAC**

B.Sc. NURSING CURRICULUM

APPLIED SOCIOLOGY

PLACEMENT: I SEMESTER

Course	Correge/Surbicet Title	Theory		Lab /Skill Lab		Clinical		Total	
Code	Course/Subject Title	Credits	Hrs	Credits	Hrs	Credits	Hrs	Credits	Hrs
SOCI 115	Applied Sociology	3	60	-	-	-	-	3	60

DESCRIPTION: This course is designed to enable the students to develop understanding about basic concepts of sociology and its application in personaland community life, health, illness and nursing.

COMPETENCIES: On completion of the course, the students will be able to

- 1. Identify the scope and significance of sociology in nursing.
- 2. Apply the knowledge of social structure and different culture in a society in identifying social needs of sick clients.
- 3. Identify the impact of culture on health and illness.
- 4. Develop understanding about types of family, marriage and its legislation.
- 5. Identify different types of caste, class, social change and its influence on health and health practices.
- 6. Develop understanding about social organization and disorganization and social problems in India.
- 7. Integrate the knowledge of clinical sociology and its uses in crisis intervention.



(Deemed University u/s of UGC Act,1956) **Grade 'A++' Accredited by NAAC**

B.Sc. NURSING CURRICULUM

APPLIED SOCIOLOGY: PROGRAMME OUTCOME AND COURSE OUTCOME MAPPING

Course Outcomes			P02	FO3	P04	PO5	90d	LO4	PO8	PO9	PO10
CO10	Describes the concept of sociology and the basics of social structure	X									
CO11	Explains culture, family, marriage and social stratification.	X					X				
CO12	Differentiates Social organization and disorganization and its application in clinical setting.	X		X							

			Competency	Integra	tion
Course	e Outcomes	Units	Level	Vertical	Horizontal
CO10	Describes the concept of sociology and the basics of social structure	I,II	Knows		
CO11	Explains culture, family, marriage and social stratification.	III,IV, V	Knows	Community health Nursing-II	Nursing Foundation- I
CO12	Differentiates Social organization and disorganization and its application in clinical setting.	V,VII	Knows How	1.Child Health Nursing 2. Mental Health Nursing	Nursing Foundation- I



(Deemed University u/s of UGC Act,1956) **Grade 'A++' Accredited by NAAC**

B.Sc. NURSING CURRICULUM

COURSE OUTLINE T – Theory

	(Hrs)	Learning Outcomes	T – Theory Content	Teaching/ Learning Activities	Assessment Methods
I	1 (T)	Describe the	Introduction	• Lecture	• Essay
		scope and	Definition, nature and scope of	 Discussion 	Short answer
		significance of sociology in	sociology		
		nursing	Significance of sociology in nursing		
II	15 (T)	Describe the	Social structure	Lecture cun	• Essay
		individualization	• Basic concept of society, community,	Discussion	Short answer
		,	association and institution		 Objective
		Groups,	Individual and society		type
		processesof	Personal disorganization		
		Socialization,	• Social group – meaning, characteristics, and		
		social change	classification.		
		and its	• Social processes – definition and forms, Co-		
		importance	operation, competition, conflict,		
			accommodation, assimilation, isolation		
			• Socialization – characteristics, process,		
			agencies of socialization		
			• Social change – nature, process, androle of		
			nurse		
			• Structure and characteristics of urban, rural		
			and tribal community.		
			• Major health problems in urban, rural and tribal communities		
			Importance of social structure in nursing		
TTT	9 (T)	Decembe sulture	profession Culture	Lastrona	Facer
Ш	8 (T)			LecturePanel	• Essay
		and its impact on health and	Nature, characteristic and evolution ofcultureDiversity and uniformity of culture	discussion	Short answer
		disease	• Difference between culture and	discussion	
		uisease	civilization		
			Culture and socialization		
			Transcultural society		
			Culture, Modernization and its impact on health		
			and disease		
IV	8 (T)	Explain family,	Family and Marriage	• Lecture	• Essay
		marriage &	• Family – characteristics, basic need, types		Short answer
		legislation	and functions of family		
		related to	Marriage – forms of marriage, social		• Case study
		marriage	custom relating to marriage and		report



(Deemed University u/s of UGC Act,1956)

Grade 'A++' Accredited by NAAC

Unit	Learning Outcomes	Content	Teaching/ Learning Activities	Assessment Methods
		 importance of marriage Legislation on Indian marriage and family. Influence of marriage and family on health and health practices 		
V	Explain different typesof caste and classes in society and itsinfluence on health	 Social stratification Introduction – Characteristics & forms of stratification Function of stratification Indian caste system – origin and characteristics Positive and negative impact of caste in society. Class system and status Social mobility-meaning and types Race – concept, criteria of racial classification Influence of class, caste and race system on health. 	Lecture Panel discussion	EssayShort answerObjective type
VI	Explain social organization, disorganization, social problems and role of nursein reducing social problems	 Social organization and disorganization Social organization – meaning, elements and types Voluntary associations Social system – definition, types, role and status as structural elementof social system. Interrelationship of institutions Social control – meaning, aims and process of social control Social norms, moral and values Social disorganization – definition, causes, Control and planning Major social problems – poverty, housing, food supplies, illiteracy, prostitution, dowry, Child labour, child abuse, delinquency, crime, substance abuse, HIV/AIDS, COVID-19 Vulnerable group – elderly, handicapped, minority and other 	 Lecture Group discussion Observational visit 	 Essay Short answer Objective type Visit report



(Deemed University u/s of UGC Act,1956)

Grade 'A++' Accredited by NAAC

	Learning Outcomes	Content	Teaching/ Learning Activities	Assessment Methods
		 marginal group. Fundamental rights of individual, women and children Role of nurse in reducing social problem and enhance coping Social welfare programs in India 		
VII	Explain clinical sociology and its application in the hospital and community	 Clinical sociology Introduction to clinical sociology Sociological strategies for developing services for the abused Use of clinical sociology in crisis intervention 	Lecture,Group discussionRole play	EssayShort answer



(Deemed University u/s of UGC Act,1956) **Grade 'A++' Accredited by NAAC**

B.Sc. NURSING CURRICULUM

APPLIED PSYCHOLOGY

PLACEMENT: I SEMESTER

Course	C/C1:4 T'41	Theory		Lab /Skill Lab		Clinical		Total	
Code	Course/Subject Title	e Credits Hrs Credits Hrs		Hrs	Credits	Hrs	Credits	Hrs	
PSYC 120	Applied Psychology	3	60	-	-	-	-	3	60

DESCRIPTION: This course is designed to enable the students to develop understanding about basic concepts of psychology and its application in personal and community life, health, illness and nursing. It further provides students opportunity to recognize the significance and application of soft skills and self-empowerment in the practice of nursing.

COMPETENCIES: On completion of the course, the students will be able to

- 1. Identify the importance of psychology in individual and professional life.
- 2. Develop understanding of the biological and psychological basis of human behaviour.
- 3. Identify the role of nurse in promoting mental health and dealing with altered personality.
- 4. Perform the role of nurses applicable to the psychology of different age groups.
- 5. Identify the cognitive and affective needs of clients.
- 6. Integrate the principles of motivation and emotion in performing the role of nurse in caring for emotionally sick client.
- 7. Demonstrate basic understanding of psychological assessment and nurse's role.
- 8. Apply the knowledge of soft skills in workplace and society.
- 9. Apply the knowledge of self-empowerment in workplace, society and personal life.



(Deemed University u/s of UGC Act,1956)

Grade 'A++' Accredited by NAAC

B.Sc. NURSING CURRICULUM

APPLIED PSYCHOLOGY: PROGRAMME OUTCOME AND COURSE OUTCOME MAPPING

Course Outcomes		PO1	P02	P03	P04	P05	P06	PO7	PO8	P09	PO10
CO13	Recognizes fundamentals of psychology, mental health and hygiene.	х									
CO14	Explains developmental psychology, personality and role of nurse in psychological assessments & tests.	Х	X			X					
CO15	Describes Cognitive, emotional and motivational Process.	X	X								
CO16	Explains role of nurse in empowering others & applies soft skills in workplace.	X			X						

			Competency	Integ	gration
Course	e Outcomes	Units	Level	Vertical	Horizontal
CO13	Recognizes fundamentals of psychology, mental health and hygiene.	I,II,III	Knows	Mental Health Nursing	
CO14	Explains developmental psychology, personality and role of nurse in psychological assessments & tests.	IV,V	Knows	Child health Nursing	
CO15	Describes Cognitive, emotional and motivational Process.	VI,VII,VIII	Knows		Nursing Foundation- II
CO16	Explains role of nurse in empowering others & applies soft skills in workplace.	IX,X	Knows How		Nursing Foundation-I



(Deemed University u/s of UGC Act,1956) **Grade 'A++' Accredited by NAAC**

B.Sc. NURSING CURRICULUM

COURSE OUTLINE T – Theory

Unit		Learning Outcomes	Content	Teaching/ Learning Activities	Assessment Methods
I	2 (T)	Describe scope, branches and significance of psychology in nursing	 Introduction Meaning of Psychology Development of psychology – Scope, branches and methods of psychology Relationship with other subjects Significance of psychology in nursing Applied psychology to solve every day issues 	Lecture Cum Discussion	• Essay • Short answer
II	4 (T)		Biological basis of behavior – Introduction • Body mind relationship • Genetics and behavior • Inheritance of behavior • Brain and behavior. • Psychology and sensation – sensory process – normal and abnormal	Lecture Discussion	• Essay • Short answer
III	5 (T)	Describe mentally healthy person and defense mechanisms	 Mental health and mental hygiene Concept of mental health andmental hygiene Characteristic of mentally healthy person Warning signs of poor mentalhealth Promotive and preventive mental health strategies andservices Defense mechanism and its implication Frustration and conflict – types of Conflicts and measurements to overcome 	LectureCase discussionRole play	EssayShort answerObjective type



(Deemed University u/s of UGC Act,1956)

Grade 'A++' Accredited by NAAC

Unit		Learning Outcomes	Content	Teaching/ Learning Activities	Assessment Methods
			 Role of nurse in reducing frustration and conflict and enhancing coping Dealing with ego 		
IV	7 (T)	Describe	Developmental psychology	• Lecture	• Essay
		psychology of people in different age groups and role of nurse	 Physical, psychosocial and cognitive development across life span – Prenatal through early childhood, middle to late childhood through adolescence, early and mid-adulthood, late adulthood, death and dying 	 Group discussion	• Short answer
			• Role of nurse in supporting normal growth and developmentacross the life span		
			Psychological needs of various groups in health and sickness — Infancy, childhood, adolescence, adulthood and older adult Introduction to child psychology androle of nurse in meeting the psychological needs of children		
			 Psychology of vulnerable individuals —challenged, women, sick etc. 		
			Role of nurse with vulnerablegroups		



(Deemed University u/s of UGC Act,1956) **Grade 'A++' Accredited by NAAC**

	70	L .	Ī _a .	m	
Unit T		Learning Outcomes	Content	Teaching/ Learning Activities	Assessment Methods
V 4		Explain personality and role of nurse in identification and improvement inaltered personality	 Personality Meaning, definition of personality Classification of personality Measurement and evaluation of personality Introduction Alteration in personality Role of nurse in identification of individual personality and improvement in altered personality 	 Lecture Discussion Demonstration	 Essay and short answer Objective type
VI 1	6 (T)	Explain cognitive process andtheir applicati ons	 Attention – definition, types, determinants, duration, degree and alteration in attention Perception – Meaning of Perception, principles, factoraffecting perception, Intelligence – Meaning of intelligence – Effect of heredity and environment in intelligence, classification, Introduction to measurement of intelligence tests – Mental deficiencies Learning – Definition of learning, types of learning, Factorsinfluencing learning – Learning process, Habit formation Memory-meaning and nature of memory, factors influencing memory, methods to improve memory, forgetting Thinking – types, level, reasoning and problem solving. Aptitude – concept, types, individual differences and variability 	• Lecture • Discussion	 Essay and short answer Objective type



(Deemed University u/s of UGC Act,1956)

Grade 'A++' Accredited by NAAC

Unit	Time(Hrs)	Learning Outcomes	Content	Teaching/ Learning Activities	Assessment Methods
VII	6 (T)	motivation,	 Psychometric assessment ofcognitive processes – Introduction Alteration in cognitive processes Motivation and emotional processes Motivation – meaning, concept, types, 	Lecture Group discussion	• Essay and short
		and role of nurse in emotionally sick client	theories of motivation, motivation cycle, biological and special motives • Emotions – Meaning of emotions, development of emotions, alteration of emotion, emotions in sickness – handlingemotions in self and other • Stress and adaptation – stress, stressor, cycle, effect, adaptation and coping • Attitudes – Meaning of attitudes, nature, factor affecting attitude, attitudinal change, Role of attitude in health and sickness • Psychometric assessment of emotions and attitude – Introduction Role of nurse in caring foremotionally sick client	discussion	answer • Objective type



(Deemed University u/s of UGC Act,1956) **Grade 'A++' Accredited by NAAC**

Unit		Learning Outcomes	Content	Teaching/ Learning Activities	Assessment Methods
VIII	4 (T)	Explain psychological assessment and tests and role of nurse	Psychological assessment and tests –introduction Types, development, characteristics, principles, uses, interpretation Role of nurse in psychological assessment	LectureDiscussionDemonstration	Short answerAssessment of practice
IX	10 (T)	of soft skill and	 Application of soft skill Concept of soft skill – visual, aural and communication skill The way of communication Building relationship with client and society Interpersonal Relationships (IPR): Definition, Types, and Purposes, Interpersonal skills, Barriers, Strategies to overcomebarriers Survival strategies – managing time, coping stress, resilience, work – life balance Applying soft skill to workplace and society Presentation skills, social etiquette, telephone etiquette, motivational skills, teamwork etc. Use of soft skill in nursing 	• Lecture • Group discussion • Role play • Refer/ Complete Soft skills module	• Essay and short answer
X	2 (T)	Explain self- empowerment	 Self-empowerment Dimensions of self-empowerment Self-empowerment development Importance of women 's empowerment in society Professional etiquette and personal grooming Role of nurse in empowering others 	LectureDiscussion	Short answerObjective type



(Deemed University u/s of UGC Act,1956) **Grade 'A++' Accredited by NAAC**

B.Sc. NURSING CURRICULUM

INTERNAL ASSESSMENT: APPLIED SOCIOLOGY & APPLIED PSYCHOLOGY (25 marks)

Item	Marks allotted	Weightage	Marks
Assignment			
Written Assignment -2			
Sociology- 1	10 marks		
Psychology - 1			
Presentation (2 x 6 marks)	12 marks	40%	10
 Panel Discussion (Sociology) 			
• Role play (Psychology)			
Group Project (1x 6 marks)	06 marks		
(Psychology)			
Basic Personality Tests			
Attendance	02 marks		
Internal Examination			
First Sessional Exam	30 marks		15
Second Sessional Exam	30 marks	60%	
Total	90 marks	100%	25

UNIVERSITY EXAMINATION: APPLIED SOCIOLOGY & APPLIED PSYCHOLOGY

S.No	Assessment	Marks
1.	Section A: Applied Sociology	37 marks
2.	Section B : Applied Physiology	38 marks
	Grand Total	75 marks

FINAL ASSESSMENT: APPLIED SOCIOLOGY & APPLIED PSYCHOLOGY

S.No	Assessment	Marks
1.	Internal Assessment	25
2.	University Exam - Duration 3 hours	75
	Grand Total	100



(Deemed University u/s of UGC Act,1956) **Grade 'A++' Accredited by NAAC**

B.Sc. NURSING CURRICULUM

NURSING FOUNDATION - I (including First Aid module)

PLACEMENT: I SEMESTER

Course	Course/Subject Tide			Lab /S Lab		Clinical		Total	
Code	Course/Subject Title	Credits	Hrs	Credits	Hrs	Credits	Hrs	Credits	Hrs
N-NF (I) 125	Nursing Foundation I including First Aid module	6	120	2	80	2	160	10	360

DESCRIPTION: This course is designed to help novice nursing students develop knowledge and competencies required to provide evidence-based, comprehensive basic nursing care for adult patients, using nursing process approach.

COMPETENCIES: On completion of the course, the students will be able to

- 1. Develop understanding about the concept of health, illness and scope of nursing within health care services.
- 2. Apply values, code of ethics and professional conduct in professional life.
- 3. Apply the principles and methods of effective communication in establishing communication links with patients, families and other health team members.
- 4. Develop skill in recording and reporting.
- 5. Demonstrate competency in monitoring and documenting vital signs.
- 6. Describe the fundamental principles and techniques of infection control and biomedical waste management.
- 7. Identify and meet the comfort needs of the patients.
- 8. Perform admission, transfer, and discharge of a patient under supervision applying the knowledge.
- 9. Demonstrate understanding and application of knowledge in caring for patients with restricted mobility.
- 10. Perform first aid measures during emergencies.
- 11. Identify the educational needs of patients and demonstrate basic skills of patient education.

*Mandatory Module used in Teaching/Learning:

First Aid: 40 Hours (including Basic CPR)



(Deemed University u/s of UGC Act,1956)

Grade 'A++' Accredited by NAAC

B.Sc. NURSING CURRICULUM

NURSING FOUNDATION I: PROGRAMME OUTCOME AND COURSE OUTCOME MAPPING

Course Outcomes		PO1	P02	P03	P04	PO5	P06	PO7	PO8	P09	PO10
Nursin	g Foundation I (Theory):										
CO17	Describes Nursing Profession and role of nurse in health and illness	X									
CO18	Explains effective oral and written communication in health care settings				X						
CO19	Develops skill in performing nursing procedures for patient comfort and safety and assess vital signs by following scientific principles		X								
CO20	Develops skill first aid management in emergencies including bandaging						X				
Nursii	Nursing Foundation I (Practical):										
CO21	Demonstrates skill in maintaining records and reports	x									
CO22	Demonstrates skill in monitoring and recording vital signs, providing comfort and safety to patients		X								
CO23	Provides appropriate health teaching to patient and families Demonstrates skill in use of PPE		X					X			
CO25	Demonstrates skill in managing first aid emergencies						X				



(Deemed University u/s of UGC Act,1956)

Grade 'A++' Accredited by NAAC

Course Outcomes			Competency	Integration			
		Units	Level	Vertical	Horizontal		
Nursi	ng Foundation I (Theory):						
CO17	Describes Nursing Profession and role of nurse in health and illness	I,II,III	Knows				
CO18	Explains effective oral and written communication in health care settings	IV,V, XII	Knows How		Communicative English		
CO19	Develops skill in performing nursing procedures for patient comfort and safety and assess vital signs by following scientific principles	VI- XII	Shows	Applied Microbiol ogy & Infection Control	Anatomy & Physiology		
CO20	Develops skill first aid management in emergencies including bandaging	XIV	Shows	Adult health Nursing-I			
Nursing Foundation I (Practical):							
CO21	Demonstrates skill in maintaining records and reports Demonstrates skill in monitoring	IV,V	Does		Communicative English		
CO22	and recording vital signs, providing comfort and safety to patients	VI,IX,X, XI,XII	Does		Anatomy & Physiology		
CO23	Provides appropriate health teaching to patient and families	XIII	Does		Communicative English		
CO24	Demonstrates skill in use of PPE	VII	Does	Applied Microbiology & Infection Control			
CO25	Demonstrates skill in managing first aid emergencies	XIV	Does	Adult health Nursing-I			



(Deemed University u/s of UGC Act,1956) **Grade 'A++' Accredited by NAAC**

B.Sc. NURSING CURRICULUM

COURSE OUTLINE T – Theory, SL – Skill Lab

Unit	Time (Hrs)	Learning Outcomes	Content	Teaching/ Learning Activities	Assessment Methods
I	5 (T)	Describe the concept of	Introduction to health and illness • Concept of Health – Definitions	Lecture Discussion	EssayShort
		health and illness	 (WHO), Dimensions Maslow 's hierarchy of needs Health – Illness continuum 		answerObjecti ve type
			Factors influencing healthCauses and risk factors for developing illnesses		
			 Illness – Types, illness behavior Impact of illness on patient and family 		
II	5 (T)		Health Care Delivery Systems – Introduction of Basic	LectureDiscussion	EssayShort
		prevention and care, health care services	 Concepts & Meanings Levels of Illness Prevention – Primary (Health Promotion), Secondary and Tertiary Levels of Care – Primary, Secondary and Tertiary Types of health care agencies/ services – Hospitals, clinics, Hospice, rehabilitation centers, extended care facilities Hospitals – Types, Organization and Functions Health care teams in hospitals – members and their role 		answer • Objective type
III	12 (1)	Trace the history of Nursing Explain the concept, nature and scope of nursing	 History of Nursing and Nursing as a profession History of Nursing, History of Nursing in India Contributions of Florence Nightingale Nursing – Definition – Nurse, Nursing, Concepts, philosophy, objectives, Characteristics, nature and Scope of Nursing/ Nursing practice, Functions of nurse, Qualities of a nurse, Categories of nursing personnel 	• Discussion	EssayShort answersObjective type



(Deemed University u/s of UGC Act,1956) **Grade 'A++' Accredited by NAAC**

1	Time (Hrs)	Learning Outcomes	Content	Teaching/ Learning Activities	Assessment Methods
		Describe values, code of ethics and professional conduct for nurses in India	 Nursing as a profession –definition and characteristics/criteria of profession Values – Introduction –meaning and importance Code of ethics and professional Conduct for nurses – Introduction 		
		Describe the process, principles, and types of communication Explain therapeutic, non-therapeutic and professional communication Communicate effectively with patients, their families and team members	Communication and Nurse Patient Relationship Communication – Levels, Elements and Process, Types, Modes, Factors influencing communication Methods of effective communication/theraputic communication techniques Barriers to effective communication/non-therapeutic communication techniques Professional communication Helping Relationships (Nurse Patient Relationship) – Purposes and Phases Communicating effectively with patient, families and team members Maintaining effective human relations and communication with vulnerable groups (children, women, physically and mentally challenged and elderly)	Lecture Discussion Role play and video film on Therapeutic Communication	 Essay Short answer Objective type



(Deemed University u/s of UGC Act,1956) **Grade 'A++' Accredited by NAAC**

Unit	Time (Hrs)	Learning Outcomes	Content	Teaching/ Learning Activities	Assessment Methods
V	4 (T)	Describe the	Documentation and Reporting	• Lecture	• Essay
	2 (SL)	purposes, types	• Documentation – Purposes of	• Discussion	• Short
		and techniques	Reports and Records	Danisandian	answer
		ofrecording and	Confidentiality	• Demonstration	01.
		reporting	Types of Client records/Common		• Objective type
			Record-keeping forms		
			Methods/Systems of		
		Maintain	documentation/Recording		
		records and	Guidelines for documentation		
		reports	• Do's and Don'ts of		
		accurately	documentation/Legal guidelines for		
			Documentation/Recording		
			• Reporting – Change of shift		
			reports, Transfer reports, Incident		
			reports		
VI	15 (T)	Describe	Vital signs	• Lecture	• Essay
VI	, ,	principles and	• Guidelines for taking vital signs		
	20 (SL)	techniques of	Body temperature –	Discussion Demonstratio	• Short answer
	(SL)	monitoring and	o Definition, Physiology,	n &Re-	 Objective
		maintaining	Regulation,	demonstration	type
		vitalsigns	Factors affecting body temperature		• Document
			o Assessment of body		the given
			temperature –sites, equipment and technique		values of
			 Temperature alterations –		temperature, pulse, and
			Hyperthermia, Heat		respiration
			Cramps, Heat Exhaustion,		in the
			Heatstroke,		graphic
			Hypothermia		sheet
			o Fever/Pyrexia –		
			Definition, Causes,		
			Stages, Types • Nursing Management		
			Nursing ManagementHot and Cold applications		



(Deemed University u/s of UGC Act,1956) **Grade 'A++' Accredited by NAAC**

Unit	Time (Hrs)	Learning Outcomes	Content	Teaching/ Learning Activities	Assessment Methods
		Assess and	• Pulse:		
		recordvital	o Definition, Physiology and		
		signs accurately	Regulation,		
			Characteristics, Factors affecting		
			pulse		
			∘ Assessment of pulse – sites,		
			equipment and technique		
			o Alterations in pulse		
			• Respiration:		
			o Definition, Physiology and		
			Regulation, Mechanics of		
			breathing, Characteristics,		
			Factors affecting respiration		
			o Assessment of respirations		
			-technique		
			o Arterial Oxygen saturation		
			o Alterations in respiration		
			• Blood pressure:		
			o Definition, Physiology		
			and Regulation,		
			Characteristics, Factors affecting		
			BP		
			∘ Assessment of BP – sites,		
			equipment and technique,		
			Common Errors in BP		
			Assessment		
			o Alterations in Blood Pressure		
			Documenting Vital Signs		



(Deemed University u/s of UGC Act,1956) **Grade 'A++' Accredited by NAAC**

Unit	Time (Hrs)	Learning Outcomes	Content	Teaching/ Learning Activities	Assessment Methods
VII	3 (T)	Maintain	Equipment and Linen		
		equipment andlinen	• Types – Disposables and reusable		
		andmen	 Linen, rubber goods, glassware, metal, plastics, furniture 		
			• Introduction – Indent, maintenance, Inventory		
	` ′		Introduction to Infection Control in	Lecture	• Essay
	3 (SL)	principles and techniques of	Clinical setting Infection	• Discussion	• Short
		infection control	Nature of infection	Demonstration	answer
		and biomedical	Chain of infection	Observation of	Objective type
		waste management	Types of infection	autoclaving	
		• Stages of infection and	and other sterilization		
			• Factors increasing susceptibility to infection	techniques Video presentation	
			Body defenses against infection – Inflammatory response & Immune response	on medical & surgical asepsis	
			Health care associated infection (Nosocomial infection)		
			Introductory concept of Asepsis – Medical & Surgical asepsis		
			Precautions		
			Hand Hygiene		
			• (Hand washing and use of hand Rub)		
			Use of Personal Protective Equipment(PPE)		
			Standard precautions		
			Biomedical Waste Management Types of hospital waste, waste segregation and hazards — Introduction Guidelines for Covid-19 waste disposal-Responsibilities of a nurse.		



(Deemed University u/s of UGC Act,1956) **Grade 'A++' Accredited by NAAC**

Unit	(Hrs) Outcomes		Content	Teaching/ Learning Activities	Assessment Methods	
IX	15 (T)	Identify and meet	Comfort, Rest & Sleep and Pain	• Lecture	• Essay	
	15 (SL)	the comfort needs	Comfort	 Discussion 	• Short	
		of the patients	o Factors Influencing Comfort	• Demonstration	answer	
			o Types of beds including latest	&Re-	• Objective	
			beds, purposes & bed making	demonstration	type	
			o Therapeutic positions		• OSCE	
			o Comfort devices			
			Sleep and Rest			
			o Physiology of sleep			
			o Factors affecting sleep			
			o Promoting Rest and sleep			
			o Sleep Disorders			
			• Pain (Discomfort)			
			o Physiology			
			Common cause of pain			
			o Types			
			• Assessment – pain scales and			
			narcotic scales			
			Pharmacological and Non-			
			pharmacological pain relieving			
			measures – Use of narcotics, TENS			
			devices, PCA			
			• Invasive techniques of pain			
			management			
			• Any other newer measures			
			• CAM (Complementary &			
			Alternative healing Modalities)			
X			Promoting Safety in Health	• Lecture		
			Care Environment	 Discussion 	• Short	
		environment	Physical environment –	• Demonstration	answer	
			Temperature, Humidity, Noise,		Essay	
			Ventilation, Light, Odor, Pest		• Short	
			control		answer	
			• Reduction of Physical hazards – fire,		• Objective	
			accidents		type	
			Fall Risk Assessment			
			• Role of nurse in providing safe and			
			clean environment			
			Safety devices –			
i			○ Restraints – Types, Purposes,			
			Indications, Legal			



(Deemed University u/s of UGC Act,1956) **Grade 'A++' Accredited by NAAC**

Unit	Time (Hrs)	Learning Outcomes	Content	Teaching/ Learning	Assessment Methods
				Activities	
			Implications and Consent,		
			Application of Restraints-		
			Skill and Practice guidelines		
			○ Other Safety Devices – Side		
			rails, Grabbars, Ambu alarms,		
			non-skid slippers etc.		
XI	6 (T)	Explain and	Hospital Admission and discharge	• Lecture	• Essay
	2 (SL)	perform	Admission to the hospital Unit	• Discussion	• Short
		admission,	and preparation of unit	Demonstration	answer
		transfer, and	o Admission bed	Demonstration	
		discharge of a	o Admission procedure		• Objective
		patient	o Medico-legal issues		type
			o Roles and Responsibilities of the		
			nurse		
			Discharge from the hospital		
			 ○ Types – Planned discharge, 		
			LAMA and Abscond,		
			Referralsand transfers		
			o Discharge Planning		
			 Discharge procedure 		
			 Medico-legal issues 		
			o Roles and Responsibilities of the		
			nurse		
			o Care of the unit after discharge		
XII	8 (T)		Mobility and Immobility	• Lecture	• Essay
	10 (SL)	in caring for	o Elements of Normal Movement,	 Discussion 	• Short
		patients with	Alignment & Posture, Joint	Demonstration	answer
		restricted mobility	Mobility, Balance, Coordinated	& Re-	 Objective
			Movement	demonstration	type
			• Principles of body mechanics &		OSCE
			Factors affecting Body Alignment		
			and activity		
			• Exercise – Types and benefits		
			Effects of Immobility		



(Deemed University u/s of UGC Act,1956) **Grade 'A++' Accredited by NAAC**

B.Sc. NURSING CURRICULUM								
Unit		Learning	Content	Teaching/LearningAssessment				
	(Hrs)	Outcomes		Activities	Methods			
			Maintenance of normal Body					
			Alignment and Activity					
			Alteration in Body Alignment and					
			mobility					
			• Nursing interventions for impaired					
			Body Alignment and Mobility –					
			assessment, types, devices used,					
			method					
			• Range of motion exercises					
			Muscle strengthening exercises					
			• Maintaining body alignment –					
			positions					
			Moving					
			• Lifting					
			Transferring					
			Walking					
			Assisting clients with ambulation					
			• Care of patients with Immobilityusing					
			Nursing process approach					
			Care of patients with casts and splints					
XIII	4 (T)		Patient education	 Discussion 	• Essay			
	2 (SL)	principles and	• Patient Teaching – Importance,	Role plays	• Short			
		practice of patient education	Purposes, Process		answerObjective			
		patient education	• Integrating nursing process inpatient		type			
			teaching		cype			
XIV		1	First Aid*	• Lecture	• Essay			
	20 (SL)	apply principles of First Aid	Definition, Basic Principles, Scope	 Discussion 	• Short			
		during	&Rules	Demonstration	answer			
		emergencies	First Aid Management	&Re-				
			o Wounds, Hemorrhage & Shock	demonstration	• Objective			
			o Musculoskeletal Injuries –	Module	type			
			Fractures, Dislocation, Muscle	completion	• OSCE			
			injuries	• National				
			o Transportation of Injured persons	Disaster				
			o Respiratory Emergencies & Basic	Management				
			CPR, Unconsciousness	Authority				
			o Foreign Bodies – Skin, Eye, Ear,	(NDMA)				
			Nose, Throat & Stomach	• / Indian Red				
			Burns & Scalds	Cross Society (IRCS) First Aid				
				module				
			o Poisoning, Bites & Stings					
			o Frostbite & Effects of Heat					
	1		Community Emergencies					



(Deemed University u/s of UGC Act,1956)

Grade 'A' Accredited by NAAC

B.Sc. NURSING CURRICULUM

*Mandatory module

NURSING FOUNDATIONS

BIBLIOGRAPHY....

- 1) Potter A.P., Perry A.G, Fundamentals of Nursing, C.V. Mosby company,
- 2) Kozier B et al, Fundamentals of Nursing concepts, process and practice, Pearson education.
- 3) Dugas B.W. Introduction to patient care Saunders.
- 4) Brunner and Suddarth Test book of Medical surgical nursing
- 5) Brunner & Sudharth Lippincot manual of nursing practice JB Lippincot Company
- 6) Zwemer A. professional Adjustments and Ethics for nurse in India BI Publications. Bangalore.
- 7) Rosdhal, Fundamentals of nursing, Lippincott company.
- 8) Bolander, fundamentals of nursing, Saunders.
- 9) Carol Taylor Fundamental of Nursing, Carol Lillis et al Lippincott.
- 10) Illustration of bandaging and first aid Livingstone Ltd.
- 11) Wilkinson, J. M.& Leuven, K.V. Fundamental of Nursing, Theory Concepts and Applications. Davis Company: Philadelphia.



(Deemed University u/s of UGC Act,1956) **Grade 'A++' Accredited by NAAC**

B.Sc. NURSING CURRICULUM

CLINICAL PRACTICUM

Clinical Practicum: 2 Credits (160 hours), 10 weeks \times 16 hours per week

PRACTICE COMPETENCIES: On completion of the clinical practicum, the students will be able to

- 1. Maintain effective human relations (projecting professional image)
- 2. Communicate effectively with patient, families and team members
- 3. Demonstrate skills in techniques of recording and reporting
- 4. Demonstrate skill in monitoring vital signs
- 5. Care for patients with altered vital signs
- 6. Demonstrate skill in implementing standard precautions and use of PPE
- 7. Demonstrate skill in meeting the comfort needs of the patients
- 8. Provide safe and clean environment
- 9. Demonstrate skill in admission, transfer, and discharge of a patient
- 10. Demonstrate skill in caring for patients with restricted mobility
- 11. Plan and provide appropriate health teaching following the principles
- 12. Acquire skills in assessing and performing First Aid during emergencies.

SKILL LAB

Use of Mannequins and Simulators

S.No.	Competencies	Mode of Teaching
1.	Therapeutic Communication and Documentation	Role Play
2.	Vital signs	Simulator/Standardized patient
3.	Medical and Surgical Asepsis	Videos/Mannequin
4.	Pain Assessment	Standardized patient
5.	Comfort Devices	Mannequin
6.	Therapeutic Positions	Mannequin
7.	Physical Restraints and Side rails	Mannequin
8.	ROM Exercises	Standardized patient
9.	Ambulation	Standardized patient
10.	Moving and Turning patients in bed	Mannequin
11.	Changing position of helpless patients	Mannequin/Standardized patient
12.	Transferring patients bed to stretcher/wheel chair	Mannequin/Standardized patient
13.	Admission, Transfer, Discharge & Health Teaching	Role Play



(Deemed University u/s of UGC Act,1956) **Grade 'A++' Accredited by NAAC**

B.Sc. NURSING CURRICULUM

CLINICAL POSTINGS – General Medical/Surgical Wards10 weeks \times 16 hrs/week = 160 Hours

Clinical Unit	Duration (in Weeks)	Learning Outcomes	Procedural Competencies/ Clinical Skills (Supervised Clinical Practice)	Clinical Requirements	Assessment Methods
General Medical/ Surgical wards	2	Maintain effective human relations (projecting professional image) Communicate effectively with patient, families and team members Demonstrate skills in techniques of recording and reporting	Communication and Nurse patient relationship • Maintaining Communication with patient and family and interpersonal relationship • Documentation and Reporting • Documenting patient care and procedures • Verbal report • Written report		Osce One Minute Preceptorship
	2	Demonstrate skill in monitoring vitalsigns Care for patients with altered vitalsigns Demonstrate skill in implementing standard precautions and useof PPE	Vital signs • Monitor/measure and document vital signs in agraphic sheet • Temperature (oral, tympanic, axillary) • Pulse (Apical and peripheral pulses) • Respiration • Blood pressure • Pulse oximetry • Interpret and reportateration • Cold Applications — Cold Compress, Ice cap, Tepid Sponging • Care of equipment — thermometer, BP apparatus, Stethoscope, Pulse oximeter Infection control in Clinical settings • Hand hygiene • Use of PPE	• Care of patients with alterations invital signs- 1	Assessment of clinical skills using checklist OSCE One Minute Preceptor ship



(Deemed University u/s of UGC Act,1956)

Grade 'A++' Accredited by NAAC

Clinical Unit	Duration (in Weeks)	Learning Outcomes	Procedural Competencies/ Clinical Skills (Supervised Clinical Practice)	Clinical Requirements	Assessment Methods
	Ź	Demonstrate skill	Comfort, Rest & Sleep, Pain		Assessmen
	3	In meeting the	and Promoting Safety		t of clinical
		comfort needs of	in Health Care Environment		skills using
		the patients	Comfort, Rest & Sleep		checklist
			Bed making-		OSCE
			o Open		
			o Closed		
			Occupied Post-operative		
			o Cardiac bed		
			o Fracture bed		
			• Comfort devices		
		Provide safe and	o Pillows, Over bed		
		clean	table/cardiac table, Back		
		environment	rest, Bed Cradle		
			• Therapeutic Positions		
			o Supine, Fowlers (low, semi,		
			high), Lateral, Prone, Sim's,		
			Trendelenburg, Dorsal		
			recumbent, Lithotomy, Knee		
			chest		
			Pain		
			 Pain assessment and 		
			provision for		
			comfort		
			Promoting Safety in Health		
			Care Environment		
			• Care of Patient 's Unit		
			• Use of Safety devices:	Fall risk	
			o Side Rails	assessment-1	
			• Restraints (Physical)		
			Fall risk assessment and		
			Post Fall Assessment		
		Demonstrate skill	Hospital Admission and		Assessment t
		in admission,	discharge, Mobility and		of clinical
		transfer, and	Immobility and Patient		skills using
		discharge of a	education		checklist
		patient	Hospital Admission and		OSCE
			discharge		
			Perform & Document:		
	2		• Admission, Transfer, Planned		
			Discharge		



(Deemed University u/s of UGC Act,1956) **Grade 'A++' Accredited by NAAC**

Clinical Unit	Duration (in Weeks)	Learning Outcomes	Procedural Competencies/ Clinical Skills (Supervised Clinical Practice)	Clinical Requirements	Assessment Methods
		Demonstrate skill in caring for patients with restricted mobility Plan and provide appropriate health teaching following the principles	Mobility and Immobility Range of Motion Exercises Assist patient in: One Moving Turning Logrolling Changing position of helpless patient Transferring (Bed to and from chair/wheelchair/stretcher)	Individual teaching-1	Assessmentt of clinicalskills using checklist OSCE
	1	Demonstrate skills in assessing and performing First Aid during emergencies	Patient education First aid and Emergencies Bandaging Techniques Basic Bandages: Circular Spiral Reverse-Spiral Recurrent Figure of Eight Special Bandages: Caplin Eye/Ear Bandage Jaw Bandage Thumb spica Triangular Bandage/ Sling (Head & limbs)	Module completion National Disaster Management Authority (NDMA) First Aid module (To complete it in clinical if not completed during lab)	 Assessment of clinical skills using checklist OSCE (first aid competencies)



(Deemed University u/s of UGC Act,1956) **Grade 'A++' Accredited by NAAC**

B.Sc. NURSING CURRICULUM

INTERNAL ASSESSMENT: NURSING FOUNDATION I THEORY (25 marks)

Item	Marks allotted	Weightage out of 25	Marks
Assignment			
Written Assignment (2 x5 marks)			
Term Paper -1	10 marks		
Concept Map -1			
		40%	10
Presentation (2 x 6 marks)	12 marks		
• Seminar			
Role Play			
Group Project (1x 6 marks)	06 marks		
Assessment of mandatory Module	10 marks		
(First Aid)	10 marks		
Attendance	02 marks		
Internal Examination			
Sessional Exam I	30 marks		15
Second Sessional II	30 marks	60%	
Total	100 marks	100%	25

INTERNAL ASSESSMENT: NURSING FOUNDATION I PRACTICAL (25 marks)

Item	Marks allotted	Weightage	Marks
Assignment			
Clinical Assignment -Health Talk	10 marks		
Continuous Clinical performance Evaluation	10 marks		
Medical ward -1			
Surgical ward -1		40%	10
End of posting OSCE	05 marks		
Completion of Procedure & Clinical			
Requirements	03 marks		
Attendance	02 marks		
Internal Examination			
OSCE-10 marks			15
• DOPS-20 marks	30 marks	60%	
Total	60 marks	100%	25



(Deemed University u/s of UGC Act,1956) **Grade 'A++' Accredited by NAAC**

B.Sc. NURSING CURRICULUM

SECOND SEMESTER



(Deemed University u/s of UGC Act,1956) Grade 'A++' Accredited by NAAC

B.Sc. NURSING CURRICULUM

APPLIED BIOCHEMISTRY

PLACEMENT: II SEMESTER

Course	Course/Subject Title	Theory		Lab /Skill Lab		Clinical		Total	
Code		Credits	Hrs	Credits	Hrs	Credits	Hrs	Credits	Hrs
BIOC 135	Applied Biochemistry	2	40	-	-	-	-	-	40

DESCRIPTION: The course is designed to assist the students to acquire knowledge of the normal biochemical composition and functioning of human body, its alterations in disease conditions and to apply this knowledge in the practice of nursing.

COMPETENCIES: On completion of the course, the students will be able to

- 1. Describe the metabolism of carbohydrates and its alterations.
- 2. Explain the metabolism of lipids and its alterations.
- 3. Explain the metabolism of proteins and amino acids and its alterations.
- 4. Explain clinical enzymology in various disease conditions.
- 5. Explain acid base balance, imbalance and its clinical significance.
- 6. Describe the metabolism of hemoglobin and its clinical significance.
- 7. Explain different function tests and interpret the findings.
- 8. Illustrate the immunochemistry.



(Deemed University u/s of UGC Act,1956) **Grade 'A++' Accredited by NAAC**

B.Sc. NURSING CURRICULUM

APPLIED BIOCHEMISTRY

: PROGRAMME OUTCOME AND COURSE OUTCOME MAPPING

Course Outcomes		P01	P02	P03	P04	PO5	90d	PO7	PO8	PO9	PO10
CO26	Describes the metabolism of	X									
CO26	carbohydrates, lipids, proteins and hemoglobin	Λ									
	Explains the Clinical										
CO27	Enzymology, different						X				
0027	function tests in various										
	disease conditions										
	Identifies acid base										
CO28	imbalance and interpretations						X				
	of immunochemistry.										

			Competency	Integ	ration
Cours	e Outcomes	Units	Level	Vertical	Horizontal
CO26	Describes the metabolism of carbohydrates, lipids, proteins and hemoglobin	I,II,III,VI	Knows		Applied Nutrition
CO27	Explains the Clinical Enzymology, different function tests in various disease conditions	IV,VII	Knows	Adult Health Nursing-I	
CO28	Identifies acid base imbalance and interpretations of immunochemistry.	V,VIII	Knows How	Adult Health Nursing-I	



(Deemed University u/s of UGC Act,1956) **Grade 'A++' Accredited by NAAC**

B.Sc. NURSING CURRICULUM

COURSE OUTLINE

T – Theory

	TP*	т	T – Theory	Tr/	A
Unit	Time (Hrs)	Learning Outcomes	Content	Teaching/ Learning	Assessme nt
	(1113)	Outcomes		Activities	Methods
Ι	8 (T)	Describe the	Carbohydrates	Lecture cum	• Essay
		metabolism of	• Digestion, absorption and	Discussion	• Short answer
		carbohydrates	metabolism of carbohydrates and	Explain using	• Very
		and its	related disorders	charts and slides	short
		alterations	Regulation of blood glucose	• Demonstration	answer
			• Diabetes Mellitus – type 1 and type	oflaboratory	
			2, symptoms, complications &	tests	
			managementin brief		
			• Investigations of Diabetes Mellitus		
			○ OGTT – Indications, Procedure,		
			Interpretation and types of GTT		
			curve		
			o Mini GTT, extended GTT,		
			GCT, IVGTT		
			o HbA1c (Only definition)		
			• Hypoglycemia – Definition & causes		
II	8 (T)	Explain	Lipids	Lecture cum	• Essay
		the	• Fatty acids – Definition,	Discussion	• Short answer
		metabolis	classification	 Explain using 	• Very
		m oflipids	Definition & Clinical significance	charts and slides	short
		and its	of MUFA & PUFA, Essential fatty	• Demonstration	answer
		alterations	acids, Trans fatty acids	oflaboratory	
			Digestion, absorption &	tests	
			metabolism of lipids & related		
			disorders		
			Compounds formed from		
			cholesterol		
			Ketone bodies (name, types &		
			significance only)		
			• Lipoproteins – types & functions		
			(metabolism not required)		
			Lipid profile		
			Atherosclerosis (in brief)		



(Deemed University u/s of UGC Act,1956)

Grade 'A++' Accredited by NAAC

Unit		Learning Outcomes	Content	Teaching/ Learning Activities	Assessme nt Methods
III	9 (T)	Explain the metabolism of amino acids and proteins Identify alterations in disease conditions	 Proteins Classification of amino acids based onnutrition, metabolic rate with examples Digestion, absorption & metabolism of protein & related disorders Biologically important compounds synthesized from various amino acids (only names) In born errors of amino acid metabolism only aromatic amino acids (in brief) Plasma protein – types, function & normal values Causes of proteinuria, hyper-gamma globinemia Principle of electrophoresis, normal & normal electrophoretic patterns (in brief) 	Lecture cum Discussion Explain using charts, models and slides	• Essay • Short answer Very short answer
IV	4 (T)	Explain clinical enzymology in various disease conditions	 Clinical Enzymology Isoenzymes – Definition & properties Enzymes of diagnostic importance in Liver Diseases – ALT, AST, ALP,GGT Myocardial infarction – CK, cardiactroponins, AST, LDH Muscle diseases – CK, Aldolase Bone diseases – ALP Prostate cancer – PSA, ACP 		EssayShort answerVery short answer
V	3 (T)	Explain acid base balance, imbalance and its clinical significance	 Acid base maintenance pH – definition, normal value Regulation of blood pH – blood buffer, respiratory & renal ABG – normal values Acid base disorders – types, definition & causes 	 Lecture cum Discussion Explain using charts and slides 	Short answerVery short answer



(Deemed University u/s of UGC Act,1956) **Grade 'A++' Accredited by NAAC**

B.Sc. NURSING CURRICULUM

Unit	Time (Hrs)	Learning Outcomes	Content	Learning	Assessme nt Methods
VI		Describe the metabolism of hemoglobin and its clinical significance	Jaunuice – type, causes, urnie &		Short answer Very short answer
VII	3 (T)	function tests	Organ function tests (biochemical parameters & normal values only) • Renal • Liver • Thyroid	 Lecture cum Discussion Visit to Lab Explain using charts and slides 	Short answerVery short answer
VIII	3 (T)	Illustrate the immunochemistr y	 Immunochemistry Structure & functions of immunoglobulin Investigations & interpretation – ELISA 	 Lecture cum Discussion Explain using charts and slides Demonstration of laboratory tests 	Short answerVery short answer

Note: Few lab hours can be planned for observation and visits (Less than 1 credit, lab hours are not specifiedseparately).



(Deemed University u/s of UGC Act,1956) **Grade 'A++' Accredited by NAAC**

B.Sc. NURSING CURRICULUM

BIBLIOGRAPHY:

- 1. U. Satya Narayan, Essentials of biochemistry, Books & allied (P) Ltd., Kolkata publisher,
- 2. Deb A.C.: Concepts of biochemistry (Theory & Practical). books & allied (P) Ltd. Publisher, Kolkata.
- 3. Deb. A.C. Fundamentals of biochemistry of biochemistry: New central book Ag (P)Ltd.
- 4. Jacob Anthikad, Biochemistry for nurses, Jaypee;
- 5. Gupta. R.C., Multiple choice questions in Biochemistry, Jaypee.



(Deemed University u/s of UGC Act,1956) **Grade 'A++' Accredited by NAAC**

B.Sc. NURSING CURRICULUM

APPLIED NUTRITION AND DIETETICS

PLACEMENT: II SEMESTER

Course	Course/Subject Title	Theory		Lab /Skill Lab		Clinical		Total	
Code	Course/Subject Title	Credits	Hrs	Credits	Hrs	Credits	Hrs	Credits	Hrs
	Applied Nutrition and Dietetics	3	60	-	-	-	-	-	60

DESCRIPTION: The course is designed to assist the students to acquire basic knowledge and understanding of the principles of Nutrition and Dietetics and apply this knowledge in the practice of Nursing.

COMPETENCIES: On completion of the course, the students will be able to

- 1. Identify the importance of nutrition in health and wellness.
- 2. Apply nutrient and dietary modifications in caring patients.
- 3. Explain the principles and practices of Nutrition and Dietetics.
- 4. Identify nutritional needs of different age groups and plan a balanced diet for them.
- 5. Identify the dietary principles for different diseases.
- 6. Plan therapeutic diet for patients suffering from various disease conditions.
- 7. Prepare meals using different methods and cookery rules.



(Deemed University u/s of UGC Act,1956) **Grade 'A++' Accredited by NAAC**

B.Sc. NURSING CURRICULUM

APPLIED NUTRITION & DIETETICS : PROGRAMME OUTCOME AND COURSE OUTCOME MAPPING

Course Outcomes		P01	P02	P03	P04	P05	90d	PO7	PO8	PO9	PO10
CO29	Explains the importance of nutrition for maintaining optimal health at different stages of life.	X									
CO30	Describes the classification, functions, sources and recommended daily allowances of Nutrients						X				
CO31	Plans various therapeutic diet for diseases, nutritional deficiency disorders		X								

			Competency	Integ	ration
Cours	e Outcomes	Units	Level	Vertical	Horizontal
CO29	Explains the importance of nutrition for maintaining optimal health at different stages of life.	I,VII	Knows		
CO30	Describes the classification, functions, sources and recommended daily allowances of Nutrients	II-VI	Knows	Adult health Nsg -I&I Child Health Nsg ,OBG Nsg	Applied Biochemistry
CO31	Plans various therapeutic diet for diseases, nutritional deficiency disorders	VIII- XIII	Knows How	Adult health Nsg -I&I Child Health Nsg, OBG Nsg	



(Deemed University u/s of UGC Act,1956) **Grade 'A++' Accredited by NAAC**

B.Sc. NURSING CURRICULUM

COURSE OUTLINE: T – Theory

Unit	Time	Learning	Content	Teaching/	Assessment		
	(Hrs)	Outcomes		Learning Activities	Methods		
I	2 (T)	Define nutrition and its relationship to Health	Introduction to Nutrition Concepts Definition of Nutrition & Health Malnutrition – Under Nutrition & OverNutrition Role of Nutrition in maintaining health Factors affecting food and nutrition Nutrients: Classification Macro & Micronutrients Organic & Inorganic Energy Yielding & Non-Energy Yielding Food Classification – Food groups	Lecture cum Discussion Charts/Slides	Essay Short answer Very short answer		
II	3 (T)	classification, functions, sources and recommended daily allowances (RDA) of	 Origin Carbohydrates Composition – Starches, sugar andcellulose Recommended Daily Allowance (RDA) Dietary sources Functions Energy Unit of energy – Kcal Basal Metabolic Rate (BMR) Factors affecting BMR 	 Lecture cum Discussion Charts/Slides Models Display of food items 	Essay Short answer Very short answer		
III	3 (T)	Describe the classification, Functions, sources and RDA of proteins.	 Eight essential amino acids Functions Dietary sources Protein requirements – RDA 	 Lecture cum Discussion Charts/Slides Models Display of food items 	EssayShort answerVery short answer		
IV	2 (T)	Describe the classification, Functions, sources and RDA of fats	 Fats Classification – Saturated & unsaturated Calorie value Functions Dietary sources of fats and fatty acids Fat requirements – RDA 	 Lecture cum Discussion Charts/Slides Models Display of fooditems 	EssayShort answer Very short answer		



(Deemed University u/s of UGC Act,1956) **Grade 'A++' Accredited by NAAC**

Unit	Time	Learning	Content	Teaching/	Assessment
	(Hrs)	Outcomes		LearningActivities	Methods
V	3 (T)	Describe the classification, functions, sources and RDA of vitamins	 Vitamins Classification – fat soluble & water soluble Fat soluble – Vitamins A, D, E, and K Water soluble – Thiamine (vitamin B1), Riboflavin (vitamin B2), Nicotinic acid, Pyridoxine (vitamin B6), Pantothenic acid, Folic acid, Vitamin B12, Ascorbic acid (vitamin C) Functions, Dietary Sources & Requirements – RDA of every vitamin 	Lecture cum DiscussionCharts/Slides	EssayShort answerVery short answer
VI	3 (T)	Describe the classification, functions, sources and RDA of minerals	Minerals • Classification – Major minerals (Calcium, phosphorus, sodium, potassium and magnesium) and Traceelements • Functions • Dietary Sources • Requirements – RDA	 Lecture cum Discussion Charts/Slides Models Display of food items 	Short answerVery short answer
VII	7 (T) 8 (L)	Describe and plan balanced diet for different age groups, pregnancy, and lactation	 Balanced diet Definition, principles, steps Food guides – Basic Four Food Groups RDA – Definition, limitations, uses Food Exchange System Calculation of nutritive value of foods Dietary fiber Nutrition across life cycle Meal planning/Menu planning – Definition, principles, steps Infant and Young Child Feeding (IYCF)guidelines – breast feeding, infant foods Diet plan for different age groups – Children, adolescents and elderly Diet in pregnancy – nutritional requirements and balanced diet plan Anemia in pregnancy – diagnosis, 	 Lecture cum Discussion Meal planning Lab session on Preparation of balanced diet for different categories Low cost nutritious dishes 	Short answer Very short answer



(Deemed University u/s of UGC Act,1956) **Grade 'A++' Accredited by NAAC**

Unit	Time (Hrs)	Learning Outcomes	Content	Teaching/ LearningActivities	Assessment Methods
VIII	(T) 6 Classify and describe the common nutritional deficiency disorders and identify nurses' role in assessment, management and prevention		 diet foranemic pregnant women, iron & folic acid supplementation and counseling Nutrition in lactation – nutritional requirements, diet for lactating mothers, complementary feeding/weaning Nutritional deficiency disorders Protein energy malnutrition – magnitude of the problem, causes, classification, signs & symptoms, Severe acute malnutrition (SAM), management & prevention and nurses 'role Childhood obesity – signs & symptoms, assessment, management & prevention and nurses 'role Vitamin deficiency disorders – vitamin A, B, C & D deficiency disorders –causes, signs & symptoms, management & prevention and nurses 'role Mineral deficiency diseases – iron, iodine and calcium deficiencies – causes, signs & symptoms, 	Lecture cum Discussion Charts/Slides Models	• Essay • Short answer • Very short answer
			management & prevention and nurses' role		
IX	4 (T) 7 (L)	Principles of diets in various diseases	 Therapeutic diets Definition, Objectives, Principles Modifications – Consistency, Nutrients, Feeding techniques. Diet in Diseases – Obesity, Diabetes Mellitus, CVD, Underweight, Renal diseases, Hepatic disorders Constipation, Diarrhea, Pre and Post-operative period 	 Lecture cum Discussion Meal planning Lab session on preparation of therapeutic diets 	EssayShort answerVery short answer



(Deemed University u/s of UGC Act,1956)

Grade 'A++' Accredited by NAAC

		Learning	Content	Teaching/	Assessment		
	(Hrs)	Outcomes		Learning	Methods		
				Activities			
X	3 (T)	Describe the rules and preservation of nutrients	Cookery rules and preservation of nutrients Cooking — Methods, Advantages and Disadvantages Preservation of nutrients Measures to prevent loss of nutrients during preparation Safe food handling and Storage of foods Food preservation Food additives and food adulteration Prevention of Food Adulteration Act(PFA) Food standards	• Lecture cum Discussion Charts/Slides	• Essay • Short answer Very short answer		
XI	4	Explain the	Nutrition assessment and	Lecture cum	• Essay		
711	(T)	methods of nutritional assessment and nutrition education	 nutritioneducation Objectives of nutritional assessment Methods of assessment – clinical examination, anthropometry, laboratory & biochemical 	Discussion Demonstration Writing nutritional assessment	Short answerEvaluation of Nutritional		
		Caucation	assessment, assessment of dietary intake including Food frequency questionnaire (FFQ) method • Nutrition education – purposes, principles and methods	report	assessment report		
XII	3 (T)	Describe nutritional problems in India and nutritional programs	 National Nutritional Programs and role of nurse Nutritional problems in India National nutritional policy National nutritional programs – Vitamin A Supplementation, Anemia Mukt Bharat Program, Integrated Child Development Services (ICDS), Mid-day Meal Scheme (MDMS), National Iodine Deficiency Disorders Control Program (NIDDCP), Weekly Iron Folic Acid Supplementation (WIFS) and others as introduced Role of nurse in every program 	Lecture cum Discussion	 Essay Short answer Very short answer 		



(Deemed University u/s of UGC Act,1956) **Grade 'A++' Accredited by NAAC**

XIII	2	Discuss the	Food safety	Guided reading	• Quiz
	(T)	importance of	Definition, Food safety	onrelated acts	• Short
		foodhygiene	considerations & measures		answer
		and food	• Food safety regulatory measures in		
		safety	India		
			– Relevant Acts		
			• Five keys to safer food		
		Explain the	Food storage, food handling and		
		Actsrelated	cooking		
		to food	General principles of food storage		
		safety	of fooditems (ex. milk, meat)		
			• Role of food handlers in food		
			bornediseases		
			• Essential steps in safe cooking		
			practices		



(Deemed University u/s of UGC Act,1956) **Grade 'A++' Accredited by NAAC**

B.Sc. NURSING CURRICULUM

BIBLIOGRAPHY:

- 1. Shubhangi Joshi, *Nutrition and Dietetics*. Tata McGraw Hill publishing company Limited, NewDelhi.
- 2. Dr. M. Swaminathan, *Handbook of Food and Nutrition*, The Bangalore printing and publishing Co.Ltd. (Bangalore press).
- 3. C. Gopalan, B. V. Ramasastri and S.C. Balasubramanian *Nutritive value of Indian Foods*, National Institute of Nutrition, Indian Council of Medical Research, Hyderabad.
- 4. Joshi V.D. Handbook of *Nutrition and Dietetics* Vora medical publications.
- 5. Kusum Gupta (L. C. Guple, Abhishek Gupta) *Food and Nutrition Facts and Figures*, Jaypee brother's Medical publications (P) Ltd., New Delhi, India
- 6. T. K. Indrani, *Nursing Manual of Nutrition and Therapeutic Diet*, Jaypee Brothers medicalpublishers (P) Ltd.,
- 7. Anita Clinical Dietetics and Nutrition,

INTERNAL ASSESSMENT: APPLIED BIOCHEMISTRY & APPLIED NUTRITION & DIETITICS (25 marks)

Item	Marks allotted	Weightage	Marks
Assignment			
Written Assignment			
Record book – Biochemistry (5 marks)	10 marks		
Record Book – Nutrition & Dietetics (5 marks)			
Presentation (2 x 6 marks)	12 marks	40%	10
 Seminar 			
(Biochemistry -1, Nutrition & Dietetics -1)			
Group Project (1x 6 marks)	06 marks		
Cookery – Nutrition			
Attendance	02 marks		
Internal Examination			
First Sessional Exam	30 marks		15
Second Sessional Exam	30 marks	60%	
Total	90 marks	100%	25



(Deemed University u/s of UGC Act,1956) **Grade 'A++' Accredited by NAAC**

B.Sc. NURSING CURRICULUM

UNIVERSITY EXAMINATION: APPLIED BIOCHEMISTRY & APPLIED NUTRITION & DIETITICS

S.No	Assessment	Marks
1.	Section A: Applied Bio chemistry	37 marks
2.	Section B : Applied Nutrition & Dietetics	38 marks
	75 marks	

FINAL ASSESSMENT: APPLIED BIOCHEMISTRY & APPLIED NUTRITION & DIETITICS

S.No	Assessment	Marks
1.	Internal Assessment	25
2.	University Exam - Duration 3 hours	75
	100	



(Deemed University u/s of UGC Act,1956) **Grade 'A++' Accredited by NAAC**

B.Sc. NURSING CURRICULUM

First Semester- B.Sc. NURSING Guidelines for Journal Book Applied Bio chemistry

Topics

1	Investigation and its interpretation related to altered CHO metabolism.
2	Investigation and its interpretation related to altered protein metabolism
3	Investigation and its interpretation related to altered lipid metabolism
4	Investigation and its interpretation related to altered vitamin and minerals
5	Investigation and its interpretation related to altered immunochemistry
6.	Investigations and its interpretation related to altered Acid base Maintenance
7.	Investigations and its interpretation related to altered metabolism of Hemoglobin
8.	Investigations and its interpretation related to altered organ function tests: Renal, Liver, Thyroid
9.	Investigation and interpretation of ELISA
10.	Investigations and its interpretation related to Enzymes of diagnostic importance: Liver diseases, Myocardial Infarction, Muscle diseases, Bone diseases, Prostrate cancer

Applied Nutrition & Dietetics

Topics

- opics	
1.	Classification of Nutrients & Food
2.	Recommended Daily Allowances of CHO, Protein, Fat, Vitamin ,Minerals
3.	Balanced Diet
4.	Food Exchange system
5.	Diet plan for different age groups
6.	Diet in Pregnancy
7.	Nutrition in Lactation
8.	Therapeutic Diet- Obesity, Diabetes Mellitus, Cardiovascular diseases, Underweight,
	Renal, Hepatic disorders, Constipation, diarrhea, Pre & Post-operative Period.
9.	Preservation of nutrients
10.	Prevention of Food Adulteration act



(Deemed University u/s of UGC Act,1956) **Grade 'A++' Accredited by NAAC**

B.Sc. NURSING CURRICULUM

NURSING FOUNDATION - II (including Health Assessment Module)

PLACEMENT: II SEMESTER

Course	Course/Subject Title	Theory		Lab /Skill Lab		Clinical		Total	
Code	Course/Subject Title	Credits	Hrs	Credits	Hrs	Credits	Hrs	Credits	Hrs
	Nursing Foundation II including Health Assessment module	6	120	3	120	4	320	-	560

THEORY: 6 Credits (120 hours)

PRACTICUM: Skill Lab: 3 Credits (120 hours), Clinical: 4 Credits (320 hours)

DESCRIPTION: This course is designed to help novice nursing students develop knowledge and competencies required to provide evidence-based, comprehensive basic nursing care for adult patients, using nursing process approach.

COMPETENCIES: On completion of the course, the students will be able to

- 1. Develop understanding about fundamentals of health assessment and perform health assessment in supervised clinical settings
- 2. Demonstrate fundamental skills of assessment, planning, implementation and evaluation of nursing care using Nursing process approach in supervised clinical settings
- 3. Assess the Nutritional needs of patients and provide relevant care under supervision
- 4. Identify and meet the hygienic needs of patients
- 5. Identify and meet the elimination needs of patient
- 6. Interpret findings of specimen testing applying the knowledge of normal values
- 7. Promote oxygenation based on identified oxygenation needs of patients under supervision
- 8. Review the concept of fluid, electrolyte balance integrating the knowledge of applied physiology
- 9. Apply the knowledge of the principles, routes, effects of administration of medications in administering medication
- 10. Calculate conversions of drugs and dosages within and between systems of measurements
- 11. Demonstrate knowledge and understanding in caring for patients with altered functioning of sense organs and unconsciousness
- 12. Explain loss, death and grief
- 13. Describe sexual development and sexuality
- 14. Identify stressors and stress adaptation modes
- 15. Integrate the knowledge of culture and cultural differences in meeting the spiritual needs
- 16. Explain the introductory concepts relevant to models of health and illness in patient care

*Mandatory Module used in Teaching/Learning:

Health Assessment Module: 40 hours



(Deemed University u/s of UGC Act,1956)

Grade 'A++' Accredited by NAAC

B.Sc. NURSING CURRICULUM

NURSING FOUNDATION -II: PROGRAMME OUTCOME AND COURSE OUTCOME MAPPING

Cours	Course Outcomes			P03	P04	P05	90d	PO7	PO8	PO9	PO10
Nursin	Nursing Foundation II (Theory):										
CO32	Develops skill in health assessment of patients using nursing process & theories approach		X								
CO33	Develops skill in performing nursing procedures to meet nutritional, elimination, hygienic, fluid and electrolyte, sensory and oxygenation needs						Х				
CO34	Applies knowledge of principles of drug administration		X								
CO35	Describes psycho social and care of terminally ill patients needs						X				
Nursin	g Foundation II (Practical):	-								•	
CO36	Performs health assessment of patients		X								
CO37	Implements nursing procedures to meet nutritional, elimination, hygienic, fluid and electrolyte, sensory and oxygenation needs		X								
CO38	Administers drugs orally, topically and parenteral in different routes.						X				



(Deemed University u/s of UGC Act,1956) **Grade 'A++' Accredited by NAAC**

Cours	e Outcomes		Competency	Integra	ation				
		Units	Level	Vertical	Horizontal				
Nursii	Nursing Foundation II (Theory):								
CO32	Develops skill in health assessment of patients using nursing process & theories approach	I,II,XVI	Shows How	Adult health Nursing-I & II					
CO33	Develops skill in performing nursing procedures to meet nutritional, elimination, hygienic, fluid and electrolyte, sensory and oxygenation needs	III-VIII	Shows How	Adult health Nursing-I & II	Applied Nutrition & Dietetics				
CO34	Applies knowledge of principles of drug administration	IX	Shows How	Adult health Nursing-I & II					
CO35	Describes psycho social and care of terminally ill patients needs	X-XV	Shows How						
Nursin	g Foundation II (Practical):								
CO36	Performs health assessment of patients	I,II	Does	Adult health Nursing-I & II					
CO37	Implements nursing procedures to meet nutritional, elimination, hygienic, fluid and electrolyte, sensory and oxygenation needs	III- VIII,X	Does	Adult health Nursing-I & II					
CO38	Administers drugs orally, topically and parenteral in different routes.	IX	Does	Pharmacology					



(Deemed University u/s of UGC Act,1956)

Grade 'A++' Accredited by NAAC

B.Sc. NURSING CURRICULUM

COURSE OUTLINE T – Theory, SL – Skill Lab

Unit	Time (Hrs)	Learning Outcomes	Content	Teaching/ LearningActivities	Assessment Methods
Ι	20 (T)	Describe the	Health Assessment	• Modular	• Essay
	20	purpose and	Interview techniques	Learning	• Short answer
	(SL)	process of	Observation techniques	*Health	 Objective
		health	Purposes of health assessment	Assessment	type
		assessment and	Process of Health assessment	Module	• OSCE
		perform	o Health history	Lecture cum	
		assessment	o Physical examination:	Discussion	
		under	 Methods: Inspection, Palpation, 	 Demonstration 	
		supervised	Percussion, Auscultation,		
		clinical practice	Olfaction		
			Preparation for examination:		
			patient and unit		
			 General assessment 		
			 Assessment of each body system 		
			 Documenting health assessment 		
			findings		
II	13 (T)	Describe	o Assessment	• Lecture	• Essay
	8 (SL)	assessment,	 Collection of Data: 	 Discussion 	 Short answer
		planning,	Types, Sources, Methods	 Demonstration 	 Objective
		implementation	 Organizing, Validating & 	 Supervised 	type
		and evaluation of	Documenting Data	Clinical	 Evaluation
		nursing care	o Nursing Diagnosis	Practice	of care plan
		using Nursing	 Identification of client 		
		process approach	problems, risks and strength		
			Nursing diagnosis statement		
			parts, Types, Formulating,		
			Guidelines for formulating		
			Nursing Diagnosis		
			 NANDA approved diagnoses 		
			 Difference between medical 		
			and nursing diagnosis		
			o Planning		
			 Types of planning 		
			 Establishing Priorities 		
			 Establishing Goals and 		
			Expected Outcomes – Purposes,		
			types, guidelines, Components of		
			goals and outcome statements		



(Deemed University u/s of UGC Act,1956) **Grade 'A++' Accredited by NAAC**

Unit Time	Learning	Content	Teaching/	Assessment
(Hrs)	Outcomes		Learning Activities	Methods
III 5 (T) 5 (SL)	Identify and meet the Nutritional needs of patients	■ Types of Nursing Interventions, Selecting interventions: Protocols and Standing Order ■ Introduction to Nursing Intervention Classification and Nursing Outcome Classification ■ Guidelines for writing care plan ○ Implementation ■ Process of Implementing theplan of care ■ Types of care — Directand Indirect ○ Evaluation Evaluation Process, Documentationand Reporting Nutritional needs ● Importance ● Factors affecting nutritional needs ● Assessment of nutritional status ● Review: special diets — Solid, Liquid, Soft ● Review on therapeutic diets Care of patient with Dysphagia, Anorexia, Nausea, Vomiting ● Meeting Nutritional needs: Principles, equipment, procedure, indications ○ Oral, Enteral: Nasogastric /Orogastric ○ Introduction to other enteral feeds — types, indications, Gastrostomy, Jejunostomy ● Parenteral — TPN (Total ParenteralNutrition)	 Lecture Discussion Demonstration Exercise Supervised Clinical practice 	 Essay Short answer Objective type Evaluation of nutritional assessment & diet planning



(Deemed University u/s of UGC Act,1956) **Grade 'A++' Accredited by NAAC**

IV	5 (T)	Identify	and	Hygiene • Lec	cture	•	Essay
			the needs	• Factors Influencing Hygienic Practice • Dis	monstration	•	Short answer Objective type OSCE



(Deemed University u/s of UGC Act,1956)

Grade 'A++' Accredited by NAAC

	Time (Hrs)	Learning Outcomes	Content	Teaching/ Learning Activities	Assessment Methods
.7	10 (T)	I dentify and mark	 Assessment of Pressure Ulcers using Braden Scale and Norton Scale Pressure ulcers – causes, stages and manifestations, care and prevention Perineal care/Meatal care Oral care, Care of Eyes, Ears and Nose including assistive devices (eye glasses, contact lens, dentures, hearing aid) 		
V	10 (T) 10 (SL)	Identify and meet the elimination needs of patient	 Elimination needs Urinary Elimination Review of Physiology of Urine Elimination, Composition and characteristics of urine Factors Influencing Urination Alteration in Urinary Elimination: Facilitating urine elimination: assessment, types, equipment, procedures and special considerations Providing urinal/bed pan Care of patients with Condom drainage Intermittent Catheterization Indwelling Urinary catheter and urinary drainage Urinary diversions, Bladder irrigation Bowel Elimination Review of Physiology of Bowel Elimination, Composition and characteristics of feces Factors affecting Bowel elimination Alteration in Bowel Elimination Facilitating bowel elimination: Assessment, equipment, procedures Enemas, Suppository Bowel wash Digital Evacuation of impacted feces Care of patients with Ostomies 	• Lecture Discussion Demonstration	 Essay Short answer Objecti vetype OSCE



(Deemed University u/s of UGC Act,1956)

Grade 'A++' Accredited by NAAC

Unit	Time (Hrs)	Learning Outcomes	Content	Teaching/ Learning Activities	Assessme nt Methods
VI	3 (T) 4 (SL)	Explain various types of specimens and identify normal values of tests Develop skill in specimen collection, handling and transport Assess patients for oxygenation needs, promote	o LFT o Lipid/Lipoprotein profile o Serum Glucose – AC, PC, HbA1c o Monitoring Capillary Blood Glucose (Glucometer Random Blood Sugar – GRBS) o Stool Routine Examination o Urine Testing – Albumin, Acetone, pH, Specific Gravity o Urine Culture, Routine, Timed Urine Specimen o Sputum culture Overview of Radiologic & Endoscopic Procedures Oxygenation needs ■ Review of Cardiovascular and Respiratory Physiology ■ Factors affecting respiratory	Lecture Discussion Demonstration • Lecture • Discussion Demonstration &Redemonstration	
			Care of Chestdrainage – principles &		



(Deemed University u/s of UGC Act,1956)

Grade 'A++' Accredited by NAAC

Unit		Learning Outcomes	Content	Teaching/ Learning Activities	Assessment Methods
VIII	5 (T)	Describe	 Pulse Oximetry –Factors affecting measurement of oxygen saturation using pulse oximeter, Interpretation Restorative & continuing care Hydration Coughing techniques Breathing exercises Incentive spirometry Fluid, Electrolyte, and Acid – Base 	• Lecture	Essay
	5 (1) 10 (SL)		Balances Paying of Physiological Pagulation of	• Discussion	Short answer Objective type Problem solving— calculations



(Deemed University u/s of UGC Act,1956)

Grade 'A++' Accredited by NAAC

Unit		Learning	Content	Teaching/	Assessment
	(Hrs)	Outcomes		Learning Activities	Methods
Unit	(Hrs) 20 (T)	Learning Outcomes Explain the principles, routes, effects of administration of medications Calculate conversions of drugs and dosages within and between systems of measurements Administer oral and topical medication and document accurately under supervision	Administration of Medications Introduction – Definition of Medication, Administration of Medication, Drug Nomenclature, Effects of Drugs, Forms of Medications, Purposes, Pharmacodynamics and Pharmacokinetics Factors influencing Medication Action Medication orders and Prescriptions Systems of measurement Medication dose calculation Principles, 10 rights of Medication Administration Errors in Medication administration Routes of administration	Learning Activities Lecture Discussion Demonstration & Re-demonstration	Assessment Methods • Essay • Short answer • Objective type OSCE
			 needles, cannulas, Infusion sets parts, types, sizes Types of vials and ampoules, Preparing Injectable medicines from vials and ampoules Care of equipment: decontamination and disposal of syringes, needles, 		



(Deemed University u/s of UGC Act,1956) **Grade 'A++' Accredited by NAAC**

Unit Time (Hrs)	Learning Outcomes	Content	Teaching/ Learning Activities	Assessment Methods
X 5 (T) 6 (SL)	Provide care to patients with altered functioning of sense organs and unconsciousness in supervised clinical practice	infusion sets O Prevention of Needle-Stick Injuries Topical Administration: Types, purposes, site, equipment, procedure O Application to skin & mucous membrane O Direct application of liquids, Gargle and swabbing the throat Insertion of Drug into body cavity: Suppository/ medicated packing in rectum/vagina Instillations: Ear, Eye, Nasal, Bladder, and Rectal Irrigations: Eye, Ear, Bladder, Vaginal and Rectal Spraying: Nose and throat Inhalation: Nasal, oral, endotracheal/tracheal (steam, oxygen and medications) — purposes, types, equipment, procedure, recording and reporting of medications administered Other Parenteral Routes:Meaning of epidural, intrathecal, intraosseous, intraperitoneal, intra-pleural, intra-arterial Sensory needs Introduction Components of sensory experience — Reception, Perception & Reaction Arousal Mechanism Factors affecting sensory function Assessment of Sensory alterations — sensory deficit, deprivation, overload & sensory poverty Management Promoting meaningful communication (patients with Aphasia, artificial airway & Visual and Hearing impairment)	• Lecture • Discussion Demonstration	 Essay Short answer Objective type



(Deemed University u/s of UGC Act,1956)

Grade 'A++' Accredited by NAAC

Unit	Time (Hrs)	Learning Outcomes	Content	Teaching/ Learning Activities	Assessment Methods
XI	4 (T) 6 (SL)	Explain loss, death and grief	Care of Unconscious Patients Unconsciousness: Definition, causes &risk factors, pathophysiology, stages of Unconsciousness, Clinical Manifestations Assessment and nursing management of patient with unconsciousness, complications Care of Terminally ill, death anddying Loss – Types	LectureDiscussionCase	EssayShort answerObjective type
			 Grief, Bereavement & Mourning Types of Grief responses Manifestations of Grief Factors influencing Loss & Grief Responses Theories of Grief & Loss – Kubler Ross 5 Stages of Dying The R Process model (Rando's) Death – Definition, Meaning, Types (Brain & Circulatory Deaths) Signs of Impending Death 	discussions Deathcare/last office	
			 Dying patient 's Bill of Rights Care of Dying Patient Physiological changes occurring after Death Death Declaration, Certification Autopsy, Embalming Last office/Death Care Counseling & supporting grieving relatives Placing body in the Mortuary Releasing body from Mortuary Overview – Medico-legal Cases, Advance directives, DNI/DNR, 		
XII	3 (T)	Develop basic understanding of self-concept	Organ Donation, Euthanasia PSYCHOSOCIAL NEEDS (A-D) A. Self-concept Introduction Components (Personal Identity, Body Image, Role Performance, Self Esteem) Factors affecting Self Concept Nursing Management	 Lecture Discussion Demonstration Case Discussion/ Roleplay 	EssayShort answerObjective type



(Deemed University u/s of UGC Act,1956)

Grade 'A++' Accredited by NAAC

Unit	Time (Hrs)	Learning Outcomes	Content	Teaching/ LearningActivities	Assessment Methods
XIII	2 (T)	Describe sexual Development and sexuality	 Sexual health Sexual orientation Factors affecting sexuality Prevention of STIs, unwanted pregnancy, avoiding sexual harassment and abuse Dealing with inappropriate sexual behavior 	LectureDiscussion	• Essay Short answer Objective type
XIV	2(T) 4(SL)	Describe Stress and Adaptation	 C. Stress and Adaptation – Introductory concepts Introduction Sources, Effects, Indicators & Types of Stressors Stress Adaptation- General Adaptation Syndrome (GAS), Local Adaptation Syndrome(LAS) Manifestation of Stress- Physical & Psychological Coping Strategies /Mechanisms Stress Management Assist with coping and adaptation Creating therapeutic Environment Recreational and Diversion therapies 	LectureDiscussion	 Essay Short answer Objective type
XV	6(T)	Explain culture and cultural aims Integrate Cultural differences and spiritual needs in providing care to patients under supervision.	 D. Concepts of Cultural Diversity and Spirituality Cultural Diversity Cultural concepts –culture, Subculture, Multicultural, Diversity, Race, Acculturation, Assimilation Transcultural Nursing Cultural competence Providing culturally Responsive Care Spirituality - Concepts-Faith, Hope, Religion, Spirituality, Spiritual Wellbeing Factors affecting Spirituality Spiritual problems in Acute, Chronic, Terminal illness & Near death Experience Dealing with Spiritual Distress 	• Discussion	• Essay • Short answer Objective type



(Deemed University u/s of UGC Act,1956) **Grade 'A++' Accredited by NAAC**

XVI	6 (T)	Explain the significance of nursing theories	 Nursing Theories: Introduction Meaning & Definition, Purposes, Types of theories with examples, Overview of selected nursing theories – Nightingale, Orem, 	Lecture Discussion	Essay Short answer Objective type
			Roy Use of theories in nursing practice		



(Deemed University u/s of UGC Act,1956) **Grade 'A++' Accredited by NAAC**

B.Sc. NURSING CURRICULUM

CLINICAL PRACTICUM

Clinical: 4 Credits (320 hours)

PRACT|ICE COMPETENCIES: On completion of the course, the student will be able to

- 1. Perform health assessment of each body system
- 2. Develop skills in assessment, planning, implementation and evaluation of nursing care using Nursing process approach
- 3. Identify and meet the Nutritional needs of patients
- 4. Implement basic nursing techniques in meeting hygienic needs of patients
- 5. Plan and Implement care to meet the elimination needs of patient
- 6. Develop skills in instructing and collecting samples for investigation.
- 7. Perform simple lab tests and analyze & interpret common diagnostic values
- 8. Identify patients with impaired oxygenation and demonstrate skill in caring for patients with impaired oxygenation
- 9. Identify and demonstrate skill in caring for patients with fluid, electrolyte and acid base imbalances
- 10. Assess, plan, implement & evaluate the basic care needs of patients with altered functioning of sense organs and unconsciousness
- 11. Care for terminally ill and dying patient

SKILL LAB

Use of Mannequins and Simulators

S.No.	Competencies	Mode of Teaching
1.	Health Assessment	Standardized Patient
2.	Nutritional Assessment	Standardized Patient
3.	Sponge bath, oral hygiene, perineal care	Mannequin
4.	Nasogastric tube feeding	Trainer/ Simulator
5.	Providing bed pan & urinal	Mannequin
6.	Catheter care	Catheterization Trainer
7.	Bowel wash, enema, insertion of suppository	Simulator/ Mannequin
8.	Oxygen administration – face mask, venture mask, nasal prongs	Mannequin
9.	Administration of medication through Parenteral route – IM, SC, ID, IV	IM injection trainer, ID injection trainer, IV arm (Trainer)
10.	Last Office	Mannequin



(Deemed University u/s of UGC Act,1956) **Grade 'A++' Accredited by NAAC**

B.Sc. NURSING CURRICULUM

CLINICAL POSTINGS – General Medical/Surgical Wards (16 weeks × 20 hours per week= 320hours)

Clinical Unit	Duration (Weeks)	Learning Outcomes	Procedural Competencies/ Clinical Skills (Supervised Clinical Practice)	Clinical Requirements	Assessment Methods
General Medical/ Surgical wards	3	Perform health assessment of eachbody system	 Health Assessment Nursing/Health history taking Perform physical examination: General Body systems Use various methods of physical examination – Inspection, Palpation, Percussion, Auscultation, olfaction Identification of system wise deviations Documentation of findings 	History Taking – 2 Physical examination -2	Assessment of clinical skills using checklist OSCE
	1	Develop skills in assessment, planning, implementation andevaluation of nursing care using Nursing process approach	 The Nursing Process Prepare Nursing care plan for the patient based on the given case scenario 	Nursing process –1	• Evaluation of Nursing process with criteria
	2	Identify and meetthe Nutritional needs of patients Implement basic nursing techniques in meeting hygienic needs of patients	Nutritional needs, Elimination needs& Diagnostic testing Nutritional needs Nutritional Assessment Preparation of Nasogastrictube feed Nasogastric tube feeding Hygiene Care of Skin & Hair: Sponge Bath/ Bed bath Care of pressure points &back massage Pressure sore risk	Nutritional Assessment & Clinical Presentation – 1 Pressure sore assessment – 1	Assessment of clinical skills using checklist • OSCE



(Deemed University u/s of UGC Act,1956) **Grade 'A' Accredited by NAAC**

Clinical	Duration	Learning	Procedural Competencies/	Clinical	Assessment
Unit	(Weeks)	Outcomes	Clinical Skills (Supervised	Requirements	Methods
			Clinical Practice)		
			Assessment using		
			Braden/Norton scale		
			– Hair wash		
			 Pediculosis treatment 		
			Oral Hygiene Perineal		
			Hygiene & Catheter care		
	2		Elimination needs	• Clinical	• Assessment
		Plan and	Providing	Presentation	of clinical
		Implement care	– Urinal	on Care of	skills using
		tomeet the	– Bedpan	patient with	checklist
		elimination needs	Insertion of Suppository	Constipation	OSCE
		of patient	• Enema	- 1	
			Urinary Catheter care		
			Care of urinary drainage		
		Develop skills in	Diagnostic testing	Lab values –	
		instructing and	Specimen Collection	inter-pretation	
		collecting samples	o Urine routine and culture	inter-pretation	
		for investigation.	o Stool routine		
			o Sputum Culture		
		Danfourn ainmle lab	 Perform simple Lab Tests 		
		Perform simple lab	using reagent strips		
		tests and analyze & interpret common	o Urine – Glucose, Albumin,		
		interpret common	Acetone, pH, Specific gravity		
		ulagilostic values	• Blood – GRBS Monitoring		



(Deemed University u/s of UGC Act,1956) **Grade 'A++' Accredited by NAAC**

Clinic al Unit	(Weeks)	Learning Outcomes	Clinical Skills (Supervised Clinical Practice)	Clinical Requirements	Assessment Methods
	3	with impaired oxygenation and	Oxygenation needs, Fluid, Electrolyte, and Acid – Base Balances Oxygenation needs Oxygenation needs Oxygenation needs Oxygenation needs Oxygenation needs Nasal Prongs Face Mask/Venturi Mask Steam inhalation Chest Physiotherapy Deep Breathing & Coughing Exercises Oral Suctioning Fluid, Electrolyte, and Acid – Base Balances Maintaining intake output		 Assessment of clinical skills using checklist OSCE
		Identify and demonstrateskill in caring for patients with fluid, electrolyte and acid – base imbalances	 chart Identify & report complications of IV therapy Observe Blood & Blood Component therapy Identify & Report Complications of Blood & Blood Component therapy 		 Assessment of clinical skills using checklist OSCE
	3	Explain the	Administration of Medications Calculate Drug Dosages Preparation of lotions & solutions		Assessment of clinical skills using checklist OSCE
		Subcutaneous, Intramuscular, Intra Venous Topical, inhalation	 Intramuscular Instillations Eye, Ear, Nose –instillation of medicated drops, nasal sprays, irrigations 		



(Deemed University u/s of UGC Act,1956) **Grade 'A++' Accredited by NAAC**

B.Sc. NURSING CURRICULUM

2	implement&	Sensory Needs and Care of Unconscious patients, Care of Terminally ill,	 Nursing rounds on care of 	 Assessment of clinical skills using
		death and dying	patient with	checklist
	patients with altered functioning of sense organs and unconsciousness	Sensory Needs and Care of Unconscious patients Assessment of Level of Consciousness using	altered sensorium	• OSCE
	Care for terminally illand dying patients	GlasgowComa Scale Terminally ill, death and dying Death Care		 Assessment of clinical skills using checklist

INTERNAL ASSESSMENT: NURSING FOUNDATION II THEORY (25 marks)

Item	Marks allotted	Weightage	Marks
Assignment			
Written Assignment			
Term Paper-	10 marks		
Concept Map-1			
Presentation (2 x 6 marks)	12 marks	40%	10
• Seminar-1			
• Role Play -1			
Group Project (1x 6 marks)	06 marks		
Mandatory module: Health	10 marks		
Assessment			
Attendance	02 marks		
Internal Examination			
First Sessional Exam	30 marks		15
Second Sessional Exam	20 montes	60%	
Second Sessional Exam	30 marks	00%	
Total	100 marks	100%	25

INTERNAL ASSESSMENT: NURSING FOUNDATION II THEORY (25 marks)

S.No	Assessment	Marks
1.	Internal Assessment (Sem I +Sem II) 25+25/2	25
2.	University Exam - Duration 3 hours	75
	100	



(Deemed University u/s of UGC Act,1956) **Grade 'A++' Accredited by NAAC**

B.Sc. NURSING CURRICULUM

INTERNAL ASSESSMENT: NURSING FOUNDATION II PRACTICAL

Item	Marks allotted	Weightage	Marks
Assignment			
Clinical Assignment			
Nursing Care Plan-2	10 marks		
Continuous Clinical Performance Evaluation Medical ward -1	10 marks		10
Surgical ward -1		40%	
End of posting OSCE	05 marks		
Completion of Procedure & Clinical Requirements			
	03 marks		
Attendance	02 marks		
Internal Examination			
OSCE - 10 marks	30 marks		15
• DOPS - 20 marks		60%	
Total	60 marks	100%	25

FINAL ASSESSMENT: NURSING FOUNDATION II PRACTICAL

S.No	Assessment	Marks		
1.	Internal Assessment (Sem I +Sem II) 25+25= 50	50		
2.	University Exam - Duration 3 hours	50		
	Grand Total			



(Deemed University u/s of UGC Act,1956) **Grade 'A' Accredited by NAAC**

B.Sc. NURSING CURRICULUM

NURSING FOUNDATION II _END OF POSTING OSCE

Exa	miner I	Examiner II			
Station I Station II		Station IV	Station V		
Manned	Un manned	Manned	Un manned		
Station	Station	Station	Station		
5 minutes	5 minutes	5 minutes	5 minutes		
(3 marks)	(2 marks)	(3 marks)	(2 marks)		

Duration: 20 minutes OSCE: 10 marks

OSCE Bank for Nursing Foundation II Practical

Station Number	Type of Station	Skill
1.	Manned	Hand washing
2.	Manned	Bandaging
3.	Unmanned	Therapeutic positioning
4.	Manned	Use of PPE
5.	Unmanned	Bio medical Waste management –Method of Disposal
6.	Unmanned	Identification of equipment or article
7.	Unmanned	Identification of Pulse site
8.	Unmanned	Identification of pressure points
9.	Unmanned	Documentation of Incident Report/Procedure
10.	Unmanned	Documentation of characteristics of Pain
11.	Manned	Nasogastric tube feeding
12.	Manned	Oxygen administration
13.	Manned	Administration of Medication through Intramuscular Route
14.	Manned	Administration of Medication through Intra dermal Route
15.	Manned	Administration of Medication through Intravenous Route
16.	Manned	Administration of Medication through Subcutaneous Route
17.	Unmanned	Setting up Equipment tray for Nursing care Procedure
18.	Unmanned	Drug Dose Calculation
19.	Unmanned	Assessment of Level of Consciousness –Glasgow coma scale
20.	Manned	Basic CPR



(Deemed University u/s of UGC Act,1956) **Grade 'A' Accredited by NAAC**

B.Sc. NURSING CURRICULUM

Directly Observed Practical in Clinical Setting (DOP)

S.No	Procedure
1	Vital Signs
2	Health Assessment
3	Care of Pressure Points
4	Hygienic care
5	Nebulization
6	Steam Inhalation
7	Oxygen administration



(Deemed University u/s of UGC Act,1956)

Grade 'A' Accredited by NAAC

B.Sc. NURSING CURRICULUM

HEALTH/NURSING INFORMATICS AND TECHNOLOGY

PLACEMENT: II SEMESTER

Course Code	Course/Subject Title	Theory		Lab /Skill Lab		Clinical		Total	
	· ·	Credits	Hrs	Credits	Hrs	Credits	Hrs	Credits	Hrs
	Health/Nursing Informatics& Technology	2	40	1	40	-	-	-	80

DESCRIPTION: This course is designed to equip novice nursing students with knowledge and skills necessary to deliver efficient informatics-led health care services.

COMPETENCIES: On completion of the course, the students will be able to

- 1. Develop a basic understanding of computer application in patient care and nursing practice.
- 2. Apply the knowledge of computer and information technology in patient care and nursing education, practice, administration and research.
- 3. Describe the principles of health informatics and its use in developing efficient healthcare.
- 4. Demonstrate the use of information system in healthcare for patient care and utilization of nursing data.
- 5. Demonstrate the knowledge of using Electronic Health Records (EHR) system in clinical practice.
- 6. Apply the knowledge of interoperability standards in clinical setting.
- 7. Apply the knowledge of information and communication technology in public health promotion.
- 8. Utilize the functionalities of Nursing Information System (NIS) system in nursing.
- 9. Demonstrate the skills of using data in management of health care.
- 10. Apply the knowledge of the principles of digital ethical and legal issues in clinical practice.
- 11. Utilize evidence-based practices in informatics and technology for providing quality patient care.
- 12. Update and utilize evidence-based practices in nursing education, administration, and practice.



(Deemed University u/s of UGC Act,1956) **Grade 'A++' Accredited by NAAC**

B.Sc. NURSING CURRICULUM

HEALTH/NURSING INFORMATICS AND TECHNOLOGY : PROGRAMME OUTCOME AND COURSE OUTCOME MAPPING

Course Outcomes		P01	P02	PO3	P04	PO5	90d	PO7	PO8	PO9	PO10
CO39	Describes computer applications in patient care delivery system				X						
CO40	Demonstrates skills in hospital information system and Nursing Information system.				X						

Course Outcomes			Competency	Integration		
		Units	Level	Vertical	Horizontal	
CO39	Describes computer applications in patient care delivery system	I,II,III,IV,V,VI	Shows			
CO40	Demonstrates skills in hospital information system and Nursing Information system.	VII,VIII,IX,X	Shows How			



(Deemed University u/s of UGC Act,1956) **Grade 'A++' Accredited by NAAC**

B.Sc. NURSING CURRICULUM

COURSE OUTLINE T – Theory, P/L – Lab

Unit	Time (Hrs)	Learning Outcomes	Content	Teaching/ Learning Activities	Assessment Methods
I	T 10 P/L 15	importance of	Introduction to computer applications for patient care delivery system and nursing practice • Use of computers in teaching, learning, research and nursingpractice	 Lecture Discussion Practice session Supervised clinical practiceon EHR use Participate in data analysis using Statistical package with statistician 	(T)Short answerObjective typeVisit reportsAssessment of assignments
		Demonstrate the use of computer and technology in patientcare, nursing education, practice, administration and research.	 Windows, MS office: Word, Excel, Power Point Internet Literature search Statistical packages Hospital management information system 	Visit to hospitals with different hospital management systems	(P)Assessment of skills using checklist
П	T-4 P-5	Describe the principles of health informatics Explain the ways data, knowledge and information can be used for effective healthcare	Principles of Health Informatics • Health informatics – needs, objectives and limitations • Use of data, informationand knowledge for more effective healthcare and better health	 Lecture Discussion Practical session Work in groups with health informatics team in a hospital to extract nursing data and prepare a report 	 (T) Essay Short answer Objective type questions Assessment of report
III	T-3 P-5	Describe the concepts of information system in health Demonstrate the use of health information system in hospital setting		 Lecture Discussion Demonstration Practical session Work in groups with nurse leaders to understand the Hospital information system 	(T)EssayShort answerObjective type



(Deemed University u/s of UGC Act,1956) **Grade 'A' Accredited by NAAC**

Unit	nit Time (Hrs)		Learning Outcomes	Content	Teaching/ Learning Activities	Assessment Methods
	T	P/L				
IV	4	4	Explain the use of electronic health records in nursing practice Describe the latest trend in electronic health records standards and interoperability	Shared Care & Electronic HealthRecords • Challenges of capturing rich patient histories in a computable form Latest global developments and standards to enable lifelong electronic health records to be integrated from disparate systems.	 Lecture Discussion Practice on Simulated EHR system Practical session Visit to health informatics department of a hospital to understand the use of EHR in nursing practice Prepare a report on current EHR standards in Indian setting 	(T)EssayShort answerObjectivetype(P)Assessment of skills using checklist
V	3		Describe the advantages and limitations of health informatics in maintaining patient safety and risk management	Patient Safety & Clinical Risk Relationship between patient safety and informatics Function and application of the risk management process	LectureDiscussion	(T)EssayShort answerObjective type
VI	3	6	Explain the importance of knowledge managemen t Describe the standardized languages used in health informatics	Clinical Knowledge & Decision Making • Role of knowledge management in improving decision-making in both the clinical and policy contexts • Systematized Nomenclature of Medicine, Clinical Terms, SNOMED CT to ICD-10-CM Map, standardized nursing terminologies (NANDA, NOC),Omaha system.	 Lecture Discussion Demonstration Practical session Work in groups to prepare a report on standardized languages used in health informatics. Visit health informatics department to understand the standardized languages used in hospital setting 	(T)EssayShort answerObjective type



(Deemed University u/s of UGC Act, 1956)

Grade 'A ++' Accredited by NAAC

B.Sc. NURSING CURRICULUM

Unit	Time (Hrs)		Learning Outcomes	Content	Teaching/ Learning Activities	Assessment Methods
	` ′	P/L	-			
VII	3		communication technology in patientcare Explain the application of public health	Health: Patients and the Internet • Use of information and communication technology to improve or enable personal and public healthcare Introduction to public health informatics and role of nurses	Lecture Discussion Demonstration	EssayShort answerObjective typePractical exam
VIII	3	5	healthcare data in	Using Information in Healthcare Management Components of Nursing Information system(NIS) Evaluation, analysis and presentation of healthcare data to inform decisions in the management of health-care organizations	 Lecture Discussion Demonstration on simulated NIS software Visit to health informatics department of the hospital to understand use of healthcare data in decision making 	(T)EssayShort answerObjective type
IX	4		ethical and legal issues in healthcare informatics Explains the ethical and legal issues related to	Information Law & Governance in Clinical Practice • Ethical-legal issues pertaining to healthcare information in contemporary clinical practice Ethical-legal issues related to digital health applied to nursing	LectureDiscussionCase discussionRole play	(T)EssayShort answerObjective type
X	3			Healthcare Quality & Evidence Based Practice • Use of scientific evidence in improving the quality of healthcare and technical and professional informatics standards	 Lecture Discussion Case study	(T)EssayShort answerObjective type

Skills

- Utilize computer in improving various aspects of nursing practice.
- Use technology in patient care and professional advancement.
- Use data in professional development and efficient patient care.
- Use information system in providing quality patient care.
- Use the information system to extract nursing data.
- Develop skill in conducting literature review.



(Deemed University u/s of UGC Act,1956)

Grade 'A ++' Accredited by NAAC

B.Sc. NURSING CURRICULUM

INTERNAL ASSESSMENT: HEALTH/NURSING INFORMATICS AND TECHNOLOGY

Item	Marks allotted	Weightage	Marks
Assignment	1		
Written Assignment -2 x 5			
• Term Paper-1	10 marks		
Concept Map-1	10 marks	40%	10
Presentation (2 x 6 marks) Seminar -2	12 marks		
Group Project Report (1x 6 marks)	06 marks		
Attendance	02 marks		
Internal Examination			
First Sessional Exam	30 marks		15
Second Sessional Exam	30 marks	60%	
Total	90 marks	100%	25

FINAL ASSESSMENT: HEALTH/NURSING INFORMATICS AND TECHNOLOGY

S.No	S.No Assessment					
1.	Internal Assessment	25				
2.	End Semester College Exam	25				
	Grand Total	50				



(Deemed University u/s of UGC Act,1956) Grade 'A ++' Accredited by NAAC B.Sc. NURSING CURRICULUM

THIRD SEMESTER



(Deemed University u/s of UGC Act,1956) Grade 'A ++' Accredited by NAAC B.Sc. NURSING CURRICULUM

Credit Distribution in Third Semester of B.Sc. NursingProgramme

Course Code	Course/Subject Title	Lecture (L)	Lab /Skill Lab (SL)	Practical (P)	Total Credit (C)
MICR 201	Applied Microbiology and Infection Control including Safety	2	1	-	3
PHAR (I) 205	Pharmacology I	1	-	-	1
PATH (I) 210	Pathology I	1	-	-	1
N-AHN (I)215	Adult Health Nursing I with integrated pathophysiology including BCLS module	7	1	6	14
SSCC (I) 220	Self-study/Co-curricular	-	-	-	-
ТОТ	ral .	11	2	6	19

Third Semester Hours Distribution per Week

		H	lours Per we	ek		Total
Course Code	Course/Subject Title	Lecture (L)	Lab /Skill Lab (SL)	Practical (P)	Hours Per Week	Hours 20 week
MICR 201	Applied Microbiology and Infection Control including Safety	2	2	-	4	80
PHAR (I) 205	Pharmacology I	1	-	-	1	20
PATH (I) 210	Pathology I	1	-	-	1	20
N-AHN (I)215	Adult Health Nursing I with integrated pathophysiology including BCLS module	7	2	24	33	660
SSCC (I) 220	Self-study/Co-curricular	1	-	-	1	20
ТО	TAL	11	4	24	40	800



(Deemed University u/s of UGC Act,1956)
Grade 'A ++' Accredited by NAAC
B.Sc. NURSING CURRICULUM

APPLIED MICROBIOLOGY AND INFECTION CONTROL INCLUDING SAFETY

PLACEMENT: III SEMESTER

Course Code	Course/Subject Title	Lecture (L)	Lab /Skill Lab (SL)	Practical (P)	Total Credit (C)
MICR 201	Applied Microbiology & Infection Control including Safety	2	1	1	3

DESCRIPTION: This course is designed to enable students to acquire understanding of fundamentals of Microbiology, compare and contrast different microbes and comprehend the means of transmission and control of spread by various microorganisms. It also provides opportunities for practicing infection control measures in hospital and community settings.

COMPETENCIES: On completion of the course, the students will be able to:

- 1. Identify the ubiquity and diversity of microorganisms in the human body and the environment.
- 2. Classify and explain the morphology and growth of microbes.
- 3. Identify various types of microorganisms.
- 4. Explore mechanisms by which microorganisms cause disease.
- 5. Develop understanding of how the human immune system counteracts infection by specific and non-specific mechanisms.
- 6. Apply the principles of preparation and use of vaccines in immunization.
- 7. Identify the contribution of the microbiologist and the microbiology laboratory to the diagnosis of infection



(Deemed University u/s of UGC Act,1956)

Grade 'A ++' Accredited by NAAC

B.Sc. NURSING CURRICULUM

APPLIED MICROBIOLOGY AND INFECTION CONTROL INCLUDING SAFETY: :PROGRAMME OUTCOME AND COURSE OUTCOME MAPPING

	P01	PO2	PO3	PO4	PO5	PO6	PO7	PO8	PO9	PO1	
CO 41	Explains importance, classification, morphology of Microbes.	×	×								
CO 42	Describes the characteristics of Pathogenic organism.	×	×								
CO 43	Explains the Immunity & Immunization Programme against various diseases	×						×			

		Units	Competency	Ir	Integration		
Course	Course Outcomes		Level	Vertical	Horizontal		
CO 41	Explains importance, classification, morphology of Microbes.	I, II	Knows	Adult Health Nursing II Pathology II	Adult Health Nursing I Pathology I		
CO 42	Describes the characteristics of Pathogenic organism.	III	Knows		Adult Health Nursing I Pathology I		
CO 43	Explains the Immunity & Immunization Programme against various diseases	IV	Knows	Community Health Nursing Child Health Nursing	G,		



(Deemed University u/s of UGC Act,1956) Grade 'A ++' Accredited by NAAC **B.Sc. NURSING CURRICULUM**

COURSE OUTLINE: Section A: APPLIED MICROBIOLOGY

T – Theory, L/E – Lab/Experiential Learning							
Unit	Time	Learning	Content	Teaching	Assessment		
	(Hrs)	Outcomes	Testana des attanta	/ Learning Activities	Methods		
I	T-3	Explain concepts and Principles of microbiology and its Importance in nursing	 Introduction: Importance and relevance to nursing Historical perspective Concepts and terminology Principles of microbiology 	Discussion	• Short answer Objective type		
II	T-10 L/E -10	Describe structure, classification morphology and growth of bacteria Identify Microorganisms	General characteristics of Microbes: Structure and classification of Microbes Morphological types Size and form of bacteria Motility Colonization Growth and nutrition of microbes Temperature Moisture Blood and body fluids Laboratory methods for Identification of Microorganisms Types of Staining — simple, differential (Gram's, AFB), special —capsular Staining (negative), spore, LPCB, KOH mount. Culture and media preparation — solid and liquid. Types of media — semi synthetic, synthetic, enriched, enrichment, selective and differential media. Pure culture techniques — tube dilution, pour, spread, streak plate. Anaerobic cultivation of bacteria	Lecture cum Discussion Demonstration Experiential Learning through visual	Short answer Objec tive type		



(Deemed University u/s of UGC Act,1956)

Grade 'A ++' Accredited by NAAC

Unit	Time (Hrs)	Learning Outcomes	Content	Teaching /Learning Activities	Assessment Methods
III	T-4 L/E-6	Describe the different disease producing organisms	 Pathogenic organisms Micro-organisms: Cocci gram positive and gram negative; Bacilli – gram positive and gram negative Viruses Fungi: Superficial and Deep mycoses Parasites Rodents & Vectors Characteristics, Source, portal of entry, transmission of infection, Identification of disease producing microorganisms 	Lecture cum Discussion Demonstration Experiential learning through visual	• Short answer Objective type
IV	T-3 L/E-4	Explain the concepts of immunity, hyper sensitivity & immunization	Immunity -Immunity: Types, classification - Antigen and antibody reaction, Hypersensitivity reactions - Serological tests - Immunoglobulin's: Structure, types & properties - Vaccines: Types & classification, storage and Hypersensitivity reactions - Serological tests - Immunoglobulin's: Structure, types & properties - Vaccines: Types & properties - Vaccines: Types & properties - Vaccines: Types & classification, storage and handling, cold chain, Immunization for various diseases Immunization Schedule	Lecture Discussion Demonstration Visit to observe vaccine storage Clinical practice	Short answer Objective type Visit report



(Deemed University u/s of UGC Act,1956)
Grade 'A ++' Accredited by NAAC
B.Sc. NURSING CURRICULUM

SECTION B: INFECTION CONTROL INCLUDING SAFETY

THEORY: 20 hours

PRACTICAL/LAB: 20 hours (Lab/Experiential Learning – L/E)

DESCRIPTION:

This course is designed to help students to acquire knowledge and develop competencies required for fundamental patient safety and infection control in delivering patient care. It also focuses on identifying patient safety indicators, preventing and managing hospital acquired infections, and in following universal precautions.

COMPETENCIES: The students will be able to:

 Develop knowledge and understanding of Hospital acquired Infections (HAI) and effective practices for prevention.

2. Integrate the knowledge of isolation (Barrier and reverse barrier) techniques in implementing various precautions.

- 3. Demonstrate and practice steps in Hand washing and appropriate use of different types of PPE.
- 4. Illustrate various disinfection and sterilization methods and techniques.
- Demonstrate knowledge and skill in specimen collection, handling and transport to optimize the diagnosis for treatment.
- 6. Incorporate the principles and guidelines of Bio Medical waste management.
- 7. Apply the principles of Antibiotic stewardship in performing the nurses' role.
- 8. Identify patient safety indicators and perform the role of nurse in the patient safety audit process.
- 9. Apply the knowledge of International Patient Safety Goals (IPSG) in the patient care settings.
- 10. Identify employee safety indicators and risk of occupational hazards.
- 11. Develop understanding of the various safety protocols and adhere to those protocols



(Deemed University u/s of UGC Act,1956)

Grade 'A ++' Accredited by NAAC

B.Sc. NURSING CURRICULUM

SECTION B: INFECTION CONTROL INCLUDING SAFETY

: PROGRAMME OUTCOME AND COURSE OUTCOME MAPPING

	Course Outcomes				P04	P05	P06	P07	PO8	P09	P01
CO 44	Explains Hospital Associated Infections, Disinfection, sterilization, Antibiotic Stewardship & Specimen Collection	×	×								
CO 45	Demonstrates Universal standard Precautions & Biomedical Waste Management	×	×								
CO 46	Describes patient safety in health care Organization	×		×							

			Competency	Integration	
Course	Course Outcomes		Level	Vertical	Horizontal
CO 44	Explains Hospital Associated Infections, Disinfection, sterilization, Antibiotic Stewardship & Specimen Collection Demonstrates Universal standard Precautions & Biomedical Waste Management	I,IV,V VII, II, III, VI	Knows How Does	Adult Health Nursing II Child Health Nursing-I &II Community Health Nursing-I &II	Adult Health Nursing I
CO 46	Describes patient safety in health care Organization	VIII, IX, X, XI	Does	Mental Health Nursing-I & II OBG Nursing I& II	



(Deemed University u/s of UGC Act,1956)

Grade 'A ++' Accredited by NAAC

Unit	Time (Hrs)	Learning Outcomes	Content	Teaching /Learning Activities	Assessment Methods
I	T-2 P2(E)	Summarize the evidence based and effective patient care practices for the preventionof common healthcare associated infections in the healthcare	HAI (Hospital acquired Infection) • Hospital acquired infection • Bundle approach -Prevention of Urinary Tract Infection (UTI) -Prevention of Surgical Site Infection (SSI) -Prevention of Ventilator Associated events (VAE) -Prevention of Central Line Associated Blood Stream Infection (CLABSI) -Surveillance of HAI — Infection control team & Infection control committee	Lecture & Discussion Experiential learning	Knowledge assessment MCQ Short answer
II	T-3 L-4	Demonstrate appropriate use of different types of PPEs and the critical use of risk assessment	Isolation Precautions & use of Personal Protective Equipment (PPE) -Types of isolation system, standard precaution and transmission-based precautions (Direct Contact, Droplet, Indirect) -Epidemiology & Infection prevention—CDC guidelines Effective use of PPE	Lecture Demonstration Redemonstration	Performance assessment OSCE



(Deemed University u/s of UGC Act,1956)

Grade 'A ++' Accredited by NAAC

B.Sc. NURSING CURRICULUM

Unit	Time (Hrs)	Learning Outcomes	Content	Teaching /Learning Activities	Assessment Methods
III	T-1 L-2	Demonstrate the hand hygiene practice and its effectiveness on infection control	 Hand Hygiene Types of Hand hygiene. Hand washing and use of alcoholhand rub Moments of Hand Hygiene WHO hand hygiene promotion 	a Lactura	Performance assessment Short answer
IV	E-2	Illustrates disinfection and sterilization in the healthcare setting	 Disinfection and sterilization Definitions Types of disinfection and sterilization Environment cleaning Equipment Cleaning Guides on use of disinfectants Spaulding's principle 	Lecture Discussion Experiential learning through visit	Short answer Objective type
V	T-1	Illustrate on what, when, how, why specimens are collected to optimize the diagnosis for treatment and management	 Specimen Collection (Review) Principle of specimen collection Types of specimens Collection techniques and special considerations Appropriate containers Transportation of the sample Staff precautions in handling specimens 	Discussion	 Knowledge evaluation Quiz Performance assessment Checklist



(Deemed University u/s of UGC Act,1956)

Grade 'A ++' Accredited by NAAC

B.Sc. NURSING CURRICULUM

Unit	Time (Hrs)	Learning Outcomes	Content	Teaching /Learning Activities	Assessment Methods
VI	T-2 E-2	Explain on Bio Medical waste management & laundry management	BMW (Bio Medical Waste Management) Laundry management process and infection control and prevention • Waste management process and infection prevention • Staff precautions • Laundry management Country ordinance and BMW National guidelines 2017: Segregation of wastes, Colour coded waste containers, waste collection & storage, Packaging & labeling, Transportation	Discussion Demonstration Experiential learning through visit	 Knowledge assessment by short answers, objective type Performance assessment
VII	T-2	Explain in detail about Antibiotic stewardship, AMR Describe MRSA/ MDRO And its prevention	 Antibiotic stewardship Importance of Antibiotic Stewardship Anti-Microbial Resistance Prevention of MRSA, MDRO in healthcare setting 	 Lecture Discussion Written assignment –Recent AMR (Antimicrobial resistance) guidelines 	 Short answer Objective type Assessment of assignment



(Deemed University u/s of UGC Act,1956)

Grade 'A ++' Accredited by NAAC

Unit	Time (Hrs)	Learning Outcomes	Content	Teaching /Learning Activities	Assessment Methods
VIII	T-3 L/E-5	Enlist the patient safety indicators followed in a health care organization and the role ofnurse in the patient safety audit process Captures and analyzes incidents and events for quality improvement	 Patient Safety Indicators Care of Vulnerable patients Prevention of Iatrogenic injury Care of lines, drains and tubing's Restrain policy and care – Physical and Chemical Blood & blood transfusion policy Prevention of IV Complication Prevention of Fall Prevention of DVT Shifting and transporting of patients Surgical safety Care coordination event related to medication reconciliation and administration Prevention of HAI Documentation Incidents and adverse Events Capturing of incidents RCA (Root Cause Analysis) CAPA (Corrective and Preventive Action) Report writing 	Lecture Demonstration Experiential learning Lecture Role play Inquiry Based Learning	Knowledge assessment Performance assessment Checklist/ OSCE Knowledge assessment Short answer Objective type



(Deemed University u/s of UGC Act,1956)

Grade 'A ++' Accredited by NAAC

Unit	Time (Hrs)	Learning Outcomes	Content	Teaching /Learning Activities	Assessment Methods
IX	T-1	Enumerate IPSG and application of the goals in the patient care settings	 IPSG (International Patient safety Goals) Identify patient correctly Improve effective communication Improve safety of High Alert medication Ensure safe surgery Reduce the risk of health care associated infection Reduce the risk of patient harm resulting from falls Reduce the harm associated with clinical alarm system 	Lecture Role play	Objective type
X	T-2 L/E-3	Enumerate the various safety protocols and its applications	 Safety protocol 5S (Sort, Set in order, Shine, Standardize, Sustain) Radiation safety Laser safety Fire safety Types and classification of fire Fire alarms Firefighting equipment HAZMAT (Hazardous Materials)safety Types of spill Spillage management MSDS (Material Safety Data Sheets) Environmental safety Risk assessment Aspect impact analysis Maintenance of Temp and Humidity (Department wise) Audits Emergency Codes Role of Nurse in times of 	• Lecture Demonstrati on/ Experiential learning	Mock drills Post tests Checklist



(Deemed University u/s of UGC Act,1956)

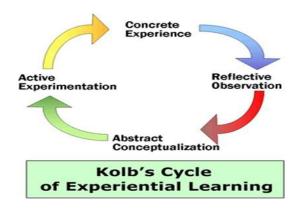
Grade 'A ++' Accredited by NAAC

B.Sc. NURSING CURRICULUM

Unit	Time (Hrs)	Learning Outcomes	Content	Teaching /Learning Activities	Assessment Methods
XI	T-2	Explain importance of employee safety indicators	Employee Safety Indicators -Vaccination -Needle stick injuries (NSI) prevention -Fall prevention -Radiation safety -Annual health check Healthcare Worker Immunization Program and management of occupational exposure -Occupational health ordinance -Vaccination program for healthcare staff • Needle stick injuries and prevention and post exposure prophylaxis	Lecture Discussion Lecture method Journal review	Knowledge assessment by short answers, objective type Short answer

Experiential Learning:

Experiential Learning is the process by which knowledge is created through the process of experience in the clinical field. Knowledge results from the combinations of grasping transforming experience (Kolb 1974) The Experiential learning cycle begins with an experience that the student has had, followed by an opportunity to reflect on that experience. Then students may conceptualize and draw conclusions about what they experienced and observed, leading to future actions in which the students experiment with different behaviors. This begins the new cycle as the students have new experiences based on their experimentation. These steps may occur in nearly and order as the learning progresses. As the need of the learner, the concrete components and conceptual components can be in different order as they may require a variety of cognitive and affective behaviors.





(Deemed University u/s of UGC Act,1956)
Grade 'A ++' Accredited by NAAC
B.Sc. NURSING CURRICULUM

INTERNAL ASSESSMENT: APPLIED MICROBIOLOGY AND INFECTION CONTROL INCLUDING SAFETY (25 marks)

Item	Marks allotted	Weightage	Marks
Assignment			
Written Assignment -2 X 5 Journal Book -1 Concept Map -1	10 marks		
Concept Map -1		40%	10
Presentation (2 x 6 marks) Seminar -2	12 marks		
Group Project (1x 6 marks) Preparation of Learning Resource Material	06 marks		
Attendance	02 marks		
Internal Examination			
First Sessional Exam	30 marks		15
Second Sessional Exam	30 marks	60%	
Total	90 marks	100%	25

UNIVERSITY EXAMINATION: APPLIED MICROBIOLOGY AND INFECTION CONTROL INCLUDING SAFETY

S.No	Assessment	Marks
1.	Applied Microbiology and Infection Control	75 marks
	Including Safety	

FINAL ASSESSMENT: APPLIED MICROBIOLOGY AND INFECTION CONTROL INCLUDING SAFETY

S.No	Assessment	Marks			
1.	Internal Assessment	25			
2.	University Exam - Duration 3 hours	75			
	Grand Total				



(Deemed University u/s of UGC Act,1956)

Grade 'A ++' Accredited by NAAC

B.Sc. NURSING CURRICULUM

PHARMACOLOGY - I

PLACEMENT: III SEMESTER

Course Code	Course/Subject Title	Lecture (L)	Lab /Skill Lab (SL)	Practical(P)	Total Credit (C)
PHAR I (205)	Pharmacology I	1	-	-	1

DESCRIPTION:

This course is designed to enable students to acquire understanding of Pharmacodynamics,

Pharmacokinetics, principles of therapeutics and nursing implications.

COMPETENCIES:

On completion of the course, the students will be able to

- 1. Describe pharmacodynamics and pharmacokinetics.
- 2. Review the principles of drug calculation and administration.
- 3. Explain the commonly used antiseptics and disinfectants.
- 4. Describe the pharmacology of drugs acting on the GI system.
- 5. Describe the pharmacology of drugs acting on the respiratory system.
- 6. Describe drugs used in the treatment of cardiovascular and blood disorders.
- 7. Explain the drugs used in the treatment of endocrine system disorders.
- 8. Describe the drugs acting on skin and drugs used to treat communicable diseases.



(Deemed University u/s of UGC Act,1956)
Grade 'A ++' Accredited by NAAC
B.Sc. NURSING CURRICULUM

PHARMACOLOGY - I

: PROGRAMME OUTCOME AND COURSE OUTCOME MAPPING

Course	Course Outcomes			P03	P04	PO5	PO6	PO7	PO8	PO9	PO10
CO 47	Explains Pharmacodynamics, Pharmacokinetics & classification of drug	×									
CO48	Describes common antibiotics, drugs used for communicable diseases and nurses responsibilities.		×	×							
CO49	Describes the drugs used in Gastrointestinal, respiratory, cardiovascular endocrine & Integumentary system disorders & nurses responsibilities		×				×				

			Competency	Integra	ation
Course Outcomes		Units	Level	Vertical	Horizontal
CO 47	Explains Pharmacodynamics, Pharmacokinetics & classification of drug	I	Knows	Adult Health Nursing II Child Health	Adult Health Nursing -I
CO48	Describes common antibiotics, drugs used for communicable diseases and nurses responsibilities.	II, VIII	Knows How	Community Health Nursing-I &II	-1
CO49	Describes the drugs used in Gastrointestinal, respiratory, cardiovascular endocrine & Integumentary system disorders & nurses responsibilities	III, IV, V, VI, VII	Knows How	Mental Health Nursing-I & II OBG Nursing I& II	



(Deemed University u/s of UGC Act,1956)

Grade 'A ++' Accredited by NAAC

B.Sc. NURSING CURRICULUM

COURSE OUT LINE

T-Theory

Unit	Time (Hrs)	Learning Outcomes	Content	Teaching /Learning Activities	Assessment Methods
I	3 (T)	Describe Pharmacodynamics, Pharmacokinetics, Classification, principles of administration of drugs	Introduction to Pharmacology Definitions & Branches Nature & Sources of drugs Dosage Forms and Routes of drug administration Terminology used Classification, Abbreviations, Prescription, Drug Calculation, Weights and Measures Pharmacodynamics: Actions, Drug Antagonism, Synergism, Tolerance, Receptors, Therapeutic, adverse, toxiceffects, pharmacovigilance Pharmacokinetics: Absorption, Bioavailability, Distribution, Metabolism, Interaction, Excretion Review: Principles of drug administration andtreatment individualization o Factors affecting dose, route etc. Indian Pharmacopoeia: Legal Issues, Drug Laws, Schedule Drugs Rational Use of Drugs Principles of Therapeutics	J Lecture cum Discussion Guided reading and written assignment on schedule K drugs	Objective type Assessment of assignments



(Deemed University u/s of UGC Act,1956)

Grade 'A ++' Accredited by NAAC

B.Sc. NURSING CURRICULUM

Unit	Time (Hrs)	Learning Outcomes	Content	Teaching /Learning Activities	Assessment Methods
П	1 (T)	Describe antiseptics, and disinfectant & nurse's responsibilities	Pharmacology of commonly used antiseptics and disinfectants Antiseptics and Disinfectants Composition, action, dosage, route, Indications, contraindications, Drug interactions, side effects, Adverse effects, toxicity and role ofnurse	 Lecture cum Discussion Drug study/ presentation 	Short answer Objective type
Ш	2 (T)	Describe drugs acting on gastro- intestinal system & nurse's responsibilities	 Drugs acting on G.I. system Pharmacology of commonly used drugs Emetics and Antiemetics Laxatives and Purgatives Antacids and antipeptic ulcer drugs Anti-diarrhoeals – Fluid and electrolyte therapy, Furazolidone, dicyclomine Composition, action, dosage, route, indications, contraindications, drug interactions, side effects, adverse effects, toxicity and role of nurse 	Lecture cum Discussion Drug study/ presentation	Short answer Objective type
IV	2 (T)	Describe drugs acting on respiratory system & nurse's responsibilities	Drugs acting on respiratory system • Pharmacology of commonly used • Antiasthmatics — Bronchodilators(Salbutamol inhalers) • Decongestants • Expectorants, Antitussives and Mucolytics • Broncho-constrictors and Antihistamines Composition, action, dosage, route, indications, contraindications, drug interactions, side effects, adverse effects toxicity and role of nurse	Lecture cum Discussion Drug study/ presentation	Short answer Objective type



(Deemed University u/s of UGC Act,1956)

Grade 'A ++' Accredited by NAAC

B.Sc. NURSING CURRICULUM

Unit	Time (Hrs)	Learning Outcomes	Content	Teaching /Learning Activities	Assessment Methods
V	4 (T)	Describe drugs used on cardio-vascular system& nurse's responsibilities	Drugs used in treatment of Cardiovascular system and blooddisorders • Haematinics, & treatment of anemiaand antiadrenergics • Cholinergic and anticholinergic • Adrenergic Drugs for CHF & vasodilators • Antianginals • Antiarrhythmics • Antihypertensives • Coagulants & Anticoagulants • Antiplatelets & thrombolytics • Hypolipidemics • Plasma expanders & treatment of shock • Drugs used to treat blood disorders Composition, action, dosage, route, indications, contraindications, drug interactions, side effects, adverse effects, toxicity and role of nurse	• Lecture cum Discussion Drug study/ presentation	• Short answer Objective type
VI	2 (T)	Describe the drugs used in treatment of endocrine system disorders	Drugs used in treatment of endocrine system disorders Insulin & oral hypoglycemics Thyroid and anti-thyroid drugs Steroids oCorticosteroids oAnabolic steroids Calcitonin, parathormone, vitamin D3,calcium metabolism O Calcium salts	Lecture cum Discussion Drug study/ presentation	Short answer Objective type



(Deemed University u/s of UGC Act,1956)

Unit	Time (Hrs)	Learning Outcomes	Content	Teaching /Learning Activities	Assessment Methods
VII	1 (T)	Describe drugs used in skin diseases & nurse's responsibilities	Drugs used in treatment of integumentary system • Antihistaminics and antipruritics	Lecture cum Discussion Drug study/ presentation	Short answer Objective type
			Topical applications for skin-Benzylbenzoate, Gamma BHC, Clotrimazole, Miconazole, Silver Sulphadiazine (burns) Composition, action, dosage, route, indications, contraindications, drug interactions, side effects, adverse effects toxicity and role of nurse		



(Deemed University u/s of UGC Act,1956)

Grade 'A ++' Accredited by NAAC

B.Sc. NURSING CURRICULUM

PATHOLOGY - I

PLACEMENT: III SEMESTER

Course Code	Course/Subject Title	Lecture(L)	Lab /Skill Lab (SL)	Practical (P)	Total Credit (C)
PATH I (210)	PATHOLOGY I	1	-	-	1

DESCRIPTION:

This course is designed to enable students to acquire knowledge of pathology of various disease conditions, understanding of genetics, its role in causation and management of defects and diseases and to apply this knowledge in practice of nursing.

COMPETENCIES: On completion of the course, the students will be able to

- 1. Apply the knowledge of pathology in understanding the deviations from normal to abnormal pathology.
- 2. Rationalize the various laboratory investigations in diagnosing pathological disorders.
- 3. Demonstrate the understanding of the methods of collection of blood, body cavity fluids, urine and feces for various tests.
- 4. Apply the knowledge of genetics in understanding the various pathological disorders.
- 5. Appreciate the various manifestations in patients with diagnosed genetic abnormalities.
- 6. Rationalize the specific diagnostic tests in the detection of genetic abnormalities.
- 7. Demonstrate the understanding of various services related to genetics.



(Deemed University u/s of UGC Act,1956) **Grade 'A ++' Accredited by NAAC**

B.Sc. NURSING CURRICULUM

PATHOLOGY - I

: PROGRAMME OUTCOME AND COURSE OUTCOME MAPPING

Course (Course Outcomes			P03	P04	PO5	P06	PO7	PO8	PO9	PO10
CO 50	Describes common terms and pathological deviations in structure and Function of body system.	×	×								
CO51	Illustrates pathological changes in disease conditions of Gastrointestinal, Respiratory, and cardiovascular, Liver, Gallbladder, Pancreas, Skeletal, blood and Endocrine disorders.		×	×							

	Course Outcomes		Course Outcomes Units Competency		Integration		
			Level	Vertical	Horizontal		
CO 50	Describes common terms and pathological deviations in structure and Function of body system.	I	Knows	Adult Health Nursing II Child Health Nursing-I &II	Adult Health Nursing -I		
CO51	Illustrates pathological changes in disease conditions of Gastrointestinal, Respiratory, and cardiovascular, Liver, Gallbladder, Pancreas, Skeletal, blood and Endocrine disorders.	II, III	Knows How	Community Health Nursing-I &II Mental Health Nursing-I & II			



(Deemed University u/s of UGC Act,1956)

Grade 'A ++' Accredited by NAAC

B.Sc. NURSING CURRICULUM

COURSE OUT LINE

T-Theory

Unit	Time (Hrs)	Learning Outcomes	Content	Teaching /Learning Activities	Assessment Methods
I	8 (T)		Introduction Importance of the study of pathology Definition of terms in pathology Cell injury: Etiology, pathogenesis of reversible and irreversible cell injury, Necrosis, Gangrene Cellular adaptations: Atrophy, Hypertrophy, Hyperplasia, Metaplasia, Dysplasia, Apoptosis Inflammation: Acute inflammation (Vascular and Cellularevents, systemic effects of acute inflammation) Chronic inflammation (Granulomatous inflammation, systemic effects of chronic inflammation) Wound healing Neoplasia: Nomenclature, Normal and Cancer cell, Benign and malignant tumors, Carcinoma in situ, Tumor metastasis: general mechanism, routes of spread and examples of each route Circulatory disturbances: Thrombosis, embolism, shock Disturbance of body fluids and electrolytes: Edema, Transudates and	• Lecture • Discussion • Explain using slides Explain with clinical scenarios	• Short answer Objective type



(Deemed University u/s of UGC Act,1956)

Unit	Time (Hrs)	Learning Outcomes	Content	Teaching /Learning	Assessment Methods
II	5 (T)	Explain pathological changes in disease conditions of various systems	Special Pathology Pathological changes in disease conditions ofselected systems: 1. Respiratory system • Pulmonary infections: Pneumonia, Lung abscess, pulmonary tuberculosis • Chronic Obstructive Pulmonary Disease: Chronic bronchitis, Emphysema, Bronchial Asthma, Bronchiectasis • Tumors of Lungs 2. Cardio-vascular system • Atherosclerosis • Ischemia and Infarction. • Rheumatic Heart Disease • Infective Endocarditis Gastro Intestinal tract • Peptic ulcer disease (Gastric and Duodenalulcer) • Gastritis-H Pylori infection • Oral mucosa: Oral Leukoplakia, Squamouscell carcinoma • Esophageal cancer • Gastric cancer • Intestinal: Typhoid ulcer, Inflammatory Bowel Disease (Crohn's disease and Ulcerative colitis), Colorectal cancer 4. Liver, Gall Bladder and Pancreas • Liver: Hepatitis, Amoebic Liver abscess, Cirrhosis of Liver • Gall bladder: Cholecystitis. • Pancreas: Pancreatitis • Tumors of liver, Gall bladder and Pancreas 5. Skeletal system • Bone: Bone healing,	• Lecture • Discussion • Explain using slides, X-rays and scans Visit to pathology lab, endoscopy unit and OT	• Short answer Objective type



(Deemed University u/s of UGC Act,1956)

Grade 'A ++' Accredited by NAAC

B.Sc. NURSING CURRICULUM

Unit	Time (Hrs)	Learning Outcomes	Content	Teaching /Learning Activities	Assessment Methods
			 Osteoporosis, Osteomyelitis, Tumors Joints: Arthritis - Rheumatoid arthritis and Osteoarthritis Endocrine system Diabetes Mellitus Goitre Carcinoma thyroid 		
III	7 (T)	Describe various laboratory tests in assessment and monitoring of disease conditions	Hematological tests for the diagnosis of blood disorders • Blood tests: Hemoglobin, White cell and platelet counts, PCV, ESR • Coagulation tests: Bleeding time (BT), Prothrombin time (PT), Activated Partial Prothrombin Time (APTT) • Blood chemistry • Blood grouping and cross matching • Blood components • Plasmapheresis • Transfusion reactions Note: Few lab hours can be planned for observation and visits (Less than 1 credit, lab hours are not specified separately)	Lecture Discussion Visit to clinical lab, biochemistry lab and blood bank	• Short answer Objective type



(Deemed University u/s of UGC Act,1956)
Grade 'A ++' Accredited by NAAC
B.Sc. NURSING CURRICULUM

INTERNAL ASSESSMENT PHARMACOLOGY AND PATHOLOGY I (25 marks)

Item	Marks allotted	Weightage	Marks
Assignment			
Written Assignments (2 x 5 marks)			
Pharmacology -1 (Schedule K Drugs)	10 marks		
Pathology-I (Hematological tests for the diagnosis of	10 marks	40 %	
blood disorder)			
Presentation (2 x6 marks)			
Pharmacology -2 (Drug Presentation)	12 marks		
			10 marks
Group project-(1 x 6 marks)			
Pathology – E - learning Module on pathological	6 marks		
changes in disease conditions	o marks		
Attendance	2 marks		
Internal Examination	•	•	
First Sessional Exam	30 marks	60%	15
Second Sessional Exam	30 marks		
Total	90marks	100%	25



(Deemed University u/s of UGC Act,1956)

Grade 'A ++' Accredited by NAAC

B.Sc. NURSING CURRICULUM

ADULT HEALTH NURSING - I WITH INTEGRATED PATHOPHYSIOLOGY (including BCLS module)

PLACEMENT: III SEMESTER

Course Code	Course/Subject Title	Lecture (L)	Lab/Skill Lab (SL)	Practical (P)	Total Credit (C)
	Adult Health Nursing - I With				
	Integrated Pathophysiology	7	1	6	14
	(including BCLS module)				

DESCRIPTION:

This course is designed to equip the students to review and apply their knowledge of Anatomy, Physiology, Biochemistry and Behavioral sciences in caring for adult patients with Medical/Surgical disorders using nursing process approach and critical thinking. It also intends to develop competencies required for assessment, diagnosis, treatment, nursing management, and supportive/palliative care to patients with various Medical Surgical disorders.

COMPETENCIES: On completion of Medical Surgical Nursing I course, students will be able to

- 1. Explain the etiology, pathophysiology, manifestations, diagnostic studies, treatments and complications of common medical and surgical disorders.
- 2. Perform complete health assessment to establish a data base for providing quality patient care and integrate the knowledge of anatomy, physiology and diagnostic tests in the process of data collection.
- 3. Identify nursing diagnoses, list them according to priority and formulate nursing care plan.
- 4. Perform nursing procedures skillfully and apply scientific principles while giving comprehensive nursing care to patients.
- 5. Integrate knowledge of pathology, nutrition and pharmacology in caring for patients experiencing various medical and surgical disorders.
- 6. Identify common diagnostic measures related to the health problems with emphasis on nursing assessment and responsibilities.
- 7. Demonstrate skill in assisting/performing diagnostic and therapeutic procedures.
- 8. Demonstrate competencies/skills to patients undergoing treatment for medical surgical disorders.
- 9. Identify the drugs used in treating patients with medical surgical conditions.
- 10. Plan and give relevant individual and group education on significant medical surgical topics.
- 11. Maintain safe environment for patients and the health care personnel in the hospital.
- 12. Integrate evidence-based information while giving nursing care to patients



(Deemed University u/s of UGC Act,1956)

Grade 'A ++' Accredited by NAAC

B.Sc. NURSING CURRICULUM

ADULT HEALTH NURSING - I WITH INTEGRATED PATHOPHYSIOLOGY (including BCLS module): PROGRAMME OUTCOME AND COURSE OUTCOME MAPPING

	MAPPING										
Course	Outcomes	P01	P02	PO3	PO4	P05	PO6	PO7	PO8	PO9	PO10
Theory											
CO 59	Describes nursing management of common signs and symptoms & medical & surgical asepsis.	×					×				
CO 60	Explains Pre, Intra & Post-operative care.	×	×								
CO61	Describes nursing management of hospitalized patients with respiratory, digestive, cardiovascular & blood disorders.	×					×				
CO 62	Describes nursing management of hospitalized patients with endocrine, integumentary, musculoskeletal disorders & communicable diseases.	×					×				
	Practical										
CO 63	Demonstrates skill in providing parenteral administration of medication.		×				×				
CO64	Demonstrates skill in Pre, Intra & Post-operative patient care.		×				×				
CO 65	Demonstrates competency in management of patient with respiratory, digestive, cardiovascular, blood endocrine, integumentary, musculoskeletal disorders & Communicable diseases, disorders.		×								
CO 66	Demonstrate Skill In Providing Basic Life Support.		×	×			×				



(Deemed University u/s of UGC Act,1956)

Grade 'A ++' Accredited by NAAC

B.Sc. NURSING CURRICULUM

			Competency	Integr	ation
Course C	Outcomes	Units	Level	Vertical	Horizontal
	Theory				
CO 59	Describes nursing management of common signs and symptoms & medical & surgical asepsis.	I,III	Knows		Pharmacology I & Pathology I
CO 60	Explains Pre, Intra & Post-operative care.	II	Shows		Applied
CO61	Describes nursing management of hospitalized patients with respiratory, digestive, cardiovascular & blood disorders.	IV, V, VI, VII	Knows How		Microbiology & Infection Control Including Safety
CO 62	Describes nursing management of hospitalized patients with endocrine, integumentary, musculoskeletal disorders & communicable diseases.	VIII, IX, X, XI	Knows How	Adult Health Nursing II	Pharmacology I & Pathology I
Practical					
CO 63	Demonstrates skill in providing parenteral administration of medication.		Does	Adult Health Nursing II	
CO64	Demonstrates skill in Pre, Intra & Post-operative patient care.		Does	Nursing II	Applied Microbiology & Infection Contro Including Safety
CO 65	Demonstrates competency in management of patient with respiratory, digestive, cardiovascular, blood endocrine, integumentary, musculoskeletal disorders & Communicable diseases, disorders.		Does	Adult Health Nursing II	Pharmacology I & Pathology I
CO 66	Demonstrate Skill In Providing Basic Life Support.		Does	Adult Health Nursing II	



(Deemed University u/s of UGC Act,1956)

Grade 'A ++' Accredited by NAAC

O				$\sim J$	- 11
B.Sc.	NURS	SING (CURR	ICU	JLUM

Unit	Time (Hrs)	Learning Outcomes	Content	Teaching /Learning Activities	Assessment Methods
I	6 (T) 4 (L/SL)	Narrate the evolution of medical surgical nursing Apply nursing process in caring for patients with medical surgical problems Execute the role of a nurse in various medical surgical setting Develop skills in assessment and care of wound Develop competency in	 Introduction Evolution and trends of medical and surgical nursing International classification of diseases Roles and responsibility of a nursein medical and surgical settings Outpatient department In-patient unit Intensive care unit Introduction to medical and surgical asepsis Inflammation, infection Wound healing – stages, influencing factors Wound care and dressing technique Care of surgical patient pre-operative post-operative Alternative therapies used in caring for patients with Medical Surgical 	Lecture cum discussion Demonstratio n & Practice session Role play Visit to outpatient department, in patient and intensive care unit	Short Answer OSCE
II	15 (T) 4 (L/S L	providing pre and postoperative care Explain organizational set up of the operating theatre Differentiate the role of scrub nurse and circulating nurse Describe the different positioning for various surgeries Apply principles ofasepsis in handling the sterile equipment Demonstrate skill in scrubbing procedures Demonstrate skill in assessing the	Intraoperative Care Organization and physical set up of theoperation theatre Classification O.T Design Staffing Members of the OT team Duties and responsibilities of the nursein OT Position and draping for common surgical procedures Instruments, sutures and suture materials, equipment for common surgical procedures Disinfection and sterilization of equipment Preparation of sets for common surgical procedures Scrubbing procedures — Gowning, masking and gloving Monitoring the patient during the procedure	Lecture cum Discussion Demonstration, Practice session, and Case Discussion Visit to Receiving bay	Caring for patient intra operatively Submit a list of disinfectant s used for instruments with the action and precaution



(Deemed University u/s of UGC Act,1956)

Grade 'A ++' Accredited by NAAC

B.Sc. NURSING CURRICULUM

Unit	Time (Hrs)	Learning Outcomes	Content	Teaching /Learning Activities	Assessment Methods
III	6 (T) 4 (L/SL)	Patient and document accurately the surgical safety checklist Develop skill in assisting with selected surgeries Explain the types, functions, and nursing considerations for different types of anaesthesia Identify the signs and symptoms of shock and	Maintenance of the therapeutic environment in OT • Assisting in major and minor operation, handling specimen • Prevention of accidents and hazards in OT • Anesthesia – types, methods of administration, effects and stages, equipment & drugs Legal aspects Nursing care of patients with common signs and symptoms and	• Lecture, discussion, Demonstration	• Short answer • MCQ
		electrolyte imbalances Develop skills in managing fluid and electrolyte imbalances Perform pain assessment and plans for the nursing management	managementFluid and electrolyte imbalance	Case discussion	Case report
IV	18 (T) 4 (L)	Demonstrate skill in respiratory assessment Differentiates different breath sounds and lists the indications Explain the etiology,	Nursing Management of patients with respiratory problems • Review of anatomy and physiology of respiratory system • Nursing Assessment — history taking, physical assessment and diagnostic tests • Common respiratory problems: Upper respiratory tract	 Lecture, discussion, Demonstration Practice session Case presentation Visit to PFT Lab 	EssayShort answer OSCE



(Deemed University u/s of UGC Act,1956)

Grade 'A ++' Accredited by NAAC

B.Sc. NURSING CURRICULUM

Unit	Time (Hrs)	Learning Outcomes	Content	Teaching /Learning Activities	Assessment Methods
		pathophysiology, clinical manifestations, diagnostic tests, and medical, surgical, nutritional, and Nursing management of common respiratory problems Describe the health behaviour to be adopted in preventing respiratory illnesses	 infections Chronic obstructive pulmonary diseases Pleural effusion, Empyema Bronchiectasis Pneumonia Lung abscess Cyst and tumors Chest Injuries Acute respiratory distress syndrome Pulmonary embolism Health behaviours to prevent respiratory illness 		
V	16 (T) 5 (L)	Explain the etiology, pathophysiology, clinical manifestations, diagnostic tests, and medical, surgical, nutritional, and nursing managementof gastrointestinal disorders Demonstrate skill in gastrointestinal assessment Prepare patient for upper and lower gastrointestinal investigations Demonstrate skill in gastric decompression, gavage, and stoma care	Nursing Management of patients with disorders of digestive system Review of anatomy and physiology of GI system Nursing assessment — History and physical assessment GI investigations Common GI disorders: Oral cavity: lips, gums and teeth GI: Bleeding, Infections, Inflammation, tumors, Obstruction, Perforation & Peritonitis Peptic & duodenal ulcer, Mal-absorption, Appendicitis, Hernias Hemorrhoids, fissures, Fistulas Pancreas: inflammation, cysts, and tumors Liver: inflammation, cysts, abscess, cirrhosis, portal hypertension, hepatic failure, tumors OGall bladder: inflammation, Cholelithiasis, tumors Gastric decompression, gavage and stoma care, different feeding techniques	Lecture, Discussion Demonstration, Role play Problem Based Learning Visit to stoma clinic	Short answer Quiz OSCE



(Deemed University u/s of UGC Act,1956)

Unit	Time (Hrs)	Learning Outcomes	Content	Teaching /Learning Activities	Assessment Methods
		Demonstrate skill in different feeding techniques	Alternative therapies, drugs used in treatment of disorders of digestive system		
VI	20 (T) 5 (L)	Explain the etiology, pathophysiology, clinical manifestations, diagnostic tests, and medical, surgical, nutritional, and nursing management of cardiovascular disorders Demonstrate skill in cardiovascular assessment Prepare patient for invasive and non-invasive cardiac procedures Demonstrate skill in monitoring and interpreting clinical signs related to cardiac disorders Complete BLS/BCLS module	Nursing Management of patients with cardiovascular problems Review of anatomy and physiology of cardiovascular system Nursing Assessment: History and Physical assessment Invasive & noninvasive cardiac procedures Disorders of vascular system- Hypertension, arteriosclerosis, Raynaud's disease, aneurysm and peripheralvascular disorders Coronary artery diseases: coronary atherosclerosis, Anginapectoris, myocardial infarction Valvular disorders: congenital and acquired Rheumatic heart disease: pericarditis, myocarditis, endocarditis, cardiomyopathies Cardiac dysrhythmias, heart block Congestive heart failure, corpul monale, pulmonary edema, cardiogenic shock, cardiactamponade Cardiopulmonary arrest	 Lecture, discussion Demonstration Practice session Case Discussion Health education Drug Book/ presentationn Completion of BCLS Module	Care plan Drug record BLS/ BCLS evaluation



(Deemed University u/s of UGC Act,1956)

Unit	Time (Hrs)	Learning Outcomes	Content	Teaching /Learning Activities	Assessment Methods
VII	7 (T) 3 (L)	Explain the etiology, pathophysiology, clinical manifestations, diagnostic tests, and medical, surgical, nutritional, and nursing managementof hematological disorders Interpret blood reports Prepare and provides health education on blood donation	 Nursing assessment: history, physical assessment & Diagnostic tests Anemia, Polycythemia Bleeding Disorders: clotting factor defects andplatelets defects, thalassemia, leukemia, leukopenia, agranulocytosis, 	• Field visit to bloodbank Counseling	Interpretation of blood reportsVisit report
VII	8 (T) 2 (L)	Explain the etiology, pathophysiology, clinical manifestations, diagnostic tests, medical, surgical, nutritional, and nursing management of endocrine disorders Demonstrate skill in assessment of endocrine organ dysfunction Prepare and provides health education on diabetic diet Demonstrate skill in insulin administration	Lymphomas, myelomas Nursing management of patients with disorders of endocrine system Review of anatomy and physiology of endocrine system Nursing Assessment — History and Physical assessment Disorders of thyroid and Parathyroid, Adrenal and Pituitary(Hyper, Hypo, tumors) Diabetes mellitus	Lecture, discussion, demonstration Practice session Case Discussion Health education	Prepare health education on self-administration of insulin Submits a diabetic diet plan



(Deemed University u/s of UGC Act,1956)

Unit	Time (Hrs)	Learning Outcomes	Content	Teaching /Learning Activities	Assessment Methods
IX	8 (T) 2 (L)	Explain the etiology, pathophysiology, clinical manifestations, diagnostic tests, and medical, surgical, nutritional, and nursing management of disorders of integumentary system Demonstrate skill in integumentary assessment Demonstrate skill in medicated bath Prepare and provide health education on skin care	Nursing management of patients with disorders of Integumentary system Review of anatomy and physiology of skin Nursing Assessment: History and Physical assessment Infection and infestations; Dermatitis Dermatoses; infectious and Noninfectious Acne, Allergies, Eczema & Pemphigus Psoriasis, Malignant melanoma, Alopecia Special therapies, alternative therapies Drugs used in treatment of disorders of integumentary system	Lecture, discussion Demonstration Practice session Case Discussion	Drug report Preparation of Home care plan
X	16 (T) 4 (L)	Explain the etiology, pathophysiology, clinical manifestations, diagnostic tests, and medical, surgical, nutritional, and nursing management of musculoskeletal disorders	Nursing management of patients with musculoskeletalproblems • Review of Anatomy and physiology of the musculoskeletal system • Nursing Assessment: History and physical assessment, diagnostic tests Musculoskeletal trauma: Dislocation, fracture, sprain, strain,	 Lecture/ Discussion Demonstration Case Discussion Health education 	Nursing care plan Prepare health teaching on care of patient with cast



(Deemed University u/s of UGC Act,1956)

Unit	Time (Hrs)	Learning Outcomes	Content	Teaching /Learning Activities	Assessment Methods
XI	20 (T) 3 (L)	Demonstrate skill inmusculoskeletal assessment Prepare patient for radiological and non- radiological investigations of musculoskeletal system Demonstrate skill incrutch walking and splinting Demonstrate skill in care of patient with replacement surgeries Prepare and provide health education on bone healing Explain the etiology, pathophysiology, clinical	contusion, amputation • Musculoskeletal infections and tumors: Osteomyelitis, benign and malignant tumour • Orthopedic modalities: Cast, splint, traction, crutch walking • Musculoskeletal inflammation: Bursitis, synovitis, arthritis • Special therapies, alternative therapies • Metabolic bone disorder: Osteoporosis, osteomalacia and Paget's disease • Spinal column defects and deformities – tumor, prolapsedinter vertebral disc,Pott's spine • Rehabilitation, prosthesis Replacement surgeries Nursing management of Patients with Communicablediseases • Overview of infectious	• Lecture, discussion, demonstration • Practice session	Prepares and submits protocol on various isolation
		manifestations, diagnostic tests, and medical, surgical, nutritional, and nursing management of patients with communicable diseases Demonstrate skill inbarrier and reverse barrier techniques Demonstrate skill in execution of different isolation protocols	diseases, the infectious process Nursing Assessment:History and Physical assessment, Diagnostic tests Tuberculosis, Diarrhoeal diseases, hepatitis A- E, Typhoid, Herpes, chickenpox, Smallpox, Measles, Mumps, Influenza, Meningitis, Gas gangrene, Leprosy, Dengue, Plague, Malaria, Chikungunya, swine flu, Filariasis, Diphtheria, Pertussis, Tetanus, Poliomyelitis COVID-19 Special infection control measures: Notification, Isolation, Quarantine, Immunization	Case Discussion/ seminar Health education Drug Book/ presen tation Refer TB Control& Management module	techniques



(Deemed University u/s of UGC Act,1956)

Grade 'A ++' Accredited by NAAC

B.Sc. NURSING CURRICULUM

CLINICAL PRACTICUM

CLINICAL PRACTICUM: 6 Credits (480 hours) -18 weeks × 27 hours

PRACTICE COMPETENCIES: On completion of the clinical practicum, the students will be able to apply nursing process and critical thinking in delivering holistic nursing care including rehabilitation to the adult patients undergoing surgery, with shock and fluid and electrolyte imbalance and with selected medical & surgical conditions i.e., Gastrointestinal, Respiratory, Endocrine, Orthopedic, Dermatology and Cardiovascular disorders.

The students will be competent to:

- 1. Utilize the nursing process in providing care to the sick adults in the hospital:
- 2. Perform complete health assessment to establish a data base for providing quality patient care.
- 3. Integrate the knowledge of diagnostic tests in the process of data collection.
- 4. Identify nursing diagnoses and list them according to priority.
- 5. Formulate nursing care plan, using problem solving approach.
- 6. Apply scientific principles while giving nursing care to patients.
- 7. Perform nursing procedures skillfully on patients.
- 8. Establish/develop interpersonal relationship with patients and family members.
- 9. Evaluate the expected outcomes and modify the plan according to the patient needs.
- 10. Provide comfort and safety to adult patients in the hospital.
- 11. Maintain safe environment for patients during hospitalization.
- 12. Explain nursing actions appropriately to the patients and family members.
- 13. Ensure patient safety while providing nursing procedures.
- 14. Assess the educational needs of the patient and their family related to medical and surgical disorders and provide appropriate health education to patients.
- 15. Provide pre, intra and post-operative care to patients undergoing surgery.
- 16. Integrate knowledge of pathology, nutrition and pharmacology for patients experiencing various medical and surgical disorders.
- 17. Integrate evidence-based information while giving nursing care to patients.
- 18. Demonstrate the awareness of legal and ethical issues in nursing practice.



(Deemed University u/s of UGC Act, 1956)

Grade 'A ++' Accredited by NAAC B.Sc. NURSING CURRICULUM

I. NURSING MANAGEMENT OF PATIENTS WITH MEDICAL CONDITIONS

A. Skill Lab

Use of manikins and simulators

- Intravenous therapy
- Oxygen through mask
- Oxygen through nasal prongs
- Venturi mask
- Nebulization
- Chest physiotherapy

Clinical area/unit	Duration (weeks)	Learning Outcomes	Procedural Competencies/ Clinical Skills	Clinical Requirements	Assessment Methods
General	4	Develop skill in intravenous injection administration and IV therapy	 Intravenous therapy IV cannulation IV maintenance and monitoring Administration of IV medication Care of patient with Central line 	Care Study – 1 Health education Clinical presentation/ Care note) – 1	Clinical evaluation OSCE Care Study evaluation Care Note/ Clinical
		Assist with diagnostic procedures	 Preparation and assisting and monitoring of patients undergoing diagnostic procedures such as thoracentesis, Abdominal paracentesis Management patients with respiratory problems Administration of oxygen throughmask, nasal prongs, venturi mask 		presentation
		Develop skill in the management ofpatients with Respiratory problems			
		Develop skill in managing patientswith metabolic abnormality	 Pulse oximetry Nebulization Chest physiotherapy Postural drainage Oropharyngeal suctioning Care of patient with chest drainage Diet Planning High Protein diet Diabetic diet Insulin administration 		



(Deemed University u/s of UGC Act,1956)

Grade 'A ++' Accredited by NAAC

B.Sc. NURSING CURRICULUM

II. NURSING MANAGEMENT OF PATIENTS WITH SURGICAL CONDITIONS A. Skill Lab

Use of manikins and simulators

- Nasogastric aspiration
- Surgical dressing
- Suture removal
- Colostomy care/ileostomy care
- Enteral feeding

General 4 Develop skill in surgical caring for patients during pre- and post-operative period Pre-Operative care Pain assessment Pain Management Care Study – 1 Clin Health teaching every Care Post-operative exercise Pain assessment Care Care Care Pain Management Care Care Study – 1 Clin Health teaching every Care Post-operative exercise Pain Management Care Care Study – 1 Clin Health teaching every Care Post-operative care	ethods inical evaluation, OSCE
surgical wards caring for patients during pre- and post-operative period perative period care pain assessment pain Management Health teaching evaluate Post-operative care Post-operative exercise Pain assessment Care Care Pain Management	evaluation,
	are study are note/ Clinical presentation



(Deemed University u/s of UGC Act,1956)

Grade 'A ++' Accredited by NAAC

B.Sc. NURSING CURRICULUM

III. NURSING MANAGEMENT OF PATIENTS WITH CARDIAC CONDITIONS

A. Skill Lab

Use of manikins and simulators

- Cardiovascular assessment
- Interpreting ECG
- BLS/BCLS
- CPR
- ABG analysis
- Taking blood sample
- Arterial blood gas analysis interpretation

Clinical area/ unit	Duration (Weeks)	Learning Outcomes	Procedural Competencies/ Clinical Skills	Clinical Requirements	Assessment Methods
Cardiology wards	2	Develop skill in management of patients with cardiac problems Develop skill in management of patients with disorders of Blood	 Cardiac monitoring Recording and interpreting ECG Arterial blood gas analysis – interpretation Administer cardiac drugs Preparation and after care of patientsfor cardiac catheterization CPR Collection of blood sample for: Blood grouping/cross matching Blood sugar Serum electrolytes Assisting with blood transfusion Assisting for bone marrow aspiration Application of antiembolismstockings (TED hose) Application/maintenan ce of sequential Compression device 	Cardiac assessment – 1 Drug presentation – 1	Clinical evaluation Drug presentation



(Deemed University u/s of UGC Act,1956)

Grade 'A ++' Accredited by NAAC B.Sc. NURSING CURRICULUM

IV. NURSING MANAGEMENT OF PATIENTS WITH DISORDERS OF INTEGUMENTARY SYSTEM

A. Skill Lab

- Use of manikins and simulators
- Application of topical medication

Clinical	Duration	Learning	Procedural	Clinical	Assessment
area/unit	(Weeks)	Outcomes	Competencies /	Requirements	Methods
			Clinical Skills		
Dermatology	1	Develop skill in	- Intradermal injection-		Clinical
wards		management of	Skin allergy testing		evaluation
		patients with	- Application of topical		
		disorders of	medication		
		integumentary	- Medicated bath		
		system			



(Deemed University u/s of UGC Act,1956)

Grade 'A ++' Accredited by NAAC

B.Sc. NURSING CURRICULUM

V.NURSING MANAGEMENT OF PATIENTS WITH COMMUNICABLE DISEASES

A. Skill Lab

- Barrier Nursing
- Reverse Barrier Nursing
- Standard precautions

Clinical	Duration	Learning	Procedural Competencies/	Clinical	Assessment
area/unit	(Weeks)	Outcomes	Clinical Skills	Requirements	Methods
Isolation Ward	1	Develop skill in the management of patients requiring isolation	 Barrier Nursing Reverse barriernursing Standard precautions (Universalprecaution), use of PPE, needle stick andsharp injury prevention, Cleaning and disinfection, Respiratory hygiene, waste disposal and safe injection practices) 	Care Note – 1	Clinical evaluation Care note



(Deemed University u/s of UGC Act,1956)

Grade 'A ++' Accredited by NAAC

B.Sc. NURSING CURRICULUM

VI. NURSING MANAGEMENT OF PATIENTS WITH MUSCULOSKELETAL PROBLEMS

A. Skill Lab

Use of manikins and simulators

- Range of motion exercises
- Muscle strengthening exercises
- Crutch walking

Clinical	Duration	Learning	Procedural Competencies/ Clinical Skills	Clinical	Assessment
area/unit	(Weeks)	Outcomes		Requirements	Methods
Orthopedic wards	2	Develop skill in management of patients with musculoskelet al problems	 Preparation of patient with Myelogram/CT/MRI Assisting with application & removal of POP/Cast Preparation, assisting and aftercare of patient with Skin traction/skeletal traction Care of orthotics Muscle strengthening exercises Crutch walking Rehabilitation 	Care Note – 1	Clinical evaluation, Care note



(Deemed University u/s of UGC Act,1956)

Grade 'A ++' Accredited by NAAC

B.Sc. NURSING CURRICULUM

VII. NURSING MANAGEMENT OF PATIENTS IN THE OPERATING ROOMS

A. Skill Lab

Use of manikins and simulators

Scrubbing, gowning and gloving

Orient to instruments for common surgeries

Orient to suture materials

Positioning

Clinical area/unit	Duration (Weeks)	Learni ng Outcom es	Procedural Competencies/ Clinical Skills	Clinical Requirements	Assessment Methods
Operatio n theatre	4	Develop skill in caring for intra operative patients	Position and draping Preparation of operation table Set up of trolley with instrument Assisting in major and minor operation Disinfection and sterilization of equipment Scrubbing procedures — Gowning, masking and gloving Intra operative monitoring	Assist as circulatory nurse –4 Positioning &draping – 5 Assist as scrub nurse inmajor surgeries – 4 Assist as scrub nurse inminor surgeries – 4	Clinical evaluation OSCE



(Deemed University u/s of UGC Act,1956)

Grade 'A ++' Accredited by NAAC

B.Sc. NURSING CURRICULUM

INTERNAL ASSESMENT: ADULT HEALTH NURSING - I WITH INTEGRATED PATHOPHYSIOLOGY (including BCLS module)- 25 MARKS

THEORY:

Item		Marks Allotted	Weightage	Marks
ASSIGNMENT				
Written Assignments (2 X 5) OT Record Book Term Paper		10 marks		
Presentation (2 x 6 marks) • Seminar -1 • Panel discussion-1		12 marks		
Group Project / Work / Report (1 x 6)		6 marks	40%	10
Assessment of mandatory Module (BCLS module)		10 marks		
Attendance		2 marks		
Sessional Examinations				
Sessional Exam I	30 marks	60 marks	60%	15
Sessional Exam II	30 marks			
	Total	100	100%	25



(Deemed University u/s of UGC Act,1956)

Grade 'A ++' Accredited by NAAC

B.Sc. NURSING CURRICULUM

INTERNAL ASSESMENT: ADULT HEALTH NURSING - I WITH INTEGRATED PATHOPHYSIOLOGY -50 MARKS PRACTICAL

Item	MarksAllotted	Weightage	Marks
ASSIGNMENT			
Clinical Presentation -1	3		
Drug Report & Presentation - 1	2		
Case study Report including Care Plan- 1	5		
Clinical Performance Evaluation:	10		
Medical, Surgical, Cardiac		40%	20
End of Posting OSCE	5		
Completion of Procedure & Clinical	3		
Requirements			
Attendance	2		
Sessional Exam			
OSCE 10	30	60%	30
DOPS 20			
Total	60	100%	50



(Deemed University u/s of UGC Act,1956) **Grade 'A ++' Accredited by NAAC B.Sc. NURSING CURRICULUM**

OSCE (Sessional Exam)

Examiner I		Examiner II	
Station I	Station II	Station III	Station IV
Manned	Unmanned	Manned	Unmanned
5 minutes	5 minutes	5 minutes	5 minutes
3 marks	2 marks	3 marks	2 marks

Duration: 20 minutes

OSCE Marks: 10 (to be converted to 5 for End of Posting OSCE)

Directly Observed Practical in the Clinical Setting (DOP)

S.No	Procedure
1	IV Cannulation
2	Cardiac Assessment
3	Nebulization
4	Nasogastric aspiration
5	Surgical dressing
6	Ileostomy / Colostomy care
7	Sitz bath
8	Taking blood sample
9	Range of motion exercises
10	Scrubbing, gowning and gloving



(Deemed University u/s of UGC Act,1956)

Grade 'A ++' Accredited by NAAC

B.Sc. NURSING CURRICULUM

OSCE Bank for Practical Examination:

Station Number	Type of Station	Skill	
1	Unmanned	ECG Interpretation	
2	Unmanned	ABG Analysis	
3	Unmanned	Drug Calculation	
4	Manned	Gowning and gloving	
5	Manned	Identification of OT Instrument	
6	Manned	Medication administration	

FINAL ASSESMENT: ADULT HEALTH NURSING - I WITH INTEGRATED PATHOPHYSIOLOGY-THEORY

S.No	Assessment	Marks
1.	Internal Assessment	25
2.	University Exam - Duration 3 hours	75
	100	

FINAL ASSESMENT: ADULT HEALTH NURSING - I WITH INTEGRATED PATHOPHYSIOLOGY-PRACTICAL

S.No	Assessment	Marks
1.	Internal Assessment	50
2.	University Exam OSPE - 15 marks - 35 marks	50
Grand Total		100

OSCE (University Exam)

Examiner I			Examiner II	
Station I	Station II	Station III	Station IV	
Manned	Unmanned	Manned	Unmanned	
5 minutes	5 minutes	5 minutes	5 minutes	
5 marks	3 marks	5 marks	2 marks	



(Deemed University u/s of UGC Act,1956) Grade 'A ++' Accredited by NAAC B.Sc. NURSING CURRICULUM

FOURTH SEMESTER



(Deemed University u/s of UGC Act,1956)
Grade 'A ++' Accredited by NAAC
B.Sc. NURSING CURRICULUM

Credit Distribution in Fourth Semester of B.Sc Nursing Programme

Course Code	Course/Subject Title	Lecture (L)	Lab/Skill Lab (SL)	Practical (P)	Total Credit (C)
PHAR (II) 205	Pharmacology II including Fundamentals of prescribing module	3			3
PATH (II) 210	Pathology II and Genetics	1	-	-	1
N-AHN (II)225	Adult Health Nursing II with integrated pathophysiology including Geriatric Nursing +Palliative care module	7	1	6	14
PROF 230	Professionalism, Professional Values and Ethics including bioethics	1	-	-	1
TOTAL		12	1	6	19

Fourth Semester Hours Distribution per Week

		Н	lours Per we	ek		Total
Course Code	Course/Subject Title	Lecture (L)	Lab /Skill Lab (SL)	Practical (P)	Hours Per Week	Hours 20 week
PHAR (II) 205	Pharmacology II including Fundamentals of prescribing module	3			3	60
PATH (II) 210	Pathology II and Genetics	1			1	20
N-AHN (II) 225	Adult Health Nursing II with integrated pathophysiology including Geriatric Nursing +Palliative care module	7	2	24	32	660
PROF 230	Professionalism, Professional Values and Ethics including bioethics	1			1	20
SSCC(II)	Self study/Co curricular					40
TOTAL		12	2	24	37	800



(Deemed University u/s of UGC Act,1956)
Grade 'A ++' Accredited by NAAC
B.Sc. NURSING CURRICULUM

PHARMACOLOGY - II

INCLUDING FUNDAMENTALS OF PRESCRIBING MODULE

PLACEMENT: IV SEMESTER

Course Code	Course/Subject Title	Lecture (L)	Lab/Skill Lab (SL)	Practical (P)	Total Credit (C)
PHAR (II) 205	Pharmacology - II including Fundamentals of Prescribing Module	3	-	-	3

DESCRIPTION:

This course is designed to enable students to acquire understanding of Pharmacodynamics, Pharmacokinetics, principles of therapeutics & nursing implications. Further it develops understanding of fundamental principles of prescribing in students.

COMPETENCIES: On completion of the course, the students will be able to

- 1. Explain the drugs used in the treatment of ear, nose, throat and eye disorders.
- 2. Explain the drugs used in the treatment of urinary system disorders.
- 3. Describe the drugs used in the treatment of nervous system disorders.
- 4. Explain the drugs used for hormonal replacement and for the pregnant women during antenatal, intra natal and postnatal period.
- 5. Explain the drugs used to treat emergency conditions and immune disorders.
- 6. Discuss the role and responsibilities of nurses towards safe administration of drugs used to treat disorders of various systems with basic understanding of pharmacology.
- 7. Demonstrate understanding about the drugs used in alternative system of medicine.
- 8. Demonstrate understanding about the fundamental principles of prescribing.



(Deemed University u/s of UGC Act,1956)
Grade 'A ++' Accredited by NAAC
B.Sc. NURSING CURRICULUM

PHARMACOLOGY - II

INCLUDING FUNDAMENTALS OF PRESCRIBING MODULE: PROGRAMME OUTCOME AND COURSE OUTCOME MAPPING

Course Outcomes		PO1	P02	P03	P04	P05	P06	PO7	PO8	P09	PO10
CO 52	Describes the drugs used in ENT, Urinary, Nervous system disorders & Nurses responsibilities.	×					×				
CO 53	Explains drugs used in hormonal disorders, pregnancy, immunization emergency conditions & alternative system of medicine.	×									
CO 54	Describes fundamental principles of prescribing.	×		×							

			Competency	Integ	ration	
Course	Outcomes	Units	Level	Vertical	Horizontal	
CO 52	Describes the drugs used in ENT, Urinary, Nervous system disorders & Nurses responsibilities.	I, II,III	Knows how		Pharmacology I & Pathology I	
CO 53	Explains drugs used in hormonal disorders, pregnancy, immunization emergency conditions & alternative system of medicine.	IV,V,VI, VII	Knows how	Nursing II	Applied Microbiology & Infection Contro Including Safety	
CO 54	Describes fundamental principles of prescribing.	VIII	Knows how			



(Deemed University u/s of UGC Act,1956)

Grade 'A ++' Accredited by NAAC

Unit	Time (Hrs)	Learning Outcomes	Content	Teaching /Learning Activities	Assessment Methods
I	4 (T)	Describe drugs used in disorders of ear, nose, throat and eye and nurses 'responsibilities	Drugs used in disorders of ear, nose, throat & Eye • Antihistamines • Topical applications for eye (Chloramphenicol, Gentamycin eye drops), ear (Soda glycerin, boric spirit ear drops), nose and buccal cavity-chlorhexidine mouthwash Composition, action, dosage, route, indications, contraindications, drug interactions, side effects, toxicity and role of nurse	Lecture	• Short answer Objective type
II	4 (T)	Describe drugs acting on urinary system & nurse's responsibilities	Drugs used on urinary system Pharmacology of commonly used drugs Treatment of UTI acidifiers and alkalinizers Composition, action, dosage, route, indications, contraindications, Drug interactions, side effects, adverse effects toxicity and role of nurse	Lecture cum Discussion Drug study/ presentation	 Short answer Objective type



(Deemed University u/s of UGC Act,1956)

Grade 'A ++' Accredited by NAAC

	1				
Unit	Time (Hrs)	Learning Outcomes	Content	Teaching /Learning Activities	Assessment Methods
III	10 (T)	Describe drugs used on nervous system & nurse's responsibilities	Drugs acting on nervous system ■ Basis & applied pharmacology of commonly used drugs ■ Analgesics and anaesthetics ○ Analgesics: Nonsteroidal antiinflammatory (NSAID) drugs ○ Antipyretics ○ Opioids & other central analgesics ✓ General (techniques of GA, preanesthetic medication) & local anesthetics ✓ Gases: oxygen, nitrous, oxide, carbon-dioxide & others ■ Hypnotics and sedatives ■ Skeletal muscle relaxants ■ Antipsychotics ○ Mood stabilizers ■ Antidepressants ■ Antianxiety Drugs ■ Anticonvulsants ■ Drugs for neuro degenerative disorders & miscellaneousdrugs ■ Stimulants, ethyl alcohol and treatment of methyl alcohol poisoning Composition, action, dosage, route, indications, contraindications, drug interactions, side effects, adverse effects toxicity and role of nurse	Lecture cum Discussion Drug study/ presentation	Short answer Objective type



(Deemed University u/s of UGC Act,1956)

Grade 'A ++' Accredited by NAAC

Unit	Time (Hrs)	Learning Outcomes	Content	Teaching /Learning Activities	Assessment Methods
IV	5 (T)	Describe drugs used for hormonal disorder & supplementation, contraception & medical termination of pregnancy &	Drugs used for hormonal, disorders and supplementation, contraception and medical termination of pregnancy	Lecture cum Discussion Drug study/ presentation	Short answer Objective type
		pregnancy & nurse's responsibilities	progesterones oOral contraceptives and hormone replacement therapy		
			☐ Vaginal contraceptives		
			☐ Drugs for infertility and medical termination of pregnancy		
			oUterine stimulants and relaxants, Composition, actions dosage route indications contraindications, drugs interactions, side effects, adverse effects, toxicity and role of nurse		
V	3 (T)	Develop understanding about important drugs used for women before, during and after labour	Drugs used for pregnant women during antenatal, labour and postnatal period Tetanus prophylaxis Iron and Vit K1 supplementation Oxytocin, Misoprostol Ergometrine Methyl prostaglandin F2-alpha Magnesium sulphate Calcium gluconate	Lecture cum Discussion Drug study/ presentation	Short answer Objective type



(Deemed University u/s of UGC Act,1956)

Grade 'A ++' Accredited by NAAC

Unit	Time (Hrs)	Learning Outcomes	Content	Teaching /Learning Activities	Assessment Methods
VI	10 (T)	Describe drugs used in deaddiction, emergency, poisoning, vitamins & minerals supplementation, drugs used for immunization & immune-suppression & nurse's responsibilities	Miscellaneous Drugs used for deaddiction Drugs used in CPR and emergency- adrenaline, Chlorpheniramine, hydrocortisone, Dexamethasone IV fluids & electrolytes replacement Common poisons, drugs used fortreatment of poisoning Activated charcoal Ipecac Antidotes, Anti-snake venom (ASV) Vitamins and minerals supplementation Vaccines & sera (Universal immunization program schedules) Anticancer drugs: Chemotherapeutic drugs commonly used Immuno-suppressants and Immunostimulants	Lecture cum Discussion Drug study/ presentation	Short answer Objective type
VII	4 (T)	Demonstrate awareness of common drugs used in alternative system of medicine	Introduction to drugs used in alternative systems of medicine • Ayurveda, Homeopathy, Unani and Siddha etc. Drugs used for common ailments	Lecture cum Discussion Observational visit	• Short answer Objective type
VIII	20 (T)	Demonstrate understanding about fundamental principles of prescribing	Fundamental principles of prescribing • Prescriptive role of nurse practitioners: Introduction • Legal and ethical issues related to prescribing • Principles of prescribing • Steps of prescribing Prescribing competencies	Completion of module on Fundamental principles of prescribing	• Short answer Assignment evaluation



(Deemed University u/s of UGC Act,1956)
Grade 'A ++' Accredited by NAAC
B.Sc. NURSING CURRICULUM

Course Code	Course/Subject Title	Lecture (L)	Lab/Skill Lab (SL)	Practical (P)	Total Credit (C)
PATH (II) 210	Pathology II & Genetics	1	-	-	I

DESCRIPTION:

This course is designed to enable students to acquire knowledge of pathology of various disease conditions, understanding of genetics, its role in causation and management of defects and diseases and to apply this knowledge in practice of nursing.

COMPETENCIES: On completion of the course, the students will be able to

- 1. Apply the knowledge of pathology in understanding the deviations from normal to abnormal pathology
- 2. Rationalize the various laboratory investigations in diagnosing pathological disorders
- Demonstrate the understanding of the methods of collection of blood, body cavity fluids,
 urine and feces for various tests
- 4. Apply the knowledge of genetics in understanding the various pathological disorders
- 5. Appreciate the various manifestations in patients with diagnosed genetic abnormalities
- 6. Rationalize the specific diagnostic tests in the detection of genetic abnormalities.
- 7. Demonstrate the understanding of various services related to genetics.



(Deemed University u/s of UGC Act,1956)
Grade 'A ++' Accredited by NAAC
B.Sc. NURSING CURRICULUM

PROGRAMME OUTCOME AND COURSE OUTCOME MAPPING

Course Outcomes		P01	PO2	PO3	PO4	PO5	90d	PO7	PO8	PO9	PO10
CO 55	Illustrates pathological changes in disease conditions of Renal, Reproductive & nervous disorders.	×									
CO 56	Describes the method of sample collection and relevantlaboratory investigations for body cavity fluids, Urine & faeces.	×	×								
CO 57	Explains the principles & roleof nurses in genetic services.	×					×				
CO 58	Describes the genetic influences on prenatal development of defects, Genetic Testing & services related to genetics.										

			Competency	Integrat	tion
Course (Outcomes	Units	Level	Vertical	Horizontal
CO 55	Illustrates pathological changes in disease conditions of Renal, Reproductive & nervous disorders.	Ι	Knows How	Adult health nursing II	Applied Microbiology
CO 56	Describes the method of sample collection and relevant laboratory investigations for body cavity fluids, Urine & faeces.	II	Knows		Pathology & Pharmacology I
CO 57	Explains the principles & role of nurses in genetic services.	V	Knows How		
CO 58	Describes the genetic influences on prenatal development of defects, Genetic Testing & services related to genetics.	I, II, IV		Obstetrics &Gynecological Nursing I	



(Deemed University u/s of UGC Act,1956)

Grade 'A ++' Accredited by NAAC B.Sc. NURSING CURRICULUM

Unit	Time (Hrs)	Learning Outcomes	Content	Teaching /Learning Activities	Assessment Methods
I	5 (T)	Explain	Special Pathology:	Lecture	• Short
		pathological		Discussion	answer
		changes in	Pathological		Objective
		MGM	TUPE OF	LENC ESg	type
		conditions AdM	disease conditions of selected AVI	BA s I lides, X-	
		variou	University u/s of UGC Ac	ayst.1939dscans	
		ssystems	'A Kitheyscanditethary NA	Xisit to pathology	
			RSI	Xisit to pathology lab endoscopy unit and OT	
			Glomerulonephritis	Milit and OT	
			Pyelonephritis		
			Renal calculi		
			• Cystitis		
			Renal Cell Carcinoma		
			 Renal Failure (Acute 		
			and Chronic)		
			2. Male genital systems		
			 Cryptorchidism 		
			 Testicular atrophy 		
			 Prostatic hyperplasia 		
			Carcinoma penis and		
			Prostate.		
			3. Female genital system		
			Carcinoma cervix		
			Carcinoma of		
			endometrium		
			Uterine fibroids Vasiovlar male and		
			Vesicular mole and Choriocarcinoma		
			Ovarian cyst and tumors4. Breast		
			Fibrocystic changes		
			Fibrocystic changesFibroadenoma		
			 Carcinoma of the Breast 		
			5. Central nervous system		
			Meningitis.		
			 Encephalitis		
			• Stroke		
			Tumors of CNS		



(Deemed University u/s of UGC Act,1956)

Grade 'A ++' Accredited by NAAC

Unit		Learning Outcomes	Content	Teaching /Learning Activities	Assessment Methods
II	5 (T)	Describe the laboratory tests for examination of body cavity fluids, urine and faeces	Clinical Pathology	• Lecture • Discussion Visit to clinical lab and biochemistry lab	• Short answer Objective type



(Deemed University u/s of UGC Act,1956)
Grade 'A ++' Accredited by NAAC
B.Sc. NURSING CURRICULUM

GENETICS

Unit	Time (Hrs)	Learning Outcomes	Content	Teaching /Learning Activities	Assessment Methods
I	2 (T)	Explain nature, principles and perspectives of heredity Explain maternal, prenatal and genetic influences on development of defects and diseases	Introduction: Practical application of genetics in nursing Impact of genetic condition on families Review of cellular division: mitosis and meiosis Characteristics and structure of genes Chromosomes: sex determination Chromosomal aberrations Patterns of inheritance Mendelian theory of inheritance Multiple allots and blood groups Sex linked inheritance Mechanism of inheritance Mechanism of inheritance Transmission (mutation) Maternal, prenatal and genetic influences on development of defects and diseases Conditions affecting the mother: genetic and infections Consanguinity atopy Prenatal nutrition and food allergies Maternal age	Lecture Discussion Explain using slides Lecture Discussion Explain using slides Lecture Discussion Explain using slides	• Short answer Objective type • Short answer Objective type



(Deemed University u/s of UGC Act,1956)

Grade 'A ++' Accredited by NAAC

Unit	Time	Learning	Content	Teaching /Learning	Assessment
	(Hrs)	Outcomes		Activities	Methods
			 Maternal drug therapy 		
			 Prenatal testing and 		
			diagnosis		
			• Effect of		
			Radiation,		
			drugs and		
			chemicals		
			 Infertility 		
			 Spontaneous abortion 		
			 Neural Tube 		
			Defects and the role		
			offolic acid in		
			lowering the risks		
			Down syndrome		
	0 (T)		(Trisomy 21)		
III	2 (T)	Explain the	Genetic testing in	• Lecture	• Short
		screening	the neonates and	• Discussion	answer
		methods for	children	Explain using	Objective
		genetic defects	• Screening for	slides	type
		and diseases in	 Congenital abnormalities 		
		neonates and			
		children	Developmental delayDysmorphism		
IV	2 (T)	Identify genetic	Genetic conditions of	Lecture	• Short
1 1 4	2 (T)	Identify genetic disorders in	adolescents and adults	• Discussion	answer
		adolescents and	• Cancer genetics:	Explain using	Objective
		adults	Familial cancer	slides	-
		addits	 Inborn errors of 	Sildes	type
			metabolism		
			Blood group alleles		
			and hematological		
			disorder		
			Genetic		
			haemochromatosis		
			Huntington's disease		
			Mental illness		
V	2 (T)	Describe the role	Services related to	Lecture	• Short
		of nurse in	genetics	Discussion	answer
		genetic services	Genetic testing		Objective
		and counselling	 Gene therapy 		type
			Genetic counseling		
			 Legal and Ethical issues 		
			Role of nurse		



(Deemed University u/s of UGC Act,1956)
Grade 'A ++' Accredited by NAAC
B.Sc. NURSING CURRICULUM

INTERNAL ASSESSMENT -PHARMACOLOGY AND PATHOLOGY II AND GENETICS (25 Marks)

Item	Marks allotted	Weightage	Marks
Written Assignments (2 x 5)	10 marks		
• Term Paper -1			
Concept Map -1		40 %	
Presentation (2 x 6)	12 marks		
Pharmacology -Drug Presentation- 2			
Group project- 1	6 marks		10 marks
Assessment of Mandatory Module	10 marks		
(Fundamental principles of prescribing medications)			
Attendance	2 marks		
Internal Examination		60%	
First Sessional Exam	30 marks		15
Second Sessional Exam	30 marks		
Total	100marks	100%	25

UNIVERSITY EXAMINATION: PHARMACOLOGY AND PATHOLOGY II AND GENETICS

S.No	Assessment	Marks			
1.	Section A : Pharmacology	38marks			
2.	Section B : Pathology	25 marks			
3.	Section C: Genetics	12 marks			
	Grand Total				

FINAL ASSESSMENT: PHARMACOLOGY AND PATHOLOGY II AND GENETICS

S.No	Assessment	Marks
1.	Internal Assessment (SEM III& SEM IV) 25+25/2=25	25
2.	University Exam - Duration 3 hours	75
	Grand Total	100



(Deemed University u/s of UGC Act,1956)
Grade 'A ++' Accredited by NAAC
B.Sc. NURSING CURRICULUM

ADULT HEALTH NURSING - II WITH INTEGRATED PATHOPHYSIOLOGY

(including Geriatric Nursing and Palliative Care Module)

PLACEMENT: IV SEMESTER

Course Code	Course/Subject Title	Lecture(L)	Lab/Skill Lab (SL)	Practical(P)	Total Credit (C)
225	Adult Health Nursing - II With Integrated Pathophysiology ((including Geriatric Nursing and Palliative Care Module)	7	1	6	14

DESCRIPTION:

This course is designed to equip the students to review and apply their knowledge of Anatomy, Physiology, Biochemistry and Behavioral sciences in caring for adult patients with Medical/Surgical disorders using nursing process approach. It also intends to develop competencies required for assessment, diagnosis, treatment, nursing management, and supportive/palliative and rehabilitative care to adult patients with various Medical Surgical disorders.

COMPETENCIES: On completion of the course the students will apply nursing process and critical thinking in delivering holistic nursing care with selected Medical and Surgical conditions.

At the completion of Adult Health Nursing II course, students will

- 1. Explain the etiology, pathophysiology, manifestations, diagnostic studies, treatments and complications of selected common medical and surgical disorders.
- 2. Perform complete health assessment to establish a data base for providing quality patient care and integrate the knowledge of diagnostic tests in the process of data collection.
- 3. Identify diagnoses, list them according to priority and formulate nursing care plan.
- 4. Perform nursing procedures skillfully and apply scientific principles while giving comprehensive nursing care to patients.
- 5. Integrate knowledge of anatomy, physiology, pathology, nutrition and pharmacology in caring for patients experiencing various medical and surgical disorders.
- 6. Identify common diagnostic measures related to the health problems with emphasis on nursing assessment and responsibilities.
- 7. Demonstrate skill in assisting/performing diagnostic and therapeutic procedures.
- 8. Demonstrate competencies/skills to patients undergoing treatment for medical surgical disorders.
- 9. Identify the drugs used in treating patients with selected medical surgical conditions.
- 10. Plan and provide relevant individual and group education on significant medical surgical topics.
- 11. Maintain safe environment for patients and the health care personnel in the hospital.



(Deemed University u/s of UGC Act,1956)
Grade 'A ++' Accredited by NAAC
B.Sc. NURSING CURRICULUM

ADULT HEALTH NURSING - II WITH INTEGRATED PATHOPHYSIOLOGY

(including Geriatric Nursing and Palliative Care Module):

PROGRAMME OUTCOME AND COURSE OUTCOME MAPPING

	·				_	_					(
Course C	P01	P02	P03	PO4	PO5	90d	PO7	PO8	PO9	PO10	
Theory		l	1								
CO 67	Describes nursing management of hospitalized patients with ENT, Eye, Renal, Reproductive burns Neurological disorders.	×					×				
CO 68	Describes nursing management of hospitalized patients with Immunological, oncological, occupational disorders, Emergency and disaster situations.	×					×				
CO69	Explains nursing care of elderly and management of patients in critical care units	×		×							
Practical		ı	1	1				<u> </u>		<u> </u>	
CO 70	Demonstrate competency in management of patient with ENT Eye, Renal, Reproductive burns Neurological disorders.	,	×								
CO 71	Demonstrate competency in management of patient with Immunological, oncological, occupational disorders, Emergency and disaster situations.		×	×							
CO 72	Demonstrate competency in management of elderly and management of patients in critical care units		×								



(Deemed University u/s of UGC Act,1956)

Grade 'A ++' Accredited by NAAC

			Competency	Inte	gration
Course	Outcomes	Units	Level	Vertical	Horizontal
Theory					
CO 67	Describes nursing management of hospitalized patients with ENT, Eye, Renal, Reproductive burns Neurological disorders.	I-VII	Knows		Pharmacology I & Pathology I
CO 68	Describes nursing management of hospitalized patients with Immunological, oncological, occupational disorders, Emergency and disaster situations.	VII, VIII, IX, XII	Shows	Adult Health Nursing II	Applied Microbiology & Infection Control Including Safety
CO 69	Explains nursing care of elderly and management of patients in critical care units	X, XI	Knows How		anothern grants
Practica	1				
CO 70	Demonstrate competency in management of patient with ENT, Eye, Renal, Reproductive burns Neurological disorders.	IVII	Does	Adult Health Nursing II	Pharmacology I & Pathology I Applied Microbiology & Infection Control Including Safety
CO 71	Demonstrate competency in management of patient with Immunological, oncological, occupational disorders, Emergency and disaster situations.	VII, VIII, IX, XII	Does		
CO 72	Demonstrate competency in management of elderly and management of patients in critical care units	X, XI,	Does		



(Deemed University u/s of UGC Act,1956)

Grade 'A ++' Accredited by NAAC

Unit	Time (Hrs)	Learning Outcomes	Content	Teaching /Learning Activities	Assessment Methods
I	12 (T) 4 (SL)	Explain the etiology, pathophysiology, clinical manifestations, diagnostic measures and medical, surgical, nutritional and nursing management of patients with ENT disorders	Nursing management of patient with disorders of Ear, Nose and Throat (Includes etiology, pathophysiology, clinical manifestations, diagnostic measures and medical, surgical, nutritional and nursing management) • Review of anatomy and physiology of the ear, nose and throat History, physical assessment, and diagnostic tests • Ear: External ear: Deformities, Otalgia, foreign bodies and tumors Middle ear: impacted Wax, tympanic membrane perforation, Otitis Media and tumors Inner ear: Meniere's disease, labyrinthitis, Ototoxicity tumors • Upper respiratory airway infection: Rhinitis, Sinusitis, Tonsilitis, Laryrngitis Epistaxis, Nasal Obstruction, Laryngeal Obstruction Deafness and its Management	Lecture and discussion Demonstration of hearing aids, nasal packing, medication administration Visit to audiology andspeech clinic	 MCQ Short answer Essay OSCE Assessment of skill (using checklist) Quiz Drug book



(Deemed University u/s of UGC Act,1956)

Grade 'A ++' Accredited by NAAC

Unit	Time (Hrs)	Learning Outcomes	Content	Teaching /Learning Activities	Assessment Methods
II	12 (T) 4 (SL)	Explain the etiology, pathophysiology, clinical manifestations, diagnostic measures and management of patients with disorders of eye Describe eye donation, banking and transplantation	Nursing management of patient with disorder of eye Review of anatomy and physiology of the eye History, physical assessment, diagnosticassessment Eye Disorders Refractive errors Eyelids: infection, deformities Conjunctiva: inflammation and infection bleeding Cornea: inflammation and infection Lens: cataract Glaucoma Retinal detachment Blindness Eye donation, banking and transplantation	Lecture and discussion Demonstration of visual aids, lens, medication administration Visit to eye bank	MCQ Short Essay OSCE Drug book
Ш	15 (T) 4 (L/SL)	Explain the etiology, pathophysiology, clinical manifestations, diagnostic tests, and medical, surgical, nutritional, and nursing management of Kidney and urinarysystem disorders	Nursing management of patient with Kidney and Urinary problems Review of Anatomy and physiology of the genitourinary system History, physical assessment, diagnostic tests Urinary tract infections: acute, chronic, lower, upper Nephritis, nephrotic syndrome Renal calculi	Lecture cum Discussion Demonstration Case Discussion Health education Drug book Field visit — Visits hemodialy sis unit	MCQ Short Note Long essay Case report Submits health teaching on prevention of urinary calculi



(Deemed University u/s of UGC Act,1956)

Grade 'A ++' Accredited by NAAC

Unit	Time (Hrs)	Learning Outcomes	Content	Teaching /Learning Activities	Assessment Methods
		Demonstrate skill in genitourinary assessment Prepare patient for genitourinary investigations Prepare and provide health education on prevention of renal calculi	Acute and chronic renal failure Disorders of ureter, urinary bladder and Urethra Disorders of prostate: inflammation, infection, stricture, obstruction, and Benign Prostate Hypertrophy		
IV	6 (T)	Explain the etiology, pathophysiology, clinical manifestations, diagnostic tests, and medical, surgical, nutritional, and nursing management of male reproductive disorders	Nursing management of disorders of male reproductive system Review of Anatomy and physiology of the male reproductive system History, Physical Assessment, Diagnostic tests Infections of testis, penis and adjacent structures: Phimosis, Epididymitis, and Orchitis Sexual dysfunction, infertility, contraception Male Breast Disorders: gynecomastia, tumor, climacteric changes	Lecture, Discussion Case Discussion Health education	Short essay



(Deemed University u/s of UGC Act,1956)

Grade 'A ++' Accredited by NAAC

Unit	Time	Learning	Content	Teaching /Learning	Assessment
	(Hrs)	Outcomes		Activities	Methods
V	10 (T) 4 (SL)	Explain the etiology, pathophysiology, clinical manifestations, types, diagnostic measures and management of patients with disorders of burns/cosmetic surgeries and its significance	Nursing management of patient with burns, reconstructive and cosmetic surgery Review of anatomy and physiology of the skin andconnective tissues History, physical assessment of burnsand fluid & electrolyte loss Burns Reconstructive and cosmetic surgery for burns, congenital deformities, injuries and cosmetic purposes, gender reassignment Legal and ethical aspects Special therapies: LAD, vacuumed dressing. Laser, liposuction, skin health rejuvenation, use of derma filters	Lecture and discussion Demonstration of burn wound assessment, vacuum dressing and fluid calculations Visit to burn rehabilitation centers	• OSCE Short notes
VI	16 (T) 4 (L/SL)	Explain the etiology, pathophysiology, clinical manifestations, diagnostic measures and management of patients with neurological disorders	Nursing management of patient with neurological disorders Review of anatomy and physiology of the neurological system History, physical and neurological assessment, diagnostic tests Headache, Head injuries Spinal injuries: Paraplegia, Hemiplegia, Quadriplegia Spinal cord compression: herniation of in vertebral disc Intra cranial and cerebral aneurysms Meningitis, encephalitis, brain, abscess, neuro-	Lecture and discussion Demonstration of physiotherapy, neuroassessment, tracheostomy care Visit to rehabilitation center, long term care clinics, EEG, NCV study unit,	Short notes Essay Drug book



(Deemed University u/s of UGC Act,1956)

Grade 'A ++' Accredited by NAAC

Unit	Time	Learning	Content	Teaching /Learning	Assessment
	(Hrs)	Outcomes		Activities	Methods
			 cysticercosis Movement disorders: Chorea, Seizures& Epilepsies Cerebrovascular disorders: CVA Cranial, spinal neuropathies: Bell'spalsy, trigeminal neuralgia Peripheral Neuropathies Degenerative diseases: Alzheimer's disease, Parkinson's disease Guillain-Barré syndrome, Myasthenia gravis & Multiple sclerosis Rehabilitation of patient With neurological deficit 		
VII	12 (T) 4 (L/SL)	Explain the etiology, pathophysiology, clinical manifestations, diagnostic tests, and medical, surgical, nutritional, and nursing management of immunological disorders Prepare and provides health education on prevention of HIV infection and rehabilitation Describe the national infection control programs	Nursing management of patients with Immunological problems Review of Immune system Nursing Assessment: History and Physical assessment HIV & AIDS: Epidemiology, Transmission, Prevention of Transmission and management of HIV/AIDS Role of Nurse; Counseling, Health education and home care consideration and rehabilitation National AIDS Control Program –NACO, various national and international agencies for infection control	Lecture, discussion Case Discussion/ seminar Refer Module on HIV/AIDS	



(Deemed University u/s of UGC Act,1956)
Grade 'A ++' Accredited by NAAC
B.Sc. NURSING CURRICULUM

Unit	Time	Lloomning			
		Learning	Content	Teaching /Learning	Assessment
	(Hrs)	Outcomes		Activities	Methods
VIII	(Hrs) 12 (T) 4 (L/SL)	Explain the etiology, pathophysiology, types, clinical manifestations, staging, diagnostic measures and management of patients with different cancer, treatment modalities including newer treatments	Nursing management of patient with Oncological conditions Structure and characteristics of normal and cancer cells History, physically assessment, diagnostic tests Prevention screening early detections warning sign of cancer Epidemiology, etiology classification, Pathophysiology, staging clinical manifestations, diagnosis, treatment modalities and medical and surgical nursing management of Oncological condition Common malignancies of various body system eye, ear, nose, larynx, breast, cervix, ovary, uterus, sarcoma, renal, bladder, kidney, prostate Brain, Spinal cord. Oncological emergencies Modalities of treatment: Chemotherapy, Radiotherapy: Radiation safety, AERB regulations, Surgical intervention, Stem cell and bone marrow transplant, Immunotherapy, Gene therapy Psychological aspects of cancer: anxiety, depression,	Completion of palliative care module during clinical hours (20 hours) Lecture and discussion Lecture and discussion Demonstration of chemotherapy preparation and administration Visit to BMT, radiotherapy units (linear accelerator, brachytherapy, etc.),nuclear medicine unit Completion of palliative care module during clinical hours (20 hours)	OSCE Essay Quiz Drug book Counseling, health teaching



(Deemed University u/s of UGC Act,1956)

Grade 'A ++' Accredited by NAAC

Unit	Time	Learning	Content	Teaching /Learning	Assessment
Omt	(Hrs)	Outcomes	Content	Activities	Methods
IX	15 (T) 4 (L/SL)	Explain the types, policies, guidelines, prevention and management of disaster and the etiology, pathophysiology, clinical manifestations, diagnostic measures and management of patients with acute emergencies	Nursing management of patient in Emergency and Disaster situations Disaster Nursing Concept and principles of disaster nursing, Related Policies Types of disaster: Natural and manmade Disaster preparedness: Team, guidelines, protocols, equipment, resources Etiology, classification, Pathophysiology, staging, clinical manifestation, diagnosis, treatment modalities and medical and surgical nursing management of patient with medical and surgical emergencies —Poly trauma, Bites, Poisoning and Thermal emergency management Principles of emergency management Medico legal aspects	Lecture and discussion Demonstration of disaster preparedness (Mockdrill) and triaging Filed visit to local disaster management centersor demo by fire extinguishers Group presentation (role play, skit, concept mapping) on different emergency care Refer Trauma care management/ ATCN module Guided reading on National Disaster Management Authority (NDMA)guidelines	OSCE Case presentations and case study
X	10 (T)	Explain the Concept, physiological changes, and psychosocial problems of ageing Describe the nursing management of the elderly	Nursing care of the elderly History and physical assessment Aging process and agerelated body changes andpsychosocial aspects Stress and coping in elder patient Psychosocial and sexual abuse of elderly Role of family and formal and non-formal caregivers Use of aids and prosthesis (hearingaids,	Lecture and discussion Demonstration of communication with visual and hearing impaired Field visit to old age homes	Case presentation s Assignment on family systems of India focusing on geriatric population



(Deemed University u/s of UGC Act,1956)

Grade 'A ++' Accredited by NAAC

Unit	Time (Hrs)	Learning Outcomes	Content	Teaching /Learning Activities	Assessment Methods
XI	15 (T)	Explain the	dentures) Legal and ethical issues National programs for elderly, privileges, community programs and health services Home & institutional care Nursing management of	Lecture and	Objective
	8 (L/SL)	etiology, pathophysiology, clinical manifestations, diagnostic measures and management of patients in critical care units	patients in critical Care units Principles of critical care nursing Organization: physical set- up, policies, staffing norms Protocols, equipment and supplies Use and application of critical care biomedical equipment: ventilators, cardiac monitors, defibrillators, infusion pump, Resuscitation equipment and any other Advanced Cardiac Life support Nursing management of critically ill patient Transitional care Ethical and Legal Aspects Breaking Bad News to Patients and/or their families: Communication with patient and family End of life care	discussion • Demonstration on the use of mechanical ventilators, cardiac monitors etc. Clinical practice in different ICUs	type • Short notes • Case presentations Assessment of skill on monitoring or patients in ICU. Written assignment of ethical and legal issues in critical care
XII	5 (T)	Describe the etiology, pathophysiology, clinical manifestations, diagnostic measures & management of patients with occupational/industrial health disorders	Nursing management of patients occupational and industrial disorders • History, physical examination, Diagnostic tests Occupational diseases and management	Lecture and discussion Industrial visit	Assignment on industrial health hazard



(Deemed University u/s of UGC Act,1956)
Grade 'A ++' Accredited by NAAC
B.Sc. NURSING CURRICULUM

CLINICAL PRACTICUM

CLINICAL PRACTICUM: 6 Credits (480 Hours) – 20 weeks × 24 hours

PRACTICE COMPETENCIES: On completion of the clinical practicum, the students will develop proficiency in applying nursing process and critical thinking in rendering holistic nursing care including rehabilitation to the adult/geriatric patients admitted in Critical Care Units, undergoing cosmetic and reconstructive surgery and with selected medical & surgical disorders of ear, nose, throat, eye, Genitourinary, reproductive, immunologic, nervous systems and in emergency/disaster conditions.

The students will be competent to

- 1. Utilize the nursing process in providing care to the sick adults in the hospital
 - a. Perform complete health assessment to establish a data base for providing quality patient care.
 - Integrate the knowledge of diagnostic tests in patient assignment.
 - · Identify nursing diagnoses and list them according to priority.
 - Formulate nursing care plan, using problem solving approach.
 - Apply scientific principles while giving nursing care to patients.
 - Develop skill in performing nursing procedures applying scientific principle.
 - Establish/develop interpersonal relationship with patients and family members.
 - Evaluate the expected outcomes and modify the plan according to the patient needs.
- 2. Provide comfort and safety to adult patients in the hospital.
- 3. Maintain safe environment for patients during hospitalization.
- 4. Explain nursing actions appropriately to the patients and family members.
- 5. Ensure patient safety while providing nursing procedures.
- 6. Assess the educational needs of the patient and their family related to medical and surgical disorders and provide appropriate health education to patients.
- 7. Provide pre, intra and post-operative care to patients undergoing surgery.
- 8. Integrate knowledge of pathology, nutrition and pharmacology for patients experiencing selected medical and surgical disorders.
- 9. Integrate evidence-based information while giving nursing care to patients.
- 10. Demonstrate the awareness of legal and ethical issues in nursing practice.



(Deemed University u/s of UGC Act,1956) Grade 'A ++' Accredited by NAAC

B.Sc. NURSING CURRICULUM

I. Nursing Management of Patients with ENT Disorders

A. Skill Lab

Use of manikins and simulators

- Tracheostomy care
- Instilling Ear and Nasal medications
- Bandage application

Clinical area/uni t	Duration (weeks)	Learning Outcomes	Procedural Competencies/ Clinical Skills	Clinical Requirements	Assessment Methods
ENT Ward and OPD	2	Provide care to patients with ENT disorders Educate the patients and their families	 Examination of ear, nose, throat and History taking Applying bandages to Ear, Nose Tracheostomy care Preparation of patient, assisting and monitoring of patients undergoingdiagnostic procedures Auditory screening tests Audiometric tests Preparing the patient and assisting in special procedures like Anterior/ posterior nasal packing, Ear Packing and Syringing Preparation and aftercare of patients undergoing ENT surgical procedures Instillation of drops/medication 	ENT assessment -1 Case study/ Clinical presentation – 1	Clinical evaluation OSCE Case report study/ Clinical presentation



(Deemed University u/s of UGC Act,1956) Grade 'A ++' Accredited by NAAC B.Sc. NURSING CURRICULUM

II. Nursing Management of Patients with Eye Conditions

A. Skill Lab

Use of manikins and simulators

- Instilling Eye medications
- Eye irrigation
- Eye bandage

Clinical	Duration	Learning	Procedural Competencies/	Clinical	Assessment
area/unit	(weeks)	Outcomes	Clinical Skills	Requirements	Methods
			Clinical Skills • History taking, Examination of eyes and interpretation • Assisting procedures • Visual acuity • Fundoscopy, Retinoscopy, ophthalmoscopy, tonometry, • Refraction tests		
		families	 Pre and post-operative care Instillation of drops/ medication Eye irrigation Application of eye bandage Assisting with foreign body removal 	,	



(Deemed University u/s of UGC Act,1956) Grade 'A ++' Accredited by NAAC B.Sc. NURSING CURRICULUM

III. Nursing Management of Patients with Kidney and Urinary System Disorders

A. Skill Lab

Use of manikins and simulators

Assessment: kidney & urinary system

Preparation: dialysis

Catheterization and care

Clinical	Duration (weeks)	Learning	Procedural Competencies/	Clinical	Assessment
area/unit		Outcomes	Clinical Skills	Requirements	Methods
Renal ward/ nephrology ward including Dialysis unit	2	Develop skill in Management of patients with urinary, male reproductive problems	 Assessment of kidney and urinarysystem History taking Physical examination Testicular self-examination digital rectal exam Preparation and assisting with diagnostic and therapeutic procedures Cystoscopy, Cystometrogram, Contrast studies: IVP etc. Peritoneal dialysis Hemodialysis, Lithotripsy Specific tests: Semen analysis, gonorreoea test, Renal/ Prostate Biopsy etc. Catheterization: care Bladder irrigation I/O recording and monitoring Ambulation and exercise 	 Assessment – 1 Drug presentation – 1 Care study/ Clinical presentation – 1 Preparing and assisting in hemodialysis 	 Clinical evaluation Care plan OSCE Quiz Drug presentation



(Deemed University u/s of UGC Act,1956) Grade 'A ++' Accredited by NAAC B.Sc. NURSING CURRICULUM

IV. Nursing Management of Patients with Burns and Reconstructive Surgery

A. Skill Lab

Use of manikins and simulators

- · Assessment of burns wound
- Wound dressing

Clinical	Duration	Learning Outcomes	Procedural competencies/	Clinical	Assessment
area/unit	(weeks)		Clinical Skills	Requirements	Methods
Burns unit/ reconstructi ve surgical unit	(weeks)	Develop skill in Burn assessment and providing care to patients with Different types of burns Develop skill in	 Assessment of burns First aid of burns Fluid & electrolyte replacement therapy Skin care 	Requirements Burn wound assessment – 1 Care study/Case Presentation – 1	• Clinical Evaluation, • Care Study/ Case report
		providing care to patients with different types of cosmetic and reconstructive surgeries	 Care of Burn wounds Bathing Dressing Pre-operative and post-operative care of patients Caring of skin graft and postcosmetic surgery Rehabilitation 		



(Deemed University u/s of UGC Act,1956)

Grade 'A ++' Accredited by NAAC

B.Sc. NURSING CURRICULUM

- V. Nursing Management of Patients with neurological disorders
- A. Skill Lab

Use of manikins and simulators

- Range of motion exercises
- Muscle strengthening exercises
- Crutch walking
- **B.** Clinical Postings

Clinical area/ unit	Duration (weeks)	Learning Outcomes	Procedural Competencies/ Clinical Skills	Clinical Requirements	Assessment Methods
Neurology -medical/ Surgery wards	3	Develop skill in Management of patients with Neurological problems	 History taking; Neurological Examination Patient monitoring Prepare and assist for various invasive and non-invasive diagnostic procedures Range of motion exercises, muscle strengthening Care of medical, surgical and rehabilitative patients 	Neuro- assessment -1 Case study/ case presentation – 1 Drug presentation – 1	 Clinical evaluation Neuro assessment OSCE Case report/presentation s

VI. Nursing Management of Patients with Immunological Disorders

A. Skill Lab

- Barrier Nursing
- Reverse Barrier Nursing

Clinical	Duration	Learning	Procedural Competencies/ Clinical	Clinical	Assessment
area/unit	(weeks)	Outcomes	Skills	Requirements	Methods
Isolation	1	Develop skill in	History taking	Assessment of	• Care note
ward/		the	• Immunological status assessment (e.g.	immune status	• Quiz
Medical		Management of	HIV) and Interpretation of specific	• Teaching of	• Health
ward		patients with	tests	isolation to patient	Teaching
		immunological	• Caring of patients with low immunity	and family care	
		disorders	• Practicing of standard safety measures,	givers	
			precautions/barrier nursing/reverse	Nutritional	
			barrier/isolation skills	management	
				• Care Note – 1	



(Deemed University u/s of UGC Act,1956) Grade 'A ++' Accredited by NAAC B.Sc. NURSING CURRICULUM

VII. Nursing Management of Patients with disorders of Oncological conditions

A. Skill Lab

Use of manikins and simulators

- Application of topical medication
- Administration of chemotherapy

Clinical	Duration (weeks)	Learning	Procedural Competencies/ Clinical	Clinical	Assessment
area/unit		Outcomes	Skills	Requirements	Methods
Oncology wards (including day care radiotherapy unit)	3	Develop skill in providing care to patients with oncological disorders	 History taking & physical examination of cancer patients Screening for common cancers: TNM classification Preparation, assisting and after care patients undergoing diagnostic procedures Biopsies/FNAC Pap smear Bone-marrow aspiration Various modalities of treatment Chemotherapy Radiotherapy Pain management Stoma therapy Hormonal therapy Gene therapy Alternative therapy Stoma care and feeding Caring of patients treated with nuclear medicine Rehabilitation 	Assessment – 1 Care study/ clinical presentation – 1 Pre and post- operative care of patient with various modes of cancer treatment Teaching on BSE to family members Visit to palliative care unit	 Clinical evaluation Care study Quiz Drug book



(Deemed University u/s of UGC Act,1956) Grade 'A ++' Accredited by NAAC

B.Sc. NURSING CURRICULUM

VIII. Nursing Management of Patients in emergency conditions

A. Skill Lab

Use of manikins and simulators

- Assessment: primary and secondary survey
- Trauma care: bandaging, wound care, splinting, positions

B. Clinical Postings

Clinical area/unit	Duration (weeks)	Learning Outcomes	Procedural Competencies/ Clinical Skills	Clinical Requirements	Assessment Methods
Emergency room/ Emergency unit	2	Develop skill in providing care to patients with emergency health problems	 Practicing triage Primary and secondary survey in emergency Examination, investigations & their interpretations, in emergency & disaster situations Emergency care of medical and traumatic injury patients Documentations, assisting in legal procedures in emergency unit Managing crowd Counseling the patient and family in dealing with grieving & bereavement 	Triage Immediate care Use of emergency trolley	Clinical evaluationQuiz

IX. Nursing Management of geriatric patients

A. Skill Lab

Use of manikins and simulators

- Use of assistive safety devices
 - **B.** Clinical Posting

Clinical area/unit	Learning Outcomes	Procedural Competencies/ Clinical Skills	Clinical Requirements	Assessment Methods
Geriatric ward	Develops skill in geriatric assessment and providing care to patients with geriatric illness	and assessment of Geriatric patient	Care of normal and geriatric patient	Clinical evaluationCare plan



(Deemed University u/s of UGC Act,1956)
Grade 'A ++' Accredited by NAAC
B.Sc. NURSING CURRICULUM

X. Nursing Management of Patients in critical care units

A. Skill Lab

Use of manikins and simulators

- Assessment critically ill
- ET tube set up –suction
- TT suction
- Ventilator set up
- Chest drainage
- Bag mask ventilation
- Central & Peripheral line
- Pacemaker

Clinical area/unit	Duration (weeks)	Learning Outcomes	Procedural Competencies/ Clinical Skills	Clinical Requirements	Assessment Methods
Critical Care Unit	2	Develop skill in assessment of critically ill and providing care to patients with critical health conditions	 Assessment of critically ill patients Assisting in arterial puncture, ET tube intubation & extubation ABG analysis & interpretation - respiratory acidosis, respiratory alkalosis, metabolic acidosis, metabolic alkalosis Setting up of Ventilator modes and settings and care of patient on a ventilator Set up of trolley with instruments Monitoring and maintenance of Chest drainage system Bag and mask ventilation Assisting and maintenance of Central and peripheral lines invasive Setting up of infusion pump, defibrillator, Drug administration-infusion, intracardic, intrathecal, epidural, Monitoring pacemaker ICU care bundle Management of the dying patient in the ICU 	Hemodynamic monitoring Different scales used in ICU Communicating with critically ill patients	 Clinical evaluation OSCE RASS scale assessment Use of VAE bundle VAP, CAUTI, BSI Case Presentation



(Deemed University u/s of UGC Act,1956)
Grade 'A ++' Accredited by NAAC
B.Sc. NURSING CURRICULUM

ADULT HEALTH NURSING - II WITH INTEGRATED PATHOPHYSIOLOGY

(including Geriatric Nursing and Palliative Care Module): 25 MARKS

THEORY:

Item		Marks Allotted	Weightage	Marks
ASSIGNMENT				
Written Assignments (2 X 5) • Term Paper -1 • Concept Map -1		10 marks		
Presentation (2 X6 marks) • Seminar -1 • Panel Discussion-1		12 marks	40	
Group Project / Work / Report (1 x 6)	6 marks	40%	10	
Assessment of mandatory Module (Palliative care module)	10 marks			
Attendance		2 marks		
Sessional Examinations				
Sessional Exam I	30marks	60 marks	60%	15
Sessional Exam II	30marks			
Total		100	100%	25



(Deemed University u/s of UGC Act,1956)
Grade 'A ++' Accredited by NAAC
B.Sc. NURSING CURRICULUM

INTERNAL ASSESMENT: ADULT HEALTH NURSING - II WITH INTEGRATED PATHOPHYSIOLOGY

(including Geriatric Nursing and Palliative Care Module): -50 MARKS PRACTICAL

	MarksAllotted		
Item		Weightage	Marks
ASSIGNMENT			
Clinical Presentation -1	3		
Drug Report & Presentation - 1	2		
Case study Report including Care Plan	5		
Clinical Performance Evaluation	40%	20	
ENT, EYE, Burns ,Onco, Casualty, ICU			
End of Posting OSCE	5		
Completion of Procedure & Clinical Requirements	3		
Attendance	2		
Sessional Exam			
OSCE 10	30	60%	
DOPS 20			30
Total	60	100%	50



(Deemed University u/s of UGC Act,1956)
Grade 'A ++' Accredited by NAAC
B.Sc. NURSING CURRICULUM

OSCE

Exan	niner I	Examiner II			
Station I	Station I Station II		Station IV		
Manned	Unmanned	Manned	Unmanned		
5 minutes	5 minutes	5 minutes	5 minutes		
3 marks	2 marks	3 marks	2 marks		

Duration: 20 minutes

OSCE Marks: 10 (to be converted to 5 for End of Posting OSCE)

Directly Observed Practical in the Clinical Setting (DOP)

S.no	Procedure
1	Ear, Eye and Nasal Instillations
2	ENT Assessment
3	Eye Examination
4	Neuro Assessment
5	Tracheostomy care
6	Oral/Endotracheal Suctioning
7	Irrigations
8	Bandages
9	Catheterization and care
10	Wound Dressing



Station Number	Type of Station	Procedure	
1	Unmanned	ECG Interpretation	
2	Unmanned	ABG Analysis	
3	Unmanned	Drug Calculation/ Identification of Drug class and Mention Indications/ MOA	
4	Manned	Instillation of Medication - Eye	
5	Manned	Instillation of Medication - Ear	
6	Manned	Instillation of Medication - Nose	
7	Unmanned	Fluid Calculation in Burns	
8	Manned	Perform Ear Assessment	
9	Manned	Specific Cranial Nerve Assessment	
10	Manned	Set up a Syringe Pump	
11	Unmanned	Triage the scenarios given	
12	Unmanned	Identification of equipment and mention purpose	
13	Manned	Assess the LOC using GCS	
14	Manned	Demonstrate assessment of Visual Acuity	
15	Manned	Bag Mask Ventilation	
16	Manned	Counselling/Health Education	
17	Manned	Set up a Defibrillator	
18	Manned	Setting up equipment tray for Nursing procedures	
19	Manned	Cardiac Monitoring	
20	Manned	Mechanical Ventilator Set up & Identification of parameters	



(Deemed University u/s of UGC Act,1956) Grade 'A++' Accredited by NAAC B.Sc. NURSING CURRICULUM

FINAL ASSESMENT: ADULT HEALTH NURSING - II WITH

INTEGRATED PATHOPHYSIOLOGY

(including Geriatric Nursing and Palliative Care Module): -THEORY

S.No	Assessment	Marks		
1.	Internal Assessment	25		
2.	University Exam - Duration 3 hours	75		
	Grand Total			

FINAL ASSESMENT: ADULT HEALTH NURSING - II WITHINTEGRATED PATHOPHYSIOLOGY

(including Geriatric Nursing and Palliative Care Module): -PRACTICAL

S.No	Assessment	Marks		
1.	Internal Assessment	50		
2.	University Exam – OSCE -15 marks DOPS - 35 marks	50		
	Grand Total			

OSCE (University Exam)

Exar	miner I	Examiner II		
Station I	Station II	Station III	Station IV	
Manned	Unmanned	Manned	Unmanned	
5 minutes	5 minutes	5 minutes	5 minutes	
5 marks	3 marks	5 marks	2 marks	



(Deemed University u/s of UGC Act,1956)
Grade 'A++' Accredited by NAAC
B.Sc. NURSING CURRICULUM

PROFESSIONALISM, PROFESSIONAL VALUES & ETHICS INCLUDING BIOETHICS

PLACEMENT: IV SEMESTER

Course Code	Course/Subject Title	Lecture (L)	Lab /Skill Lab (SL)	Practical (P)	Total Credit (C)
PROF 230	Professionalism, Professional Values & Ethics Including Bioethics	1	-	-	1

DESCRIPTION:

This course is designed to help students to develop an understanding of professionalism and demonstrate professional behavior in their workplace with ethics and professional values. Further the students will be able to identify ethical issues in nursing practice and participate effectively in ethical decision making along with health team members.

COMPETENCIES: On completion of this course, the students will be able to

- 1. Describe profession and professionalism.
- 2. Identify the challenges of professionalism.
- 3. Maintain respectful communication and relationship with other health team members, patients and society.
- 4. Demonstrate professional conduct.
- 5. Describe various regulatory bodies and professional organizations related to nursing.
- 6. Discuss the importance of professional values in patient care.
- 7. Explain the professional values and demonstrate appropriate professional values in nursing practice.
- 8. Demonstrate and reflect on the role and responsibilities in providing compassionate care in the healthcare setting.
- 9. Demonstrate respect, human dignity and privacy and confidentiality to self, patients and their caregivers and other health team members.
- 10. Advocate for patients' wellbeing, professional growth and advancing the profession.
- 11. Identify ethical and bioethical concerns, issues and dilemmas in nursing and healthcare.
- 12. Apply knowledge of ethics and bioethics in ethical decision making along with health teammembers.
- 13. Protect and respect patient's rights



(Deemed University u/s of UGC Act,1956) Grade 'A++' Accredited by NAAC B.Sc. NURSING CURRICULUM

PROFESSIONALISM, PROFESSIONAL VALUES

ÐICS INCLUDING BIOETHICS:

PROGRAMME OUTCOME AND COURSE OUTCOME MAPPING

Course Outcomes		PO1	P02	PO3	P04	P05	90d	PO7	PO8	PO9	PO10
CO73	Describes professionalism, Professional Values & Conduct	×				×					
	Illustrates Ethics and Bioethics in relation to nursing & health care.					×					

			Competency	Integration	
Course	Outcomes	Units	Level	Vertical Horizonta	
CO73	Describes professionalism, Professional Values & Conduct		Knows	Nursing research	
CO74	Illustrates Ethics and Bioethics in relation to nursing & health care.	III	Knows		



Unit	Time (Hrs)	Learning Outcomes	Content	Teaching /Learning Activities	Assessment Methods
I	5 (T)	attributes of professionalism Identify the challenges of	 Definition and characteristics of professionalism Concepts, attributes and indicators of professionalism Challenges of professionalism 	Lecture cum Discussion	Short answer Essay Objective type
		professionalism Maintain respectful communication	Personal identity vs professional identity Preservation of self-integrity: threatto integrity, Deceiving patient: withholding information and falsifying records	• Debate	
		and relationship with other health team members, patients and society	 Communication & Relationship with team members: Respectful and open communication and relationship pertaining to relevant interests for ethical decision making Relationship with patients and 	• Role play	
		Demonstrate professional conduct	society Professional Conduct Following ethical principles Adhering to policies, rules and		
		Respect & maintain professional boundaries between patients, colleagues and	regulation of the institutions • Professional etiquettes and behaviours • Professional grooming: Uniform, Dresscode • Professional boundaries: Professional relationship with the patients, caregivers and team members	Case based discussion	Visit reports
		Describe the roles and responsibilitie sof regulatory	Regulatory Bodies & Professional Organizations: Roles & Responsibilities • Regulatory bodies: Indian Nursing Council, State Nursing Council Professional Organizations: Trained Nurses	Lecture cum Discussion	
		bodies & professional organizations	Association of India (TNAI), Student Nurses Association (SNA), Nurses League of Christian Medical Association of India, International Council of Nurses (ICN) and International Confederation of Midwives	Visit to INC, SNC,TNAI	



Unit	Time (Hrs)	Learning Outcomes	Content	Teaching /Learning Activities	Assessment Methods
II	5 (T)	Discuss the	PROFESSIONAL VALUES	Lecture	Short answer
		importance of professional values	 Values: Definition and characteristics of values Value clarification Personal and professional values Professional socialization: Integration of professional values with personal 	cum Discussion Value clarification	Essay Assessment of student's behavior with patients and families
		between personal values and professional values Demonstrate appropriate professional values in nursing practice	 values Professional values in nursing Importance of professional values in nursing and health care Caring: definition, and process Compassion: Sympathy Vs empathy, Altruism Conscientiousness Dedication/devotion to work Respect for the person- Human dignity Privacy and confidentiality: Incidental disclosure Honesty and integrity: Truth telling Trust and credibility: Fidelity, Loyalty Advocacy: Advocacy for patients, work environment, nursing education and practice, and for advancing the profession 	exercise Interactive learning Story telling Sharing experiences Scenario based discussion	



Unit	Time (Hrs)	Learning Outcomes	Content	Teaching /Learning Activities	Assessment Methods
III	10 (T)	Define	ETHICS & BIOETHICS	Lecture cum	Short answer
		ethics & bioethics	Definitions: Ethics, Bioethics	discussion	Essay
		bloethics	and Ethical Principles	Group discussion	Quiz
		Explain	Beneficence	with	Reflective diary
		ethical	Non-maleficence: Patient safety,	examples Flipping/ self- directed learning	Case report
		principles	protecting patient from harm,		Attitude test
			Reporting errors		Assessment of
		Identify ethical	Justice: Treating each person as equal	• Role play	assignment
		concerns	Care without discrimination,	Story telling	
			equitable access to care and safety	• Sharing experiences	
			ofthe public	Case based Clinical	
			Autonomy: Respects patients'		
			autonomy, Self-determination,	discussion	
			Freedom of choice	Role modeling	
		Ethical	Ethical issues and ethical	Group exercise on ethical decision- making	
			dilemma: Common		
			ethicalproblems		
		issues and	Conflict of interest	following	
		dilemmas in health	Paternalism	steps on a given	
		care	• Deception	scenario	
			Privacy and confidentiality	Assignment	
			Valid consent and refusal		
			Allocation of scarce nursing resources		
			Conflicts concerning new technologies		
			Whistle-blowing		



(Deemed University u/s of UGC Act,1956) Grade 'A++' Accredited by NAAC

Grade 'A++' Accredited by NAAC B.Sc. NURSING CURRICULUM

Unit	Time (Hrs)	Learning Outcomes	Content	Teaching /Learning Activities	Assessment Methods
			Beginning of life issues		
			o Abortion		
			Substance abuse		
			○ Fetal therapy		
			Selective deduction		
			o Intrauterine treatment of fetal conditions		
			 Mandated contraception 		
			○ Fetal injury		
			Infertility treatment		
			• End of life issues		
			○ End of life		
			○ Euthanasia		
			o Do Not Resuscitate (DNR)		
			• Issues related to psychiatric care		
			o Non compliance		
			Restrain and seclusion Refuse to take food		
			Process of ethical decision making		
			Assess the situation (collect information)		
		Explain	Identify the ethical problem		
		process of ethical	Identify the alternative decisions		
		decision	Choose the solution to the ethical decision		
		making and	Implement the decision		
		apply knowledge of	Evaluate the decision		
		ethics and bioethics in	Ethics committee: Roles and responsibilities		
		making ethical	Clinical decision making		
		decisions	Research		
			Code of Ethics		
			International Council of Nurses (ICN)		
		Explain code of ethics	Indian Nursing Council		
		stipulated by ICN and INC			



${\bf MGM\ INSTITUTE\ OF\ HEALTH\ SCIENCES}$

KAMOTHE, NAVI MUMBAI

(Deemed University u/s of UGC Act,1956) Grade 'A++' Accredited by NAAC

B.Sc. NURSING CURRICULUM

Unit	Time (Hrs)	Learning Outcomes	Content	Teaching /Learning Activities	Assessment Methods
		Protect and respect	Patients' Bill of Rights-17 patients' rights (MoH&FW, GoI)		
		patients' rights	Right to emergency medical care		
			Right to safety and quality care according to standards		
			3. Right to preserve dignity		
			4. Right to nondiscrimination		
			5. Right to privacy and confidentiality		
			6. Right to information		
			7. Right to records and reports		
			8. Right to informed consent		
			9. Right to second opinion		
			10. Right to patient education		
			11. Right to choose alternative treatment options if available		
			12. Right to choose source for obtaining medicines or tests		
			13. Right to proper referral and transfer, which is free from perverse commercial influences		
			14. Right to take discharge of patient or receive body of deceased from hospital		
			15. Right to information on the rates to be charged by the hospital for each type of service provided and facilities available on a prominent display board and a brochure		
			16. Right to protection for patients involved in clinical trials, biomedical and health research		
			Right to be heard and seek redressal		



(Deemed University u/s of UGC Act,1956) Grade 'A++' Accredited by NAAC B.Sc. NURSING CURRICULUM

INTERNAL ASSESSMENT: PROFESSIONALISM, PROFESSIONAL VALUES & ETHICS INCLUDING BIOETHICS

Item	Marks allotted	Weightage	Marks
Assignment	1	1	
 Written Assignment -2 x 5 Reflective diary on Professional Conduct-1 Term Paper -1 	10 marks	40%	10
Presentation (2 x 6 marks) • Role Play • Debate	12 marks		
Group Project (1x 6 marks)	06 marks		
Attendance	02 marks		
Internal Examination			
First Sessional Exam	30 marks		15
Second Sessional Exam	30 marks	60%	
Total	90 marks	100%	25

FINAL ASSESSMENT: PROFESSIONALISM, PROFESSIONAL VALUES & ETHICS INCLUDING BIOETHICS

S.No	Assessment	Marks
1.	Internal Assessment	25
2.	End Semester College Exam	25
	Grand Total	50



(Deemed University u/s of UGC Act,1956) **Grade 'A++' Accredited by NAAC**

B.Sc. NURSING CURRICULUM

FIFTH SEMESTER



(Deemed University u/s of UGC Act,1956) **Grade 'A ++' Accredited by NAAC**

Credit Distribution in Fifth Semester of B.Sc Nursing Programme

Course Code	Course/Subject Title	Lecture (L)	Lab/Skill Lab (SL)	Practical (P)	Total Credit (C)
N-CHN(I) 301	Child Health Nursing I including Essential NewbornCare (ENBC), FBNC, IMNCI and PLS, modules	3	1	2	6
N-MHN(I) 305	Mental Health Nursing I	3	-	1	4
N-COMH(I)310	Community Health Nursing Iincluding Environmental Science & Epidemiology	5	-	2	7
EDUC 315	Educational Technology/Nursing Education	2	1	-	3
N-FORN 320	Introduction to Forensic Nursing and Indian laws	1	-	-	1
SSCC(I) 325	Self-study/Co-curricular	-	-	-	-
	Total	14	2	5	21

Fifth Semester Hours Distribution per Week

		H	Iours Per we	ek		Total
Course Code	Course/Subject Title	Lecture (L)	Lab /Skill Lab (SL)	Practical (P)	Hours Per Week	Hours 20 week
N-CHN(I) 301	Child Health Nursing I including Essential Newborn Care (ENBC), FBNC, IMNCI and PLS, modules	3	2	8	13	260
N-MHN(I) 305	Mental Health Nursing I	3	-	4	7	140
N-COMH(I)310	Community Health Nursing I including Environmental Science & Epidemiology	5	-	8	13	260
EDUC 315	Educational Technology/Nurs ingEducation	2	-	2	4	80
N-FORN 320	Introduction to Forensic Nursing and Indian laws	1	-	-	1	20
SSCC(I) 325	Self-study/Co-curricular	2	-	-	-	40
Te	OTAL	16	2	22	40	800



(Deemed University u/s of UGC Act,1956) **Grade 'A ++' Accredited by NAAC**

CHILD HEALTH NURSING - I

PLACEMENT: V SEMESTER

Course Code	Course/Subject Title	Lectu	re(L)	Lab/Sl (SL)	killLab	Practica	l(P)	Total C	redit
N-CHN(I) 301	Child Health Nursing I including	Credits	Hrs	Credits	Hrs	Credits	Hrs	Credits	Hrs
501	Essential Newborn Care (ENBC), FBNC, IMNCI and PLS, modules	3	60	1	40	2	160	6	260

DESCRIPTION: This course is designed for developing an understanding of the modern approach to child-care, identification, prevention and nursing management of common health problems of neonates and children.

COMPETENCIES: On completion of the course, the students will be able to

- 1. Develop understanding of the history and modern concepts of child health and child-care.
- 2. Explore the national child welfare services, national programs and legislation in the light of National Health Policy2017.
- 3. Describe the role of preventive pediatrics and perform preventive measures towards accidents.
- 4. Participate in national immunization programs/Universal Immunization Program (UIP).
- 5. Identify the developmental needs of children and provide parental guidance.
- 6. Describe the principles of child health nursing and perform child health nursing procedures.
- 7. Demonstrate competencies in newborn assessment, planning and implementation of care to normal and high-risk newborn including neonatal resuscitation.
- 8. Apply the principles and strategies of Integrated management of neonatal and childhood illness (IMNCI).
- 9. Apply the knowledge of pathophysiology and provide nursing care to children with respiratory system disorders.
- 10. Identify and meet childhood emergencies and perform child CPR.



(Deemed University u/s of UGC Act,1956) **Grade 'A ++' Accredited by NAAC**

CHILD HEALTH NURSING - I PROGRAMME OUTCOME AND COURSE OUTCOME MAPPING

		11	2	3	4	5	90	7	8	60	PO10
	Course Outcomes	P01	P02	P03	P04	P05	P06	P07	P08	P09	PC
Theory	y										
CO 75	Explains the modern concepts and principles of child health nursing.	X					X				
CO 76	Describes the normal and altered growth and development of children at different age groups.		X								
CO 77	Discusses management of new born care & common neonatal problems.	х					X				
CO 78	Develops care plan for hospitalized child with respiratory & Endocrine Diseases.	X					X				
CO 79	Describes management of childhood emergencies.	X				X	X				
CO 80	Assesses Growth & Development of children.			X			X				
CO 81	Provides nursing care to critically ill children.		X				X				
CO 82	Demonstrates competency in caring children with medical & surgical disorders.		X								
CO 83	Develops Competency in managing childhood emergencies.		X				X				



Course	Outcomes		Competency	Integration		
		Units	Level	Vertical	Horizontal	
Theory	y					
CO 75	Explains the modern concepts and principles of child health nursing.	I	Knows		-	
CO 76	Describes the normal and altered growth and development of children at different age groups.		Shows	Child Health Nursing II	-	
CO 77	Discusses management of new born care & common neonatal problems.		Knows How	OBG Nursing	-	
CO 78	Develops care plan for hospitalized child with respiratory & Endocrine Diseases.		Shows	Child Health Nursing II	-	
CO 79	Describes management of childhood emergencies.	VI	Shows	Child Health Nursing II	-	
Practica	ા					
CO 80	Assesses Growth & Development of children.	I, II	Does	Child Health Nursing II	-	
CO 81	Provides nursing care to critically ill children.	III	Does	Child Health Nursing II	-	
CO 82	Demonstrates competency in caring children with medical & surgical disorders.		Does	Child Health Nursing II	-	
CO 83	Develops Competency in managing childhood emergencies.	IV,VI	Does	Child Health Nursing II & OBG Nursing I	-	



(Deemed University u/s of UGC Act,1956) **Grade 'A ++' Accredited by NAAC**

COURSE OUTLINE

T – Theory, L/SL – Lab/Skill Lab

Unit	Time (Hrs)	Learning Outcomes	Content	Teaching/ Learning Activities	Assessment Methods
I	10 (T) 10 (L)	Explain the modern concept of child-care	Introduction: Modern concepts of child-care Historical development of child health Philosophy and modern concept of child-care Cultural and religious considerations in child-care National policy and legislations in relation to child health and welfare National programs and agencies related to welfare services to the children Internationally accepted rights of the child Changing trends in hospital care, preventive, promotive and curative aspect of child health Preventive pediatrics: Concept Immunization Immunization Temporary and Under-five Clinics/Well-baby clinics Preventive measures towards accidents	Lecture Discussion Demonstration of common pediatric procedures	Short answer Objective type Assessment ofskills with checklist



Unit	Time (Hrs)	Learning Outcomes	Content	Teaching/ Learning Activities	Assessmen tMethods
		List major causes of death during infancy, early & late childhood Differentiate betweenan adult and child in terms of illness and response Describe the major functions & role of thepediatric nurse in caring for a hospitalized child. Describe the principles of child health nursing and perform child health nursing procedures	 Child morbidity and mortality rates Difference between an adult and child which affect response to illness Physiological Psychological Social Immunological Hospital environment for sick child Impact of hospitalization on the child and family Communication techniques for children Grief and bereavement The role of a child health nurse in caring for a hospitalized child Principles of pre and postoperative care of infants and children. Child Health Nursing procedures: Administration of medication: oral, I/M, & I/V Calculation of fluid requirement Application of restraints Assessment of pain in children.		
П	12 (T)	Describe the normalgrowth and development of children at differentages Identify the needs of children at different ages & provide parental guidance Identify the nutritionalneeds of children at different ages & ways	 The Healthy Child Definition and principles of growth and development Factors affecting growth and development Growth and development from birth to adolescence Growth and developmental theories (Freud, Erickson, Jean Piaget, Kohlberg) The needs of normal children through the stages of developmental and parental guidance 	 Lecture Discussion Demonstration Developmental study of infant and children Observation studyof normal & sick child Field visit to Anganwadi, childguidance clinic Videos on breastfeeding 	Short answer Objective type Assessment offield visits and developmental study reports



Unit	Time (Hrs)	Learning Outcomes	Content	Teaching/ Learning Activities	Assessment Methods
		of meeting needs Identify the role of play for normal & sick children	 Nutritional needs of children and infants breast feeding exclusive breast feeding Supplementary/artificial feeding and weaning Baby friendly hospital concept Types and value of play and selection of play material 	 Clinical practice/field Refer /Consult MAA Mothers Absolute Affection Program for Breast Feeding Module (National Guidelines) 	
III		Provide care to normal and high- risk neonates Perform neonatal resuscitation	Nursing care of neonate: • Appraisal of Newborn • Nursing care of a normal newborn / essential newborn care • Neonatal resuscitation • Nursing management of lowbirth	Modular based teaching: ENBC and FBNC module (oral drills, videos, self-evaluation exercises)	OSCEShort answerObjective type
		Recognize and manage common neonatal problems	weight baby Kangaroo mother care Nursing management of common neonatal disorder Hyperbilirubinemia Hypothermia Hyperthermia Metabolic disorder Neonatal infections Neonatal seizures Respiratory distresssyndrome Retinopathy of Prematurity Organization of neonatal care unit	 Workshop on neonatal resuscitation: NRP module Demonstration Practice Session Clinical practice Lecture Discussion 	
IV		Apply principles and strategies of IMNCI	Integrated management of neonatal and childhood Illnesses	Modular based teaching: IMNCI module • Clinical practice /field	• OSCE
V	8 (T)	management of	Nursing management in common childhood diseases Respiratory system: Identification and Nursing management of congenital malformations Congenital disorders: Tracheoesophageal fistula, Diaphragmatic hernia	 Lecture Discussion Demonstration Practice session Clinical practice 	 Short answer Objective type Assessment of skills with checklist



(Deemed University u/s of UGC Act,1956)

Grade 'A ++' Accredited by NAAC

CHILD HEALTH NURSING - I & II CLINICAL

(3 Credits – 240 hours) PLACEMENT: V & VI SEMESTER

PRACTICUM: Skill Lab: 1 Credit (40 hours)

Clinical: V SEMESTER – 2 Credits (160 hours) VI SEMESTER – 1 Credit (80 hours)

PRACTICE COMPETENCIES: On completion of the course, the students will be able to

- 1. Perform assessment of children: health, developmental & anthropometric.
- 2. Provide nursing care to children with various medical disorders.
- 3. Provide pre & postoperative care to children with common pediatric surgical conditions/ malformation.
- 4. Perform immunization as per NIS.
- 5. Provide nursing care to critically ill children.
- 6. Give health education/nutritional education to parents.
- 7. Counsel parents according to identified counseling needs.

Skill Lab

Use of Manikins and Simulators PLS, CPAP, Endotracheal Suction

Pediatric Nursing Procedures:

- Administration of medication Oral, IM & IV
- Oxygen administration
- Application of restraints
- Specimen collection
- Urinary catheterization and drainage
- Ostomy care
- Feeding NG, gastrostomy, Jejunostomy
- Wound dressing
- Suture removal



(Deemed University u/s of UGC Act,1956) **Grade 'A ++' Accredited by NAAC**

CLINICAL POSTINGS 8 weeks × 30 hours per week (5 weeks + 3 weeks)

Clinical area/unit	Duration (Weeks)	Learning Outcomes	Procedural Competencies/ Clinical Skills	Clinical Requirements	Assessment Methods
Pediatric Medical Ward	V Sem – 2 weeks VI Sem – 1 week	Provide nursing care to children with various medical disorders	 Taking pediatric history Physical examination & assessment of children Administration of oral, I/M, & I/V medicine/fluids Calculation of fluidreplacement Preparation of different strengths of I/V fluids Application of restraints Administration of O2 inhalation by different methods Baby bath/sponge bath Feeding children by Katori spoon, Paladai cup Collection of specimens for common investigations Assisting with common diagnostic procedures Teaching mothers/ parents Malnutrition Oral rehydration therapy Feeding & Weaning Immunization schedule Play therapy 	 Nursing care plan – 1 Case study presentation – 1 Health talk – 1 	Assess performance with rating scale Assess each skill with checklist OSCE/OSPE Evaluation of case study/ presentation & health education session Completion of activity record
Pediatric Surgical Ward	V Sem – 2 weeks VI Sem – 1 week	Recognize different pediatric surgical conditions/ malformations Provide pre & post-operative care to children with common paediatric surgical conditions/ malformation Counsel & educate parents	 Calculation, preparation & administration of I/V fluids Bowel wash, insertion of suppositories Care for ostomies: Colostomy Irrigation Ureterostomy Enterostomy Urinary catheterization & drainage Feeding Naso-gastric Gastrostomy 	 Nursing care plan – 1 Case study/ presentation – 1 	 Assess performance with rating scale Assess each skill with checklist OSCE/OSPE Evaluation of case study/ presentation Completion of activity record



Clinical area/unit	Duration (Weeks)	Learning Outcomes	Procedural Competencies/ Clinical Skills	Clinical Requirements	Assessment Methods
Pediatric OPD/ Immunization room	V Sem – 1 week	 Perform assessment of children: health, developmental & anthropometric Perform immunization Give health education/ nutritional education 	 Jejunostomy Care of surgical wounds Dressing Suture removal Assessment of children Health assessment Developmental assessment Anthropometric assessment Nutritional assessment Immunization Health/Nutritional education 	• Growth and developmental study: Infant – 1 Toddler – 1 Preschooler – 1 Schooler – 1 Adolescent – 1	 Assess performance with rating scale Completion of activity record.
NICU & PICU	VI Sem – 1 week	Provide nursing care to critically ill children	 Care of a baby in incubator/warmer Care of a child on ventilator, CPAP Endotracheal Suction Chest Physiotherapy Administration of fluids with infusion pumps Total Parenteral Nutrition Phototherapy Monitoring of babies Recording & reporting Cardiopulmonary Resuscitation (PLS) 	 Newborn assessment – 1 Nursing Care Plan – 1 	Assess performance with rating scale Evaluation of observation report Completion of activity record



(Deemed University u/s of UGC Act,1956) **Grade 'A ++' Accredited by NAAC**

INTERNAL ASSESMENT: CHILD HEALTH NURSING – I THEORY (25 marks)

Item	Marks Allotted	Weightage	Marks
ASSIGNMENT			
Written Assignments (2 X 5 marks)	10		
• Term Paper -1			
Concept Map-1			
Presentation (2 X 6 marks) • Seminar -1 • Panel discussion -1	12	40%	10
Group Project / Work / Report (1 x 6 marks)	6		
Assessment of mandatory Module	10		
ENBC, FBNBC, IMNCI & PLS			
Attendance	2		
Sessional Examinations		60%	15
Sessional Exam I 30marks	60		
Sessional Exam II 30marks			
Total	100	100%	25



(Deemed University u/s of UGC Act,1956) **Grade 'A ++' Accredited by NAAC**

INTERNAL ASSESMENT: CHILD HEALTH NURSING – I PRACTICAL (25 marks)

Item	Marks Allotted	Weightage	Marks	
ASSIGNMENT				
Clinical Presentation -1		3		
Drug Report & Preseantation-1		2		
Case study Report including Care plan -1	5			
Clinical Performance Evaluation:		10	40%	10
Medical, Surgical, ICU				
End of Posting OSCE:		5		
Completion of Procedure & Clinical Requirements		3		
Attendance		2		
Sessional Exam				
OSCE	10 marks	30	60%	
DOPS	20 marks		00 /0	15
Total		60	100%	25



(Deemed University u/s of UGC Act,1956) **Grade 'A ++' Accredited by NAAC**

OSCE (Sessional Exam)

Exar	niner I	Examiner II			
Station I	Station II	Station III	Station IV		
Manned	Unmanned	Manned	Unmanned		
5 minutes	5 minutes	5 minutes	5 minutes		
3 marks	2 marks	3 marks	2 marks		

Duration: 20 minutes

OSCE Marks: 10 (to be converted to 5 for End of Posting OSCE)

Directly Observed Practical in the Clinical Setting (DOP)

S.No	Procedure
1	Pediatric History collection
2	Pediatric Physical Examination
3	Feeding children
4	Insertion of suppositories
5	Administration of Oral Medication
6	Administration of IV Fluid administration



Grade 'A ++' Accredited by NAAC

OSCE Bank for Practical Examination:

Station Number	Type of Station	Skill
1	Unmanned	Application of Restraints
2	Unmanned	Preparation of different Fluid strength
3	Unmanned	Calculation & Preparation of IV Fluids
4	Manned	Administration of O 2
5	Manned	Naso gastric Feeding
6	Manned	PLS



(Deemed University u/s of UGC Act,1956)

Grade 'A ++' Accredited by NAAC

MENTAL HEALTH NURSING - I

PLACEMENT: V SEMESTER

Course Code	Course/Subject Title	Lecture(L)		Lab/Si (SL)	killLab	Practical(P)		Total Cı (C)	redit
N-MHN(I) 305	Mental Health Nursing I	Credits	Hrs	Credits	Hrs	Credits	Hrs	Credits	Hrs
		3	60	=	-	1	80	4	140

DESCRIPTION: This course is designed to develop basic understanding of the principles and standards of mental healthnursing and skill in application of nursing process in assessment and care of patients with mental health disorders.

COMPETENCIES: On completion of the course, the students will be competent to;

- 1. Trace the historical development of mental health nursing and discuss its scope.
- 2. Identify the classification of the mental disorders.
- 3. Develop basic understanding of the principles and concepts of mental health nursing.
- 4. Apply the Indian Nursing Council practice standards for psychiatric mental health nursing in supervised clinical settings.
- 5. Conduct mental health assessment.
- 6. Identify and maintain therapeutic communication and nurse patient relationship.
- 7. Demonstrate knowledge of the various treatment modalities and therapies used in mental disorders.
- 8. Apply nursing process in delivering care to patients with mental disorders.
- 9. Provide nursing care to patients with schizophrenia and other psychotic disorders based on assessment findings and treatment/therapies used.
- 10. Provide nursing care to patients with mood disorders based on assessment findings and treatment/therapies used.
- 11. Provide nursing care to patients with neurotic disorders based on assessment findings and treatment/ therapies used.



(Deemed University u/s of UGC Act,1956) **Grade 'A ++' Accredited by NAAC**

MENTAL HEALTH NURSING - I PROGRAMME OUTCOME AND COURSE OUTCOME MAPPING

	Course Outcomes	P01	P02	PO3	P04	PO5	P06	PO7	P08	P09	P010
Theory				<u> </u>	<u> </u>		[[
CO 84	Describes the trends, concepts and principles of mental health nursing.	X					X				
CO 85	Describes therapeutic communication techniques in assessing mental health status of patients.				X						
CO 86	Determines the treatment modalities and therapies used in mental health disorders.						X				
CO 87	Explains the management of patients with neurotic, psychotic and Mood disorders.						X				
Practica	al			•	•		'	'	•	•	
CO 88	Assesses mental health status of patients.		X	X							
CO 89	Demonstrates competency in therapeutic communication techniques		X			Х					
CO 90	Provides individual & group psycho education.		X			Х					
CO 91	Assists for various treatment modalities and therapies used in mental health disorders.		X								



Course Outcomes			Competency	Integration			
			Level	Vertical	Horizontal		
Theor	y						
CO 84	Describes the trends, concepts and principles of mental health nursing.	I,II	Knows	Sociology	-		
CO 85	Describes therapeutic communication techniques in assessing mental health status of patients.		Shows How	Psychology Mental health Nursing II	-		
CO 86	Determines the treatment modalities and therapies used in mental health disorders.		Knows How	Mental health Nursing II	-		
CO 87	Explains the management of patients with neurotic, psychotic and Mood disorders.		Knows How	Psychology	-		
Practica	al	<u> </u>					
CO 88	Assesses mental health status of patients.	III	Does		-		
CO 89	Demonstrates competency in therapeutic communication techniques	IV	Does	Psychology Mental health Nursing II	-		
CO 90	Provides individual & group psycho education.	II	Does	- Mental health Nursing II	-		
CO 91	Assists for various treatment modalities and therapies used in mental health disorders.		Does	- Mental health Nursing II	-		



Grade 'A ++' Accredited by NAAC

COURSE OUTLINE

T – Theory

	Time Hrs)	Learning Outcomes	Content	Teaching/Learning Activities	Assessment Methods
I 6		Describe the historical development & current trends in mental health nursing Discuss the scope of mental health nursing Describe the conceptof normal & abnormal behaviour	 Introduction Perspectives of Mental Health and MentalHealth Nursing, evolution of mental health services, treatments and nursing practices Mental health team Nature & scope of mental health nursing Role & functions of mental health nursein various settings and factors affecting the level of nursing practice Concepts of normal and abnormalbehaviour 	• Lecture cum Discussion	EssayShort answer
II 10		Define the various terms used in mentalhealth Nursing Explain the classification of mental disorders Explain the psychodynamics ofmaladaptive behaviour Discuss the etiological factors & psychopathology of mental disorders Explain the principlesand standards of Mental Health Nursing Describe the conceptual models ofmental health nursing	Principles and Concepts of Mental HealthNursing Definition: mental health nursing andterminology used Classification of mental disorders: ICD11,DSM5, Geropsychiatry manual classification Review of personality development, defense mechanisms Etiology bio-psycho-social factors Psychopathology of mental disorders: review of structure and function of brain, limbic system and abnormal neurotransmission Principles of Mental Health Nursing Ethics and responsibilities Practice Standards for Psychiatric Mental Health Nursing (INC practice standards) Conceptual models and the role of nurse: Existential model	 Lecture cum Discussion Explain using Charts Review of personality development 	• Essay • Short answer



Unit	Time (Hrs)	Learning Outcomes	Content	Teaching/Learning Activities	Assessment Methods
			o Psychoanalytical models		
			 Behavioural model 		
			 Interpersonal model 		
			• Preventive psychiatry and rehabilitation		
Ш	6 (T)	Describe nature, purpose and processof assessment of mental health status		 Lecture cum Discussion Demonstration Practice session Clinical practice 	EssayShort answerAssessment of mental health status
IV	6 (T)	Identify therapeutic communication & techniques Describe therapeutic relationship Describe therapeutic impasses and its interventions	 Nurse-Patient Relationship Therapeutic communication: Types, techniques, characteristics and barriers Therapeutic nurse-patient relationship 		EssayShort answerOSCE
V	10 (T)	Explain treatment modalities and therapies used in mental disorders androle of the nurse	Treatment modalities and therapies usedin mental disorders • Physical therapies: Psychopharmacology, • Electro Convulsive therapy • Psychological Therapies: Psychotherapy, Behaviour therapy, CBT	 Lecture cum Discussion Demonstration Group work Practice session Clinical practice 	EssayShort answerObjective type
VI	8 (T)	Describe the etiology, psycho-dynamics/ pathology, clinical manifestations, diagnostic criteria and management of patients with Schizophrenia, and other psychotic disorders	Nursing management of patient withSchizophrenia, and other psychotic disorders • Prevalence and incidence • Classification • Etiology, psychodynamics,	 Lecture and Discussion Case discussion Case presentation Clinical practice 	 Essay Short answer Assessment of patient management problems



Unit	Time	I coming Outcomes	Content	Teaching/Learning	Aggaggmant
UIII	Time (Hrs)	Learning Outcomes	Content	Activities	Assessment Methods
			 Nursing process Nursing Assessment: History, Physical and mental assessment Treatment modalities and nursing management of patients with Schizophrenia and other psychotic disorders Geriatric considerations and considerations for special populations Follow up and home care andrehabilitation 		
VII	6 (T)	Describe the etiology,psychodynamics, clinical manifestations, diagnostic criteria and management of patients with mood disorders	 Nursing management of patient with mood disorders Prevalence and incidence Mood disorders: Bipolar affective disorder, mania depression and dysthymiaetc. Etiology, psycho dynamics, clinical manifestation, diagnosis Nursing Assessment History, Physical and mental assessment Treatment modalities and nursing management of patients with mood disorders Geriatric considerations/ considerationsfor special populations Follow-up and home care and rehabilitation 	 Lecture and Discussion Case discussion Case presentation Clinical practice 	 Essay Short answer Assessment ofpatient managemen t problems
VIII	8 (T)	Describe the etiology,psychodynamics, clinical manifestations, diagnostic criteria and management of patients with neurotic, stress related and somatization disorders	Nursing management of patient with neurotic, stress related and somatisation disorders • Prevalence and incidence • classifications • Anxiety disorders – OCD, PTSD, Somatoform disorders, Phobias, Disassociative and Conversion disorders • Etiology, psychodynamics, clinicalmanifestation, diagnostic criteria/ formulations • Nursing Assessment: History, Physicaland mental assessment • Treatment modalities and nursing management of patients with neurotic andstress related disorders • Geriatric considerations/ considerationsfor special populations • Follow-up and home care and rehabilitation	 Lecture and Discussion Case discussion Case presentation Clinical practice 	 Essay Short answer Assessment ofpatient management problems



(Deemed University u/s of UGC Act,1956) **Grade 'A ++' Accredited by NAAC**

CLINICAL PRACTICUM MENTAL HEALTH NURSING - I & II

PLACEMENT: SEMESTER V & VI

MENTAL HEALTH NURSING - I – 1 Credit (80 hours)

MENTAL HEALTH NURSING - II – 2 Credits (160 hours)

PRACTICE COMPETENCIES: On completion of the course, the students will be able to:

- 1. Assess patients with mental health problems/disorders
- 2. Observe and assist in various treatment modalities or therapies
- 3. Counsel and educate patients and families
- 4. Perform individual and group psychoeducation
- 5. Provide nursing care to patients with mental health problems/disorders
- 6. Motivate patients in the community for early treatment and follow up
- 7. Observe the assessment and care of patients with substance abuse disorders in deaddiction centre.



(Deemed University u/s of UGC Act,1956)

Grade 'A ++' Accredited by NAAC

CLINICAL POSTINGS

(8 weeks \times 30 hours per week = 240 hours)

Clinical Area/Unit	Duration (Weeks)	Learning Outcomes	Skills/Procedura lCompetencies	Clinical Requirements	Assessments Methods
Psychiatri cOPD	2	 Assess patients with mental health problems Observe and assist in therapies Counsel and educate patients, and families 	 History taking Perform mental status examination (MSE) Observe/practice Psychometric assessment Perform Neurological examination Observing and assisting intherapies Individual and group psycho-education Mental hygiene practice education Family psycho-education 	 History taking and Mental status examination – 2 Health education – 1 Observation report of OPD 	 Assess performance with rating scale Assess each skill with checklist Evaluation of health education Assessment of observation report Completion of activity record
Child Guidanc eclinic	1	 Assess children with various mental health problems Counsel and educate children, families and significant others 	 History & mental statusexamination Observe/practice psychometric assessment Observe and assist in varioustherapies Parental teaching for childwith mental deficiency 	 Case work – 1 Observation report of different therapies – 1 	 Assess performance with rating scale Assess each skill with checklist Evaluation of the observation report
Inpatient ward	4	 Assess patients with mental health problems Provide nursing care for patients with various 	 History taking Mental status examination(MSE) Neurological examination Assisting in psychometric 	 Give care to 2-3 patients with various mental disorders Case study – 1 	 Assess performance with rating scale Assess each skill with checklist



Clinical	Duration	Learning	Skills/Procedural	Clinical	Assessment
Area/Unit	(Weeks)	Outcomes	Competencies	Requirements	sMethods
		mental health problems Assist in various therapies Counsel and educate patients, families and significant others		 Care plan Clinical presentation – 1 Process recording – 2 Maintain drugbook 	 Evaluation of thecase study, care plan, clinical presentation, process recording Completion of activity record
Community psychiatry & Deaddiction centre		 Identify patients with various mental disorders Motivate patients for early treatment and follow up Assist in followup clinic Counsel and educate patient, family and community Observe the assessment and care of patients at deaddiction centre 	Conduct home visit and casework	 Case work – 1 Observation report on fieldvisits Visit to deaddiction centre 	 Assess performance withrating scale Evaluation of case work and observation report Completion of activity record



(Deemed University u/s of UGC Act,1956)

Grade 'A ++' Accredited by NAAC

INTERNAL ASSESMENT: MENTAL HEALTH NURSING – I

THEORY (25 marks)

THEORT (25 marks)									
Item		Marks Allotted	Weightage	Marks					
ASSIGNMENT									
Written Assignments (2 X 5 mark	s)	10							
• Term Paper -1									
• Concept Map -1									
Presentation (2 X 6 marks) • Seminar -1		12							
• Role Play -1			40%	10					
Group Project / Work /Report (1	x 6 marks)	6							
Attendance		2							
Sessional Examinations			60%	15					
Sessional Exam I	30marks	60							
Sessional Exam II	30marks								
	Total	90	100%	25					



(Deemed University u/s of UGC Act,1956) **Grade 'A ++' Accredited by NAAC**

INTERNAL ASSESMENT: MENTAL HEALTH NURSING – II PRACTICAL (25 marks)

Item	Marks Allotted	Weightage	Marks	
ASSIGNMENT				
Clinical Presentation -1		3		
Drug Report & Presentation -1		2	_	
Case study Report including Care Plan -1		5	_	
Clinical Performance Evaluation - 2		10	40%	10
End of Posting OSCE:		5		
Completion of Procedure & Clinical Requ	irements	3		
Attendance		2	_	
Sessional Exam				
OSCE	10 marks	30	60%	
DOPS	20 marks			15
Total		60	100%	25



(Deemed University u/s of UGC Act,1956) **Grade 'A ++' Accredited by NAAC**

OSCE (Sessional Exam)

Exar	niner I	Examiner II		
Station I	Station II	Station III	Station IV	
Manned	Unmanned	Manned	Unmanned	
5 minutes	5 minutes	5 minutes	5 minutes	
3 marks	2 marks	3 marks	2 marks	

Duration: 20 minutes

OSCE Marks: 10 (to be converted to 5 for End of Posting OSCE)

Directly Observed Practical in the Clinical Setting (DOP)

S.No	Procedure
1	History Taking
2	Physical Examination
3	Individual psycho education

OSCE Bank for Practical Examination:

Station Number	Type of Station	Skill
1	Unmanned	Process Recording
2	Unmanned	Identifying the disease Condition
3	Unmanned	Identifying the Classification of Drugs
4	Manned	Admission & Discharge counseling
5	Manned	Neurological Examination



(Deemed University u/s of UGC Act,1956)
Grade 'A ++' Accredited by NAAC
B.Sc. NURSING CURRICULUM

COMMUNITY HEALTH NURSING - I

including Environmental Science & Epidemiology

PLACEMENT: V SEMESTER

Course Code	Course/Subject Title	Lectu	re(L)	Lab/SI (SL)	killLab	Practica	l(P)	Total Cı (C)	redit
N-COMH(I) 310	Community Health Nursing I including	Credits	Hrs	Credits	Hrs	Credits	Hrs	Credits	Hrs
	Environmental Science & Epidemiology	5	100	-	-	2	160	7	260

DESCRIPTION: This course is designed to help students develop broad perspectives of health, its determinants, about community health nursing and understanding about the health care delivery services, health care policies and regulations in India. It helps the students to develop knowledge and understanding of environmental science. It further helps them to apply the principles and concepts of BCC and health education for health promotion and maintenance of health within the community in wellness and illness continuum. It helps students to practice Community Health Nursing for the individuals, family and groups at rural, urban and tribal settings by applying principles of community health nursing and epidemiological approach. It also helps the students to develop knowledge and competencies required to screen, assess, diagnose, manage and refer clients appropriately in various health care settings. It prepares the students to provide primary healthcare to clients of all ages in the community, DH, PHC, CHC, SC/HWC and develop beginning skills in participating in all the National Health Programs.

COMPETENCIES: On completion of the course, the students will be able to

- 1. Explore the evolution of public health in India and community health nursing
- 2. Explain the concepts and determinants of health
- 3. Identify the levels of prevention and health problems of India
- 4. Develop basic understanding about the health care planning and the present health care delivery system in India at various levels
- 5. Locate the significance of primary health care and comprehensive primary health care as part of current health care delivery system focus
- 6. Discuss health care policies and regulations in India
- 7. Demonstrate understanding about an overview of environmental science, environmental health and sanitation
- 8. Demonstrate skill in nutritional assessment for different age groups in the community and provide appropriate nutritional counseling
- 9. Provide health education to individuals and families applying the principles and techniques of behavior



(Deemed University u/s of UGC Act,1956)
Grade 'A ++' Accredited by NAAC
B.Sc. NURSING CURRICULUM

change appropriate to community settings

- 10. Describe community health nursing approaches and concepts
- 11. Describe the role and responsibilities of community health nursing personnel Utilize the knowledge and skills in providing comprehensive primary health care across the life span at various settings
- 12. Make effective home visits applying principles and methods used for home visiting
- 13. Use epidemiological approach in community diagnosis
- 14. Utilize the knowledge of epidemiology, epidemiological approaches in caring for people with communicable and non-communicable diseases
- 15. Investigate an epidemic of communicable diseases
- 16. Assess, diagnose, manage and refer clients for various communicable and non-communicable diseases appropriately at the primary health care level
- 17. Identify and perform the roles and responsibilities of nurses in implementing various national health programs in the community for the prevention, control and management of communicable and non-communicable diseases particularly in screening, identification, primary management and referral to a health facility/First Referral Unit (FRU)



(Deemed University u/s of UGC Act,1956)
Grade 'A ++' Accredited by NAAC
B.Sc. NURSING CURRICULUM

COMMUNITY HEALTH NURSING - I PROGRAMME OUTCOME AND COURSE OUTCOME MAPPING

	Course Outcomes	PO1	PO2	PO3	P04	P05	P06	PO7	P08	P09	PO10
Theor	y										
CO 92	Describes the concept and health care planning at various levels.	X					X				
CO 93	Explains environmental health & sanitation.	X									
CO 94	Describes assessment & nursing approaches at community levels.	X					X				
CO 95	Discusses assessment of individuals, families & school children.	X			X						
CO96	Explains epidemiology and nursing management of common communicable and non-communicable diseases.	X						X			
CO 97	Identifies health determinants in rural & urban community.		X								
CO 98	Assesses various age groups to promote & maintain health.			X							



(Deemed University u/s of UGC Act,1956)
Grade 'A ++' Accredited by NAAC
B.Sc. NURSING CURRICULUM

Course Outcomes			Competency	Integration		
		Units	Level	Vertical	Horizontal	
Theory	y					
CO 92	Describes the concept and health care planning at various levels.	I,II	Knows		-	
CO 93	Explains environmental health & sanitation.	III	Knows How	Community	-	
CO 94	Describes assessment & nursing approaches at community levels.	IV, VI	Shows	Health Nursing	-	
CO 95	Discusses assessment of individuals, families & school children.	V,VII, XI	Shows		-	
CO96	Explains epidemiology and nursing management of common communicable and non-communicable diseases.	X,X	Knows How	Community Health Nursing II Adult Health Nursing -II	-	
Practica	ıl					
CO 97	Identifies health determinants in rural & urban community.	VIII,I X,X, XI	Does	Community health Nursing	-	
CO 98	Assesses various age groups to promote & maintain health.	VII	Does	II	-	



(Deemed University u/s of UGC Act,1956)

Grade 'A ++' Accredited by NAAC

B.Sc. NURSING CURRICULUM

COURSE OUTLINE

T-Theory

Unit	Time	Learning Outcomes	Content	Teaching/Learning	Assessment
	(Hrs)			Activities	Methods
I	4 (T)	Define public health, community health and community health nursing Explain the evolution of public health in India and scope of community health nursing Explain various concepts of health and disease, dimensions and determinants of health Explain the natural history of disease and levels of prevention Discuss the health	Concepts of Community Health and Community Health Nursing • Definition of public health, community health and community health nursing • Public health in India and its evolution and Scope of community health nursing • Review: Concepts of Health & Illness/ disease: Definition, dimensions and determinants of health and disease • Natural history of disease • Levels of prevention: Primary, Secondary &	 Lecture Discussion Explain using chart, graphs Community needs assessment (Fieldsurvey on identification of demographic characteristics, health determinants and resources of a rural and an urban community) Explain using examples 	Short answerEssayObjective typeSurvey report



(Deemed University u/s of UGC Act,1956)

Grade 'A ++' Accredited by NAAC

Unit	Time (Hrs)	Learning Outcomes	Content	Teaching/Learning Activities	Assessment Methods
		problems of India	tertiary prevention –Review		
			Health problems (Profile) of India		
II	8 (T)	Describe health planning and its steps, and various health	Health Care Planning and Organization of Health Care at various levels	Lecture Discussion	Short answerEssay
		plans, and committees	Health planning steps	• Field visits to CHC, PHC, SC/ Health	 Evaluation of Field visit
			 Health planning in India: various committees and commissions on health andfamily welfare and Five Year plans 	Wellness Centers	reports & presentation
			Participation of community and stakeholders in healthplanning		
		Discuss health care delivery system in India at various levels	Health care delivery system in India: Infrastructure and Health sectors, Delivery of healthservices at subcentre (SC), PHC, CHC, Districtlevel, state level and national level		
			Sustainable developmentgoals (SDGs), Primary Health Care and Comprehensive Primary Health Care (CPHC): elements, principles		
		Describe CDC-	CPHC through SC/HealthWellness Center (HWC)		
		Describe SDGs, primary health care	Role of MLHP/CHP	Directed reading	
		and comprehensive primary health care (CPHC)	National Health Care Policies and Regulations	bleeted reading	
		(Crric)	o National Health Policy(1983, 2002, 2017)		
			 National Health Mission(NHM): National Rural Health Mission (NRHM), National Urban Health Mission (NUHM), NHM 		
		Explain health care policies and	National Health Protection Mission(NHPM)		
		regulations in India	o Ayushman Bharat		
			o Universal HealthCoverage		
III	15 (T)	Identify the role of an individual in the	Environmental Science, Environmental Health, and	Lecture	Short answer



(Deemed University u/s of UGC Act,1956)

Grade 'A ++' Accredited by NAAC

Unit	Time	Learning Outcomes	Content	Teaching/Learning	Assessment
	(Hrs)	conservation of natural	Sanitation	• Discussion	• Essay
		resources	Natural resources: Renewable and non- renewable resources, natural resources and associated problems: Forest resources, water resources, mineral resources, food resources, energy resources and landresources	 Debates on environmental protection and preservation Explain using Charts, graphs, 	 Field visit reports
			Role of individuals in conservation of natural resources, and equitableuse of resources for sustainable lifestyles	Models, films, slides	
		Describe ecosystem, its structure, types and functions	Ecosystem: Concept, structure and functions of ecosystems, Types & Characteristics – Forest ecosystem, Grassland ecosystem, Desert ecosystem, Aquatic ecosystem, Energy flow in ecosystem		
		Explain the classification, value and threats to biodiversity	Biodiversity: Classification, value of bio-diversity, threats to biodiversity, conservation of biodiversity		
		Enumerate the causes, effects and control measures of environmental pollution	• Environmental pollution: Introduction, causes, effects and control measures of Air pollution, Water pollution, Soil pollution, Marine pollution, Noise pollution, Thermal pollution, nuclearhazards & their impact on health	,	
		Discuss about climate change, global warming, acid rain, and ozone layer depletion	 Climate change, global warming: ex. heat wave, acid rain, ozone layer depletion, waste land reclamation & its impacton health Social issues and environment: 		
		Enumerate the role of an individual in creating awareness	sustainabledevelopment, urban problems related to energy, water and environmental ethics • Acts related to environmental protectionand preservation		
		about the social issues related to environment	Environmental Health &		



(Deemed University u/s of UGC Act,1956)

Grade 'A ++' Accredited by NAAC

Unit	Time	Learning Outcomes	Content	Teaching/Learning	Assessment
	(Hrs)			Activities	Methods
		List the Acts related toenvironmental protection and preservation Describe the concept of environmental health and sanitation	 Sanitation Concept of environmenthealth and sanitation Concept of safe water, sources of water, waterborne diseases, waterpurification processes, household purification of water Physical and chemical standards of drinking water quality and tests for assessing bacteriological quality of water 	Observe rain water harvesting plants	
		Describe water conservation, rain water harvesting andwater shed management Explain waste management	 Concepts of water conservation: rain water harvesting and water shed management Solid waste management, human excreta disposal &management and sewage disposal and management Commonly used insecticides and pesticides 	Visit to sewage disposal and treatment sites, and waste disposal sites	
IV	7 (T)	Describe the various nutrition assessment methods at the community level Plan and provide dietplans for all age groups including therapeutic diet Provide nutrition counseling and education to all age groups and describe	Nutrition Assessment and Nutrition Education Review of Nutrition Concepts, types Meal planning: aims, steps & diet plan for different age groups Nutrition assessment of individuals, families and community by using appropriate methods Planning suitable diet for individuals and families according to local availability of foods, dietary habits and economic status General nutritional advice Nutrition education: purpose, principles &methods and Rehabilitation	 Lecture Discussion Demonstration Role play Market visit Nutritional assessment for differentage groups Lecture Discussion 	 Performance assessment of nutrition assessment for different age groups Evaluation on nutritional assessment reports Short answer Essay



(Deemed University u/s of UGC Act,1956)

Grade 'A ++' Accredited by NAAC

Unit	Time	Learning Outcomes	Content	Teaching/Learning	Assessment
	(Hrs)			Activities	Methods
		the national nutrition programs and Identify early the food borne diseases, and perform initial management and referral appropriately	 Review: Nutritional deficiency disorders National nutritional policy & programs in India Food Borne Diseases and Food Safety Food borne diseases Definition, & burden, Causes and classification Signs & Symptoms Transmission of food borne pathogens & toxins Early identification, initial management and referral 		
			Food poisoning & food intoxication		
			• Epidemiological features/clinical characteristics, Types offood poisoning	• Field visits to milk purification plants,	Tr. II
			 Food intoxication-features, preventive & control measures Public health response tofood borne diseases 	 slaughterhouse Refer Nutrition module- BPCCHNBlock 2-unit I & UNIT 5 	• Field visit reports
V	6 (T)	Describe behaviour	Communication management	• Lecture	Short answer
		change communication skills	 and HealthEducation Behaviour change communication skills communication Human behaviour Health belief model: concepts & definition, ways to influence behaviour 	 Discussion Role play Demonstration: BCC skills Supervised field practice Refer: BCC/SBCC module (MoHFW & USAID) 	• Essay
			 Steps of behaviour change 		
			o Techniques of behaviour change: Guiding principles in planning BCC activity		
		Counsel and provide	o Steps of BCC		Performance avaluation of
		health education to individuals, families and community for promotion of healthy	o Social and Behaviour Change Communicationstrategies (SBCC): techniques to collect social history from clients		evaluation of health
		life style practices	o Barriers to effective		



(Deemed University u/s of UGC Act,1956)
Grade 'A ++' Accredited by NAAC
B.Sc. NURSING CURRICULUM

Unit	Time (Hrs)	Learning Outcomes	Content	Teaching/Learning Activities	Assessment Methods
	(IIIs)	using appropriate methods and media	communication, and methods to overcomethem	Activities	education sessions to individuals
			 Health promotion and Health education: methods/techniques, andaudio-visual aids 		and families
VI	7 (T)	Describe community health nursing approaches and concepts	Community health nursing approaches, concepts, roles and responsibilities of community health nursing personnel	 Lecture Discussion Demonstration	 Short answer Essays
			 Approaches: Nursing process Epidemiological approach Problem solving approach Evidence based approach Empowering people to care for themselves 	• Role plays	
			Review: Primary health care and ComprehensivePrimary Health Care (CPHC)		
		Describe and identify the activities of community health nurse to promote and maintain family health through home visits	 Home Visits: Concept, Principles, Process, & Techniques:Bag technique Qualities of CommunityHealthNurse Roles and responsibilities of community health nursing personnel in family health services Review: Principles & techniques of counseling 	Supervised field practice	Assessment of supervised field practice
VII	10 (T)	Explain the specific	Assisting individuals and families	• Lecture	Short answer
		activities of community health	to promote and maintain their health	Discussion	• Essay
		nurse in assisting individuals and groups to promote and maintain their health	A. Assessment of individuals and families (Review from Child health nursing, Medical surgical nursing and OBG Nursing) • Assessment of children, women, adolescents, elderly etc.	DemonstrationRole plays	• Assessment of clinical performance in the field practice area



(Deemed University u/s of UGC Act,1956)

Grade 'A ++' Accredited by NAAC

Unit	Time	Learning Outcomes	Content	Teaching/Learning	Assessment
	(Hrs)		 Children: Monitoring growth and development, milestones Anthropometric measurements, BMI Social development 	Activities	Methods
			Temperature and Bloodpressure monitoring		Assessment of
			Menstrual cycle		procedural
			Breast self-examination (BSE) and testicles self-examination (TSE)		skills in lab procedures
			Warning Signs of various diseases		
			Tests: Urine for sugar andalbumin, blood sugar, Hemoglobin		
			B. Provision of health services/primary healthcare:		
			 Routine check-up, Immunization, counseling, and diagnosis 		
			Management of commondiseases at home and health centre level		
			 Care based on standing orders/protocols approved by MoH&FW 		
			 Drugs dispensing andinjections at health centre 		
			C. Continue medical careand follow up in community for various diseases/disabilities		
		Provide primary care	D. Carry out therapeutic procedures as prescribed/required forclient and family		
		standingorders/	E. Maintenance of health records and reports		
		protocols as per public health	Maintenance of clientrecords		
		standards/approved by MoH&FW and INC	Maintenance of health records at the facility level	Document and maintain:	
		regulation	• Report writing and documentation of activities carried out during home visits, in the clinics/centers and field visits	Individual records	• Evaluation of records and
		Develop skill in maintenance of records and reports	in the chines conteisund field visits		reports



(Deemed University u/s of UGC Act,1956)

Grade 'A ++' Accredited by NAAC

Unit	Time (Hrs)	Learning Outcomes	Content	Teaching/Learning Activities	Assessment Methods
		Develop beginning skills in handling social issues affectingthe health and development of the family Identify and assist the families to utilize the community resources appropriately	F. Sensitize and handle social issues affecting health and development of the family • Women empowerment • Women and child abuse • Abuse of elders • Female foeticide • Commercial sex workers • Substance abuse G. Utilize community resources for client andfamily • Trauma services • Old age homes • Orphanages • Homes for physically challenged individuals • Homes for destitute • Palliative care centres • Assisted living facility	 Family records Health center records Field visits 	• Evaluation of field visit reports
VIII	10 (T)	Describe the concepts, approaches and methods of epidemiology	Introduction to Epidemiology – Epidemiological Approaches and Processes Epidemiology: Conceptand Definition Distribution and frequencyof disease Aims & uses of epidemiology Epidemiological models ofcausation of disease Concepts of disease transmission Modes of transmission: Direct, Indirect and chainof infection Time trends or fluctuations in disease occurrence Epidemiological approaches: Descriptive, analytical and experimental Principles of control measures/levels of	communicable disease hospital & Entomology office	 Short answer Essay Report on visit to communicable disease hospital Report on visit to entomology office



(Deemed University u/s of UGC Act,1956)

Grade 'A ++' Accredited by NAAC

Unit		Learning Outcomes	Content	Teaching/Learning	Assessment
	(Hrs)			Activities	Methods
			prevention of disease	communicable disease	
		Investigate an	• Investigation of an epidemic of		presentation on
		epidemic of	communicabledisease		investigating an
		communicable disease	• Use of basic epidemiological tools		epidemic of
			to make community diagnosis for		communicable
			effective planning and intervention		disease
IX	15 (T)	Explain the	Communicable Diseases and	• Lecture	• Field visit
		epidemiology of	National Health Programs	• Discussion,	reports
		specific communicable	1. Communicable Diseases –Vector	 Demonstration 	• Assessment of
		diseases	borne diseases (Everydisease will be	 Role play 	family case study
			dealt under the following headlines)	 Suggested field visits 	OSCE assessment
			 Epidemiology of the following 	 Field practice 	• Short answer
			vector born diseases	 Assessment 	• Essay
		Describe the various	 Prevention & controlmeasures 	of clients	
		methods of prevention,	 Screening, and diagnosingthe 	with	
		control and	following conditions, primary	communicabl	
		management of	management, referral and follow up	e diseases	
		communicable	o Malaria		
		diseases and the role	o Filaria		
		of nurses in screening,	o Kala-azar		
		diagnosing, primary	 Japanese encephalitis 		
		management and	o Dengue		
		referral to a health	 Chickungunya 		
		facility	2. Communicable diseases:Infectious		
			diseases (Every disease will be dealt		
			under the following headlines)		
			 Epidemiology of thefollowing 		
			infectious diseases		
			 Prevention & Controlmeasures 		
			 Screening, diagnosing thefollowing 		
			conditions, primary management,		
			referral and follow up		
			o Leprosy		
			o Tuberculosis		
			 Vaccine preventable diseases – 		
			Diphtheria, whooping cough,		
			tetanus, poliomyelitis		



(Deemed University u/s of UGC Act,1956)

Grade 'A ++' Accredited by NAAC

Unit	Time (Hrs)	Learning Outcomes	Content	Teaching/Learning Activities	Assessment Methods
	(1115)		and measles	Activities	Methous
			Enteric fever		
			Viral hepatitis		
			○ HIV/AIDS/RTI		
			infections		
			• HIV/AIDS, and Sexually		
			Transmitted Diseases/		
			Reproductivetract infections		
			(STIs/RTIs)		
			o Diarrhoea		
			Respiratory tract infections		
			COVID-19		
			○ Helminthic – soil & food		
			transmitted and parasitic		
			infections – Scabies and		
			pediculosis 3. Communicable diseases: Zoonotic		
			diseases		
			Epidemiology of Zoonotic diseases		
			Prevention & control measures		
			Screening and diagnosingthe		
			following conditions, primary		
			management, referral and follow up		
			 Rabies: Identify, suspect, primary 		
			management and referralto a health facility		
			Role of a nurses in controlof		
			communicable diseases		
			National Health Programs		
			1. UIP: Universal Immunization		
			Program(Diphtheria, Whooping		
			cough, Tetanus, Poliomyelitis,		
			Measlesand Hepatitis B)		
			2. National Leprosy Eradication		
			Program(NLEP)		
		Identify the national	3. Revised National Tuberculosis		
		health programs	ControlProgram (RNTCP)		
		relevant to	4. Integrated Disease Surveillance		
		communicable	Program(IDSP): Enteric fever,		
		diseases and explain	Diarrhea, Respiratory		
		the role of nurses in			
		implementation of			
		these programs			



(Deemed University u/s of UGC Act,1956)

Grade 'A ++' Accredited by NAAC

	B.SC. NURSING CURRICULUM						
Unit	Time (Hrs)	Learning Outcomes	Content	Teaching/Learning Activities	Assessment Methods		
X	(Hrs)	Describe the national	infections and Scabies 5. National Aids Control Organization (NACO) 6. National Vector Borne Disease Control Program 7. National Air Quality Monitoring Program 8. Any other newly added program Non-Communicable Diseases and National Health Program (NCD) • National response to NCDs (Every disease willbe dealt under the following headlines • Epidemiology of specific diseases • Prevention and control measures • Screening, diagnosing/	• Lecture • Discussion • Demonstration • Role play • Suggested field visits • Field practice • Assessment of clients with non-communicable diseases	Assessment Methods Field visit reports Assessment of family case study OSCE assessment Short answer Essay		
			identification and primary management, referral and follow up care NCD-1 Diabetes Mellitus Hypertension Cardiovascular diseases Stroke & Obesity Blindness: Categories of visual impairment and national program for control of blindness Deafness: national program for prevention and control of deafness Thyroid diseases Injury and accidents: Risk factors for Road traffic injuries and operational guidelines fortrauma care facility on highways NCD-2 Cancers Cervical Cancer Breast Cancer Oral cancer Epidemiology of specific cancers, Risk factors/				



(Deemed University u/s of UGC Act,1956)

Grade 'A ++' Accredited by NAAC

B.Sc. NURSING CURRICULUM

Unit	Time (Hrs)	Learning Outcomes	Content	Teaching/Learning Activities	Assessment Methods
	()		Causes, Prevention, Screening, diagnosis – signs, Signs & symptoms, and early management & referral Palliative care Role of a nurse in non- communicable disease control program National Health Programs	Participation in national health programs	
			 National program for prevention and control of cancer, Diabetes, Cardiovascular Diseases and Stroke (NPCDCS) National program for control of blindness National program for prevention and control of deafness National tobacco control program Standard treatment protocols used in National 	noutui programs	
XI	3 (T)	Enumerate the school health activities and the role functions of a school health nurse	Health Programs School Health Services Objectives Health problems of school children Components of school health services Maintenance of school health records Initiation and planning of school health services Role of a school healthnurse	 Lecture Discussion Demonstration Role play Suggested field visits Field practice 	Short answer Essay Evaluation of health counseling toschool children Screen, diagnose, manage andrefer schoolchildren OSCE assessment

Note: Lab hours less than 1 Credit is not specified separately.



(Deemed University u/s of UGC Act,1956)

Grade 'A ++' Accredited by NAAC

B.Sc. NURSING CURRICULUM

CLINICAL PRACTICUM

CLINICAL: 2 Credits (160 hours) CLINICAL I

CLINICAL POSTINGS: (4 weeks × 40 hours per week)

Clinical	Duration	Learning Outcomes	Procedural Competencies/	Clinical	Assessment
Area/Unit	(Weeks)		Clinical Skills	Requirements	Methods
Rural	2 Weeks	Identify the socio- demographic characteristics, health determinants and resources of a rural and an urban community	 Conducting community needs assessment/survey to identify health determinants of a community 	Water resources & purification site – water quality standards	 Evaluation offield visit and observation reports
		Observe the functioning and document significant observations	Observation skills	 Rain water harvesting Sewage disposal Observation of milk diary slaughterhouse – meat hygiene Observation of nutrition programs Visit to market Nutritional assessment of an individual (adult) –1 Health teaching (Adult) – 1 	
		Perform nutritional assessment and plan diet plan for adult	 Nutritional assessment skills Skill in teaching	 Use of audio-visual aids Flash cards Posters Flannel graph Flip charts 	
		Educate individuals/ family/community on	individual/family on:	Health assessment	• Health
		- Nutrition - Hygiene	 Nutrition, including food hygiene and safety 	of woman – 1, infant/under five –	talk evaluatio
		- Food hygiene	Healthy lifestyleHealth promotion	1, adolescent – 1, adult – 1	n
		- Healthy lifestyle	o from promoton	• Growth monitoring of under-five	
		- Health promotion		children – 1	
		Perform health	Health assessment including nutritional assessment for	Document and maintain:	 Assessment ofclinical performance
		assessment for clients of various age groups	clients of different age groups	Individual recordFamily record	performance
				Health center record	
		Maintain records and reports	Documentation skills	• Community health survey to investigate an epidemic – 1	• Evaluations ofreports &



(Deemed University u/s of UGC Act,1956)

Grade 'A ++' Accredited by NAAC

Clinical Area/Unit	Duration (Weeks)	Learning Outcomes	Procedural Competencies/ Clinical Skills	Clinical Requirements	Assessment Methods
		Investigate epidemic of communicable disease Identify prevalent communicable and noncommunicable diseases Screen, diagnose, manage and refer clients with common health problems in the community and refer high risk clients using standing orders/protocols Participate in implementation of national health programs	_	Requirements Screening, diagnosing and primary management and referral: Communicable disease – 1 Non- communicable	
		Participate in school health program			

Clinical	Duration	Learning Outcomes	Procedural Competencies/	Clinical	Assessment
Area/Unit	(Weeks)		Clinical Skills	Requirements	Methods
Urban	2 weeks	Build and maintain rapport	Interviewing skills using communication and	• Community needs assessment/ Survey	• Evaluation of survey report



(Deemed University u/s of UGC Act,1956)
Grade 'A ++' Accredited by NAAC
B.Sc. NURSING CURRICULUM

INTERNAL ASSESMENT: COMMUNITY HEALTH NURSING – I

THEORY (25 marks)

Item		Marks Allotted	Weightage	Marks
ASSIGNMENT				
Written Assignments (2 X 5 marks)		10		
Term Paper –I				
Concept Map -1				
Presentation (2 X 6 marks) • Role Paly -1 • Debate -1		12	40%	10
Group Project / Work / Report (1 x 6 ma	rks)	6		
Attendance		2		
Sessional Examinations			60%	15
Sessional Exam I 30marks		60		
Sessional Exam II	30marks			
	Total	90	100%	25



(Deemed University u/s of UGC Act,1956)
Grade 'A ++' Accredited by NAAC
B.Sc. NURSING CURRICULUM

INTERNAL ASSESMENT: COMMUNITY HEALTH NURSING – I PRACTICAL (50 marks)

Item	Marks Allotted	Weightage	Marks	
ASSIGNMENT		I .		
Survey Report -1		3		
Health Talk – 1 (Individual)		2		
Family Folder -2		5	40%	20
Clinical Performance Evaluation: 1		10		
End of Posting OSCE:		5		
Completion of Procedure & Clinical Requirements		3		
Attendance	2			
Sessional Exam				
OSCE	30	60%	30	
DOPS	20 marks	-	0070	
Total		60	100%	50



(Deemed University u/s of UGC Act,1956)
Grade 'A ++' Accredited by NAAC
B.Sc. NURSING CURRICULUM

OSCE (Sessional Exam)

Exa	aminer I	Examiner II		
Station I	Station II	Station III	Station IV	
Manned	Unmanned	Manned	Unmanned	
5 minutes	5 minutes	5 minutes	5 minutes	
3 marks	2 marks	3 marks	2 marks	

Duration: 20 minutes

OSCE Marks: 10 (to be converted to 5 for End of Posting OSCE)

Directly Observed Practical in the Clinical Setting (DOP)

S.No	Procedure
1	History taking
2	Health Assessment
3	Anthropometric Assessment
4	TPR &BP
5	Urine Test

OSCE Bank for Practical Examination:

Station Number	Type of Station	Skill
1	Unmanned	Primary management of common community health diseases
2	Unmanned	Documentation of Home visit
4	Manned	Behavior & communication skills
5	Manned	Health Education



(Deemed University u/s of UGC Act,1956)
Grade 'A ++' Accredited by NAAC
B.Sc. NURSING CURRICULUM

FINAL ASSESMENT: COMMUNITY HEALTH NURSING – I -THEORY

S.No	Assessment	Marks
1.	Internal Assessment	25
2.	University Exam - Duration 3 hours	75
	100	

FINAL ASSESMENT: COMMUNITY HEALTH NURSING - I -PRACTICAL

S.No	Assessment	Marks
1.	Internal Assessment	50
2.	University Exam OSPE - 15 marks - 35 marks	50
	100	

OSCE (University Exam)

	Examiner I	Exam	niner II
Station I	Station II	Station III	Station IV
Manned	Unmanned	Manned	Unmanned
5 minutes	5 minutes	5 minutes	5 minutes
5 marks	3 marks	5 marks	2 marks



(Deemed University u/s of UGC Act,1956)

Grade 'A ++' Accredited by NAAC

EDUCATIONAL TECHNOLOGY/NURSING EDUCATION

PLACEMENT: V SEMESTER

Course Code	Course/Subject Title	Lecture(L)		Lab /SkillLab (SL)		Practical(P)		Total Credit (C)	
EDUC 315	Educational Technology/	Credits	Hrs	Credits	Hrs	Credits	Hrs	Credits	Hrs
	Nursing Education	2	40	1	40	-	-	3	80

DESCRIPTION: This course is designed to help the students to develop knowledge, attitude and beginning competencies essential for applying basic principles of teaching and learning among individuals and groups both in educational and clinical settings. It also introduces basics of curriculum planning and organization. It further enables students to participate actively in team and collaborative learning.

COMPETENCIES: On completion of the course, the students will be competent to

- 1. Develop basic understanding of theoretical foundations and principles of teaching and learning
- 2. Identify the latest approaches to education and learning
- 3. Initiate self- assessment to identify one's own learning styles
- 4. Demonstrate understanding of various teaching styles that can be used, based on the learners' readiness and generational needs
- 5. Develop understanding of basics of curriculum planning, and organizing
- 6. Analyze and use different teaching methods effectively that are relevant to student population and settings
- 7. Make appropriate decisions in selection of teaching learning activities integrating basic principles



(Deemed University u/s of UGC Act,1956) Grade 'A ++' Accredited by NAAC

EDUCATION TECHNOLOGY/NURSING EDUCATION PROGRAMME OUTCOME AND COURSE OUTCOME MAPPING

	Course Outcomes	P01	P02	P03	P04	P05	P06	PO7	P08	P09	PO10
Theory	7										
CO 99	Describes the foundation of education technology, Principles of teaching learning Process, Value based Education, guidance & counselling				X			X			
CO 100	Develops skill in preparation of lesson plan.							X			
CO 101	Demonstrates teaching skills in the classroom, clinical and community setting using various educational media.				X			X			
CO 102	Prepares various tools for assessment of knowledge, attitude and skill.							X			

Course Outcomes			Competency		Integration
		Units	Level	Vertical	Horizontal
Theory					
CO 99	Describes the foundation of education technology, Principles of teaching learning Process, Value based Education, guidance & counselling	VIII	Knows	Psychology	
CO 100	Develops skill preparation of lesson plan.	II	Does	-	Community health nursing I
CO 101	Demonstrates teaching skills in the classroom, clinical and community setting using various educational media.	V	Does	Community Health Nursing II	
CO 102	Prepares various tools for assessment of knowledge, attitude and skill.	VI	Does	-	-



Grade 'A ++' Accredited by NAAC

COURSE OUTLINE T - Theory, P - Practical (Laboratory)

Unit	Tiı		Learning Outcomes	Content	Teaching/ Learning	Assessment
	(H)	rs.) P			Activities	Methods
I	6	3	Explain the definition,	Introduction and Theoretical	Lecture cum	• Quiz
			aims, types,	Foundations:	discussion	
			approaches and scope	Education and educational technology		
			of educational	• Definition, aims		
			technology	Approaches and scope of educational		
				technology		
				Latest approaches to education:		
				o Transformational education		
				 Relationship based education 		
				 Competency based education 		
			Compare and contrast	Educational philosophy:		
			the various	• Definition of philosophy, education		
			educational	and philosophy		
			philosophies	• Comparison of educational philosophies		
			Explain the teaching	• Philosophy of nursing education		
			learning process,	Teaching learning process:		
			nature, characteristics	• Definitions		
			and principles	• Teaching learning as a process		
			1	• Nature and characteristics of teaching		
				and learning		
				• Principles of teaching and learning		
				Barriers to teaching and learning		
				Learning theories		
				Latest approaches to learning		
				o Experiential learning		



Grade 'A ++' Accredited by NAAC

Unit	Ti		Learning Outcomes	Content	Teaching/ Learning	Assessment
	(H)	rs.) P			Activities	Methods
II	6	-	Llaudife accordial	Reflective learning Scenario based learning Simulation based learning Blended learning	Group exercise: • Create/discuss scenario-based exercise	Assessment of Assignment: • Learning theories – analysis of any one
		6	Identify essential qualities/attributes of a teacher Describe the teaching styles of faculty Explain the determinants of learning and initiates self-assessment to identify own learning style Identify the factors that motivate the learner Define curriculum and classify types Identify the factors influencing curriculum development Develop skill in writing learning outcomes, and lesson plan	Assessment and Planning Assessment of teacher Essential qualities of a teacher Teaching styles – Formal authority, demonstrator, facilitator, delegator Assessment of learner Types of learners Determinants of learning – learning needs, readiness to learn, learning styles Today's generation of learners and their skills and attributes Emotional intelligence of the learner Motivational factors – personal factors, environmental factors and support system Curriculum Planning Curriculum – definition, types Curriculum design – components, approaches Curriculum development – factors influencing curriculum development, facilitators and barriers Writing learning outcomes/behavioral objectives Basic principles of writing course plan, unit plan and lesson plan	Lecture cum discussion Self-assessment exercise: Identify your learning style using any learning style inventory (ex. Kolb's learning style inventory) Lecture cum discussion Individual/group exercise: Writing learning outcomes Preparation of a lesson plan	 Short answer Objective type Assessment of Assignment: Individual/ Group
III	8	15	Explain the principles and strategies of classroom management	Implementation Teaching in Classroom and Skill lab – Teaching Methods Classroom management-principles and strategies Classroom communication Facilitators and Barriers to classroom communication	• Lecture cum Discussion	Short answerObjective type



Grade 'A ++' Accredited by NAAC

Unit	Time (Hrs.)		(Hrs.)		Learning Outcomes	Content	Teaching/ Learning Activities	Assessment Methods
	T	P						
	Describe different methods/strategies of teaching and develop beginning skill in using various teaching methods Explain active		methods/strategies of teaching and develop beginning skill in using various teaching methods	 Information communication technology (ICT) – ICT used in education Teaching methods – Features, advantages and disadvantages Lecture, Group discussion, microteaching Skill lab – simulations, Demonstration & re-demonstration Symposium, panel discussion, seminar, scientific workshop, exhibitions Role play, project Field trips Self-directed learning (SDL) Computer assisted learning One-to-one instruction Active learning strategies Team based learning Problem based learning Peer sharing Case study analysis Journaling Debate Gaming 	 Practice teaching/Micro teaching Exercise (Peer teaching) Patient teaching session Construction of game – puzzle 	Assessment of microteaching		
				Inter-professional education	Teaching in groupsinterdisciplinary			
IV	3	3	Enumerate the factors influencing selection of clinical learning experiences Develop skill in using	Teaching in the Clinical Setting – Teaching Methods Clinical learning environment Factors influencing selection of clinical learning experiences Practice model Characteristics of effective clinical teacher Writing clinical learning outcomes/practice competencies Clinical teaching strategies – patient assignment – clinical conference, clinical presentation/bedside clinic,	Lecture cum discussion	• Short answer		
			different clinical teaching strategies	Case study/care study, nursing rounds, concept mapping, project, debate, game, role play, PBL, questioning, written assignment, process recording	Writing clinical outcomes – assignments in pairs	Assessment of written assignment		



KAMOTHE, NAVI MUMBAI (Deemed University u/s of UGC Act,1956) Grade 'A ++' Accredited by NAAC

Unit		me	Learning	Content	Teaching/	Assessment
		rs.)	Outcomes		Learning	Methods
	T	P		77. d. 1/77. 14. 3.6. 14.	Activities	
V	5	5	Explain the purpose, principles and steps inthe use of media Categorize the different types of media and describe its advantages and disadvantages Develop skill in	 Educational/Teaching Media Media use – Purpose, components, principles and steps Types of media	• Lecture cum discussion	 Short answer Objective type • Assessment of the teaching media prepared
			preparing and usingmedia		Preparation of different teachingaids – (Integrate with practice teaching sessions)	
VI	5	3	Describe the purpose, scope, principles in selection of evaluationmethods and barriers to evaluation Explain the guidelinesto develop assessment	Assessment/Evaluation Methods/Strategies • Purposes, scope and principles in selection of assessment methods andtypes • Barriers to evaluation • Guidelines to develop assessment	Lecture cum discussion	Short answerObjective type



Grade 'A ++' Accredited by NAAC

			l -		I 	Assassment														
Unit			Time (Hrs.)				Time										Learning Outcomes	Content	Teaching/ Learning	Assessment
	(H)	rs.) P			Activities	Methods														
			tests Develop skill in construction of different tests Identify various clinical evaluation tools and demonstrate skill in selected tests	tests Assessment of knowledge: Essay type questions, Short answer questions (SAQ) Multiple choice questions (MCQ – single response & multiple response) Assessment of skills: Clinical evaluation Observation (checklist, rating scales, videotapes) Written communication – progress notes, nursing care plans, process recording, written assignments Verbal communication (oral examination) Simulation Objective Structured Clinical Examination (OSCE) Self-evaluation Clinical portfolio, clinical logs Assessment of Attitude: Attitude scales Assessment tests for higher learning: Interpretive questions, hot spot questions, drag and drop and ordered response questions	• Exercise on constructing assessment tool/s	Assessment of tool/s prepared														
VII	3	3	Explain the scope, purpose and principles of guidance Differentiate between guidance and counseling Describe the principles, types, and counseling process Develop basic skill of counseling and guidance	Guidance/academic advising, counseling and discipline Guidance • Definition, objectives, scope, purpose and principles • Roles of academic advisor/ faculty in guidance Counseling • Difference between guidance and counseling • Definition, objectives, scope, principles, types, process and steps of counseling • Counseling skills/techniques — basics • Roles of counselor • Organization of counseling services	 Role play on student counseling in different situations Assignment on identifying situations requiring counseling 	 Assessment of performance in role play scenario Evaluation of assignment 														



Grade 'A ++' Accredited by NAAC

Unit	(Hrs.)		(Hrs.)		(Hrs.)		(Hrs.)		(Hrs.)		(Hrs.)		(Hrs.)		Learning Outcomes	Content	Teaching/ Learning Activities	Assessment Methods
	Т	P	Recognize the importance of preventive counseling and develop skill to respond to disciplinary problems and grievance among students	 Issues for counseling in nursing students Discipline and grievance in students Managing disciplinary/grievance problems – preventive guidance &counseling Role of students' grievance redressal cell/committee 														
VIII	4	2	Recognize the importance of value-based education Develop skill in ethical decision making and maintain ethical standards for students Introduce knowledge of EBT and its application in nursing education	Ethics and Evidence Based Teaching (EBT) in Nursing Education Ethics – Review Definition of terms Value based education in nursing Value development strategies Ethical decision making Ethical standards for students Student-faculty relationship Evidence based teaching – Introduction Evidence based education processand its application to nursing education	Value clarification exercise Case study analysis (student encountered scenarios) and suggest ethical decision-making steps Lecture cum discussion	 Short answer Evaluation of case study analysis Quiz – MCQ 												



(Deemed University u/s of UGC Act,1956)

Grade 'A ++' Accredited by NAAC

INTERNAL ASSESMENT: EDUCATION TECHNOLOGY/NURSING EDUCATION THEORY (25 marks)

Item	Marks Allotted	Weightage	Marks	
ASSIGNMENT				
Written Assignments (2 X 5 marks)	10			
• Assessment Tools -2				
(Question Paper/checklist/Rating Scale)				
Presentation (2 X 6 marks)	12			
Practice Teaching		40%	10	
• Theory -1				
Practical -1	6			
Group Project / Work / Report (1 x 6 marks)	0			
Preparation of Modules				
Attendance	2			
Sessional Examinations				
		60%	15	
Sessional Exam I 30marks	60			
Sessional Exam II 30marks				
Total	90	100%	25	



(Deemed University u/s of UGC Act,1956) **Grade 'A ++' Accredited by NAAC**

UNIVERSITY EXAMINATION: EDUCATION TECHNOLOGY/NURSING EDUCATION

S.No	Assessment	Marks
	EDUCATION TECHNOLOGY/NURSING EDUCATION	75 marks

FINAL ASSESSMENT: EDUCATION TECHNOLOGY/NURSING EDUCATION

S.No	Assessment	Marks			
1.	Internal Assessment	25			
2.	University Exam - Duration 3 hours	75			
	Grand Total				



(Deemed University u/s of UGC Act,1956) **Grade 'A ++' Accredited by NAAC**

INTRODUCTION TO FORENSIC NURSING AND INDIAN LAWS

PLACEMENT: V SEMESTER

Course Code	Course/Subject Title	Lecture(L)		Lab/SkillLab (SL)		Practical(P)		Total Credit (C)	
N-FORN 320	Introduction to Forensic	Credits	Hrs	Credits	Hrs	Credits	Hrs	Credits	Hrs
	Nursing and Indian laws	1	20	-	-	-	-	1	20

DESCRIPTION: This course is designed to help students to know the importance of forensic science in total patient careand to recognize forensic nursing as a specialty discipline in professional nursing practice.

COMPETENCIES: On completion of the course, the students will be able to

- 1. Identify forensic nursing as an emerging specialty in healthcare and nursing practice
- 2. Explore the history and scope of forensic nursing practice
- 3.Identify forensic team, role and responsibilities of forensic nurse in total care of victim of violence and in preservation of evidence
- 4. Develop basic understanding of the Indian judicial system and legal procedures



(Deemed University u/s of UGC Act,1956) **Grade 'A ++' Accredited by NAAC**

INTRODUCTION TO FORENSIC NURSING & INDIAN LAWS

PROGRAMME OUTCOME AND COURSE OUTCOME MAPPING

	Course Outcomes	PO1	P02	P03	P04	PO5	P06	PO7	P08	P09	PO10
Theory	7										
CO 103	Explains the concepts of Forensic Science & Forensic Nursing.	X					X				
CO 104	Describes the role of forensic team & Forensic nurse.	Х					X				
CO 105	Identifies Fundamental rights and Indian Judicial System Laws related to forensic Science.						X				

Course	Outcomes		Competency	Integration			
		Units	Level	Vertical	Horizontal		
Theory							
CO 103	Explains the concepts of Forensic Science & Forensic Nursing.	I,II	Knows	-	-		
CO 104	Describes the role of Forensic team & Forensic nurse.	III	Knows How	Nursing Foundation	-		
	Identifies Fundamental rights and Indian Judicial System Laws related to forensic Science.		Knows	-	-		



Grade 'A ++' Accredited by NAAC

COURSE OUTLINE

T-Theory

Unit	Time (Hrs)	Learning Outcomes	Content	Teaching/ Learning Activities	Assessment Methods
I	3 (T)	and discus issues concerning violence	Forensic Science Definition History Importance in medical science Forensic Science Laboratory Violence Definition Epidemiology Source of data Sexual abuse – child and women	 Lecture cum discussion Visit to Regional Forensic Science Laboratory 	 Quiz – MCQ Write visit report
п	2 (T)	of forensic nursing and	 Forensic Nursing Definition History and development Scope – setting of practice, areas of practice and subspecialties Ethical issues Roles and responsibilities of nurse INC & SNC Acts 	Lecture cum discussion	Short answerObjective type
III	7 (T)	Identify members of forensic team and describe role of forensic nurse	Forensic Team Members and their roles Comprehensive forensic nursing care of victim and family Physical aspects Psychosocial aspects Cultural and spiritual aspects Legal aspects Assist forensic team in care beyond scope of her practice Admission and discharge/referral/death of victim of violence Responsibilities of nurse as a witness Evidence preservation – role of nurses Observation Recognition	 Lecture cum Discussion Hypothetical/real case presentation Observation of post- mortem Visit to department of forensic medicine 	Objective type Short answer Write report



Unit	Time (Hrs)	Learning Outcomes	Content	Teaching/ Learning Activities	Assessment Methods
			Collection Preservation Documentation of Biological and other evidence related to criminal/traumatic event Forwarding biological samples for forensic examination		
IV	3 (T)	Describe fundamental rights and human rights commission	Introduction of Indian Constitution Fundamental Rights • Rights of victim • Rights of accused Human Rights Commission	 Lecture cum discussion Written Assignment Visit to prison	 Short answer Assessment of written assignment Write visit report
V	5 (T)	Explain Indian judicial system and laws	Sources of laws and law-making powers Overview of Indian Judicial System JMFC (Judicial Magistrate First Class) District State Apex Civil and Criminal Case Procedures IPC (Indian Penal Code)	Lecture cum discussion Guided reading Lecture cum	 Quiz Short answer
		Discuss the importance of POSCO Act	• IE Act (Indian Evidence Act) Overview of POSCO Act	discussion	



(Deemed University u/s of UGC Act,1956) **Grade 'A ++' Accredited by NAAC**

INTERNAL ASSESMENT: INTRODUCTION TO FORENSIC NURSING & INDIAN LAWS

THEORY (25 marks)

	THEORI (23 ma			
Item		Marks Allotted	Weightage	Marks
ASSIGNMENT		l .		
Written Assignments (2 X 5 marks)	10		
• Visit Report -1				
• Term Paper -1				
Presentation (2 X 6 marks) • Seminar -1 • Panel Discussion -1		12	40%	10
Group Project / Work / Report (1)	x 6 marks)	6		
Attendance		2		
Sessional Examinations			60%	15
Sessional Exam I	30marks	60		
Sessional Exam II	30marks			
	Total	90	100%	25

FINAL ASSESSMENT: INTRODUCTION TO FORENSIC NURSING & INDIAN LAWS

S.No	S.No Assessment			
1.	Internal Assessment	25		
2.	2. End Semester College Exam			
	Grand Total	50		



(Deemed University u/s of UGC Act,1956) **Grade 'A ++' Accredited by NAAC**

SIXTH SEMESTER



(Deemed University u/s of UGC Act,1956) **Grade 'A ++' Accredited by NAAC**

Credit Distribution in Sixth Semester of B.Sc Nursing Programme

Course Code	Course/Subject Title	Lecture (L)	Lab /Skill Lab (SL)	Practical (P)	Total Credit (C)
N-CHN(II)301	Child Health Nursing II	2	-	1	3
N-MHN(II)305	Mental Health Nursing II	2	-	2	4
NMLE 330	Nursing Management &Leadership	3	-	1	4
N-MIDW(I) / OBGN 335	Midwifery/Obstetrics and Gynaecology (OBG) NursingI including SBA module	3	1	3	7
SSCC(II) 325	Self-study/Co-curricular				
	Total	10	1	7	18

Sixth Semester Hours Distribution per Week

		H	Iours Per we	ek		Total
Course Code	Course/Subject Title	Lecture (L)	Lab /Skill Lab (SL)	Practical (P)	Hours Per Week	Total Hours 20 week
N-CHN(II) 301	Child Health Nursing II	2	-	4	6	120
N-MHN(II) 305	Mental Health Nursing II	2	-	8	10	200
NMLE 330	Nursing Management & Leadership	3	1	4	7	140
N-MIDW(I) / OBGN 335	Midwifery/Obstetrics and Gynaecology (OBG) NursingI including SBA module	3	2	12	17	340
SSCC(II) 325	Self-study/Co-curricular	-	-	-	-	-
Т	OTAL	10	2	28	40	800



(Deemed University u/s of UGC Act,1956) **Grade 'A ++' Accredited by NAAC**

CHILD HEALTH NURSING - II

PLACEMENT: VI SEMESTER

		Lecture (L)	Lab /Skill Lab		Practical (P)	Total Credit (C)	
Course Code	Course/Subject Title			(SL)					
N-CHN(II) 301	Child Health Nursing	Credits	Hrs	Credits	Hrs	Credits	Hrs	Credits	Hrs
	II	2	40	-	-	1	80	3	120

DESCRIPTION: This course is designed for developing an understanding of the modern approach to child-care, identification, prevention and nursing management of common health problems of neonates and children.

COMPETENCIES: On completion of the course, the students will be able to

- 1. Apply the knowledge of pathophysiology and provide nursing care to children with Cardiovascular, GI, genitourinary, nervous system disorders, orthopedic disorders, eye, ear and skin disorders and communicable diseases
- 2. Provide care to children with common behavioural, social and psychiatric problems
- 3. Manage challenged children
- 4. Identify the social and welfare services for challenged children



(Deemed University u/s of UGC Act,1956) **Grade 'A ++' Accredited by NAAC**

CHILD HEALTH NURSING - II

PROGRAMME OUTCOME AND COURSE OUTCOME MAPPING

	Course Outcomes	P01	P02	P03	P04	P05	P06	PO7	P08	P09	PO10
Theory	7										
CO 106	Develops care plan for hospitalized child with cardiovascular, Genito urinary, Gastrointestinal, nervous, Orthopedic, eye, ear, skin disorders & communicable disorders.	X					X				
CO 107	Determines management of children with behavioural and social problems.	X					Х				
Practica	l						•				
CO 108	Provides care for hospitalized child with Cardiovascular, Genito-urinary, Gastrointestinal, Nervous, Eye, Ear & Skin disorders		X	X							
CO 109	Demonstrates competency in managing children. with Orthopedic disorders & Communicable diseases.		X	X							
CO 110	Demonstrates skills in educating & counselling parents.				X			X			



Course	Outcomes		Competency]	Integration
		Units	Level	Vertical	Horizontal
Theory					
CO 106	Develops care plan for hospitalized child with cardiovascular, Genito urinary, Gastrointestinal, Nervous, Orthopedic, eye, ear, skin disorders & communicable diseases.		Shows How	Child Health Nursing I	-
CO 107	Determines management of children with behavioural and social problems.	and assist		Sociology	-
Practica	1				
CO 108	Provides care for hospitalized child with Cardiovascular, Gentito-urinary, Gastrointestinal, Nervous, Eye, Ear & Skin disorders	I	Does	Child Health	-
CO 109	Demonstrates competency in managing children with Orthopedic disorders & Communicable diseases.	II	Does	Nursing I Community Health Nursing I	-
CO 110	Demonstrates skills in educating & counselling parents.	III	Does	Psychology	-



(Deemed University u/s of UGC Act,1956)

Grade 'A ++' Accredited by NAAC

COURSE OUTLINE T – Theory

Time (Hrs)	Learning Outcomes		Teaching/ LearningActivities	Assessment Methods
	Describe the etiology			• Short answer
20 (1)	pathophysiology, clinical manifestation and nursing management of children with disorders of cardiovascular, gastrointestinal, genitourinary, and	 Identification and Nursing management of congenital malformations Congenital heart diseases: Cyanotic and Acyanotic (ASD, VSD, PDA, TOF) 	discussion • Demonstration andpractice session	Objective type Assessment ofskills with checklist
	nervous system	Hematological conditions:		
		b) Others: Anemia, Leukemia, Idiopathic thrombocytopenicpurpura, Hodgkins and non- hodgkins lymphoma		
		Gastro-intestinal system:	Refer/Consult -	
			SAM Operational guidelines on	
		Congenital hypertrophic pyloric stenosis, Hirschsprungs disease (Megacolon), Anorectal malformation. Malabsorption	facility-based management of children with severe acute malnutrition	
		Others: Gastroenteritis, Diarrhea, Vomiting, Protein energy malnutrition, Intestinal obstruction, Hepatic diseases, intestinal parasites		
		Genitourinary urinary system:		
		 Identification and Nursing management of congenital malformations. 		
		 Congenital: Wilms tumor, Extropy of bladder, Hypospadias, Epispadias, Obstructive uropathy 		
		Others: Nephrotic syndrome, Acute glomerulonephritis, renal failure		
		Nervous system:		
		Identification and Nursing management of congenital malformations		
		b) Others: Meningitis, Encephalitis, Convulsive disorders (convulsions and seizures), Cerebral palsy headinjury		
10 (T)	Describe the etiology, pathophysiology, clinical manifestation	Orthopedic disorders: • Club foot	Lecture cum discussionDemonstration	Short answerObjective typeAssessment of
	20 (T)	20 (T) Describe the etiology, pathophysiology, clinical manifestation and nursing management of children with disorders of cardiovascular, gastrointestinal, genitourinary, and nervous system 10 (T) Describe the etiology, pathophysiology,	20 (T) pathophysiology, clinical manifestation and nursing management of children with disorders of cardiovascular, gastrointestinal, genitourinary, and nervous system - Hematological conditions: a) Congenital: Hemophilia, Thalassemia b) Others: Anemia, Leukemia, Idiopathic thrombocytopenicpurpura, Hodgkins and non-hodgkins lymphoma Gastro-intestinal system: - Hematological conditions: a) Congenital: Hemophilia, Thalassemia b) Others: Anemia, Leukemia, Idiopathic thrombocytopenicpurpura, Hodgkins and non-hodgkins lymphoma Gastro-intestinal system: - Identification and Nursing management of congenital malformations. - Congenital: Cleft lip, Cleft palate, Congenital hypertrophic pyloric stenosis, Hirschsprungs disease (Megacolon), Anorectal malformation, Malabsorption syndrome, Abdominal wall defects, Hernia obstruction, Hepatic diseases, intestinal parasites Genitourinary urinary system: - Identification and Nursing management of congenital: Wilms tumor, Extropy of bladder, Hypospadias, Epispadias, Obstructive uropathy - Others: Nephrotic syndrome, Acute glomerulonephritis, renal failure Nervous system: - Identification and Nursing management of congenital malformations. - Congenital: Spina bifida, Hydrocephalous b) Others: Meningitis, Encephalitis, Convulsive disorders (convulsionsand seizures), Cerebral palsy headinjury Orthopedic disorders: - Club foot	20 (T) Describe the etiology, pathophysiology, clinical manifestation and nursing management of children with disorders of cardiovascular, gastrointestinal, genitourinary, and nervous system • Hematological conditions: a) Congenital: Hemophilia, Thalassemia b) Others: Anemia, Leukemia, Idiopathic thrombocytopenicpurpura, Hodgkins and non-hodgkins lymphoma Gastro-intestinal system: • Hematological conditions: a) Congenital: Hemophilia, Thalassemia b) Others: Anemia, Leukemia, Idiopathic thrombocytopenicpurpura, Hodgkins and non-hodgkins lymphoma Gastro-intestinal system: • Identification and Nursing management of congenital malformations. • Congenital Cleft lip, Cleft palate, Congenital Hypertrophic pyloric stenosis, Hirschsprungs disease (Megacolon), Anorectal malformation, Malabsorption syndrome, Abdominal wall defects, Hernia • Others: Gastroenteritis, Diarrhea, Vomiting, Protein energy malnutrition, Intestinal obstruction, Hepatic diseases, intestinal parasites Genitourinary urinary system: • Identification and Nursing management of congenital: Wilms tumor, Extropy of bladder, Hypospadias, Epispadias, Obstructive uropathy • Others: Nephrotic syndrome, Acute glomerulonephritis, renal failure Nervous system: • Identification and Nursing management of congenital malformations. a) Congenital: Wilms tumor, Extropy of bladder, Hypospadias, Epispadias, Obstructive uropathy • Others: Nephrotic syndrome, Acute glomerulonephritis, renal failure Nervous system: • Identification and Nursing management of congenital malformations a) Congenital: Wilms tumor, Extropy of bladder, Hypospadias, Epispadias, Obstructive uropathy • Others: Reningitis, Encephalitis, Convulsive disorders (convulsionsand seizures), Cerebat plasy headinjury Orthopedic disorders: • Lecture cum discussion and permanic of congenital malformations a) Congenital malformations b) Others: Mental discussion and



Unit	Time (Hrs)	Learning Outcomes	Content	Teaching/ Learning Activities	Assessment Methods
	(1113)	management of	Hip dislocation and	Practice session	skills with
		children with	• Fracture	 Clinical practice 	checklist
		Orthopedic disorders,	Disorder of eye, ear and skin:		
		eye, ear and skin disorders	Refractory errors		
		5	Otitis media and		
	measures and strategies	Atopic dermatitis			
		for children with communicable diseases	Communicable diseases in children, their identification/ diagnosis, nursing management in hospital, in home, control & prevention:		
			Tuberculosis		
			Diphtheria		
			• Tetanus		
			• Pertussis		
			Poliomyelitis		
			• Measles		
			Mumps, and		
			Chickenpox		
			• HIV/AIDS		
			Dengue fever		
			• COVID-19		



Grade 'A ++' Accredited by NAAC

III	10 (T) Describe the management of children with behavioral & social problems Identify the social & welfare services for challenged children	Management of behavior and social problems in children Child Guidance clinic Common behavior disorders in children and management Enuresis and Encopresis Nervousness Nail biting Thumb sucking Temper tantrum Stealing Aggressiveness Juvenile delinquency School phobia Learning disability Psychiatric disorders in children and management Childhood schizophrenia Childhood depression Conversion reaction Posttraumatic stress disorder Autistic spectrum disorders	• Field visits to child	 Short answer Objective type Assessment of field reports
-----	--	--	-------------------------	---

Unit	Time (Hrs)	Learning Outcomes	Content	Teaching/ Learning Activities	Assessment Methods
			Eating disorder in children and management		
			o Obesity		
			Anorexia nervosa		
			o Bulimia		
			Management of challenged children.		
			o Mentally		
			o Physically		
			o Socially		
			o Child abuse,		
			Substance abuse		
			Welfare services for challenged children in India		

CHILD HEALTH NURSING - II - CLINICAL PRACTICUM (1 Credit - 80 hours)

Given under Child Health Nursing - I as I & II



(Deemed University u/s of UGC Act,1956) **Grade 'A ++' Accredited by NAAC**

INTERNAL ASSESMENT: CHILD HEALTH NURSING – II THEORY (25 marks)

Item	Marks Allotted	Weightage	Marks	
ASSIGNMENT	I			
Written Assignments (2 X 5 marks)		10		
Term Paper –I				
Concept Map-1				
Presentation (2 X 6 marks) • Seminar -1 • Panel Discussion -1		12	40%	10
Group Project / Work / Report (1 x 6	marks)	6		
Attendance		2		
Sessional Examinations			60%	15
Sessional Exam I	30marks	60		
Sessional Exam II	30marks			
	Total	90	100%	25



(Deemed University u/s of UGC Act,1956) **Grade 'A ++' Accredited by NAAC**

INTERNAL ASSESMENT: CHILD HEALTH NURSING – II PRACTICAL (25 marks)

Item	Marks Allotted	Weightage	Marks	
ASSIGNMENT				
Clinical Presentation –1	3			
Drug Study Report & Presentation -1	2			
Case study Report including Care Plan -1	5			
Clinical Performance Evaluation:	10		10	
Medical, Surgical, ICU			40%	
End of Posting OSCE:		5	40 /0	
Completion of Procedure & Clinical Requirements		3		
Attendance		2		
Sessional Exam				
OSCE	30	60%		
DOPS	20 marks		00%	15
Total		60	100%	25



(Deemed University u/s of UGC Act,1956) **Grade 'A ++' Accredited by NAAC**

OSCE (Sessional Exam)

Exar	miner I	Examiner II				
Station I Station II		Station III	Station IV			
Manned	Unmanned	Manned	Unmanned			
5 minutes	5 minutes	5 minutes	5 minutes			
3 marks	2 marks	3 marks	2 marks			

Duration: 20 minutes

OSCE Marks: 10 (to be converted to 5 for End of Posting OSCE)

Directly Observed Practical in the Clinical Setting (DOP)

S.No	Procedure
1	Pediatric History collection
2	Pediatric Physical Examination
3	Feeding children
4	Insertion of suppositories
5	Administration of Oral Medication
6	Administration of IV Fluid administration



(Deemed University u/s of UGC Act,1956) **Grade 'A ++' Accredited by NAAC**

OSCE Bank for Practical Examination:

Station Number	Type of Station	Skill
1	Unmanned	Application of Restraints
2	Unmanned	Preparation of different Fluid strength
3	Unmanned	Calculation & Preparation of IV Fluids
4	Manned	Administration of O ₂
5	Manned	Naso gastric Feeding
6	Manned	PLS

FINAL ASSESSMENT: CHILD HEALTH NURSING - II THEORY

S.No	Assessment	Marks	
1.	Internal Assessment (Sem I +Sem II) 25+25/2= 25	25	
2.	University Exam - Duration 3 hours	75	
	Grand Total		

FINAL ASSESSMENT: CHILD HEALTH NURSING - II PRACTICAL

S.No	Assessment	Marks	
1.	Internal Assessment (Sem V +Sem VI) 25+25= 50	50	
2.	University Exam - Duration 3 hours	50	
	Grand Total		



(Deemed University u/s of UGC Act,1956) **Grade 'A ++' Accredited by NAAC**

MENTAL HEALTH NURSING - II

PLACEMENT: VI SEMESTER

Course Code	Course/Subject Title	Lecture(L)		Lab/SkillLab (SL)		Practica	l(P)	Total Credit (C)		
N-MHN(II) 305	Mental Health Nursing II	Credits	Hrs	Credits	Hrs	Credits	Hrs	Credits	Hrs	
		2	40	=	-	2	160	4	200	

DESCRIPTION: This course is designed to provide the students with basic understanding and skills essential to meetpsychiatric emergencies and perform the role of community mental health nurse.

COMPETENCIES: On completion of the course, the students will be able to

- 1. Apply nursing process in providing care to patients with substance use disorders, and personality and sexual disorders.
- 2. Apply nursing process in providing care to patients with behavioural and emotional disorders occurring duringchildhood and adolescence.
- 3. Apply nursing process in providing care to patients with organic brain disorders.
- 4. Identify and respond to psychiatric emergencies.
- 5. Carry out crisis interventions during emergencies under supervision.
- 6. Perform admission and discharge procedures as per MHCA 2017.
- 7. Explore the roles and responsibilities of community mental health nurse in delivering community mental healthservices.



(Deemed University u/s of UGC Act,1956) **Grade 'A ++' Accredited by NAAC**

MENTAL HEALTH NURSING - II

PROGRAMME OUTCOME AND COURSE OUTCOME MAPPING

	Course Outcomes	P01	P02	P03	P04	P05	P06	PO7	P08	P09	PO10
Theory											
CO 111	Determines the management of patients with substance abuse, personality and sexual disorders.						X				
CO 112	Explains the management of patients behavioural, emotional and organic brain disorders.						X				
CO 113	Describes Psychiatric Emergencies, Crisis intervention & legal issues in mental health nursing.					X	X				
CO 114	Explains community mental health services.	X					X				
Practica	ıl						Į.	Į.			
CO 115	Demonstrates competency in providing family psychoeducation						X	X			
CO 116	Demonstrates skill in care of patients at de-addiction center.		X	X							



Course	Course Outcomes		ourse Outcomes		Competency		Integration
		Units	Level	Vertical	Horizontal		
Theory	7						
	Determines the management of patients with substance abuse, personality and sexual disorders.	,	Knows How	Sociology Community Health Nursing II			
CO 112	Explains the management of patients behavioural, emotional and organic brain disorders.	III,IV	Knows How	Psychology	Community		
	Describes Psychiatric Emergencies, Crisis intervention & legal issues in mental health nursing.		Knows How	Sociology Community Health Nursing II	Health Nursing II		
CO 114	Explains community mental health services.	VIII	Knows How	Community Health Nursing II			
Practica	al						
	Demonstrates competency in providing family psychoeducation	V,VII	Does	-	-		
	Demonstrates skill in care of patients at de-addiction center.	I	Shows How		-		



Grade 'A ++' Accredited by NAAC

COURSE OUTLINE T-Theory

Unit	Time (Hrs)	Learning Outcomes	Content	Teaching/ Learning Activities	Assessment Methods
I	6 (T)	diagnostic criteria and management ofpatients with substance use disorders Describe the etiology, psycho- dynamics, clinical manifestations, diagnostic criteria and	Nursing Management of Patients with Substance Use Disorders Prevalence and incidence Commonly used psychotropic substance: classifications, forms, routes, action, intoxication and withdrawal Psychodynamics/etiology of substance use disorder (Terminologies: Substance Use, Abuse, Tolerance, Dependence, Withdrawal) Diagnostic criteria/formulations Nursing Assessment: History (substance history), Physical, mental assessment and drug and drug assay Treatment (detoxification, antabuse and narcotic antagonist therapy and harm reduction, Brief interventions, MET, refusal skills, maintenance therapy) andnursing management of patients with substance use disorders Special considerations for vulnerable population Follow-up and home care and rehabilitation Nursing Management of Patient with Personality and Sexual Disorders Prevalence and incidence Classification of disorders Etiology, psychopathology, characteristics, diagnosis Nursing Assessment: History, Physical and mental health assessment Treatment modalities and nursing management of patients with personality, and sexual disorders Geriatric considerations Geriatric considerations Follow-up and home care and rehabilitation	 Lecture cum discussion Case discussion Case presentation Clinical practice Lecture cum discussion Case discussion Case presentation Clinical practice 	 Essay Short answer Assessment of patient management problems Essay Short answer Assessment of patient management problems
Ш	8 (T)	adolescent disorders	Nursing Management of Behavioural & Emotional Disorders occurring during Childhood and Adolescence (Intellectual disability, autism, attention deficit, hyperactive disorder, eating disorders, learning disorder) • Prevalence and incidence • Classifications • Etiology, psychodynamics, Characteristics, diagnostic criteria /formulations	 Lecture cum discussion Case discussion Case presentation Clinical practice 	 Essay Short answer Assessment of patient management problems



Unit	Time	Learning	Content	Teaching/ Learning	
	(Hrs)	Outcomes		Activities	Methods
			Nursing Assessment: History, Physical, montal status examination and IO assessment.		
			mental status examination and IQ assessment		
			• Treatment modalities and nursing		
			management of childhood disorders including		
			intellectual disability		
		- · · ·	Follow-up and home care andrehabilitation		
IV	5 (T)	Describe the etiology, psycho-	Nursing Management of Organic Brain Disorders (Delirium, Dementia, amnestic	Lecture cum discussion	• Essay
		pathology, clinical	disorders)	discussion	 Short answer
		manifestations,	Prevalence and incidence	 Case discussion 	• Assessment of
		diagnostic criteria	Classification	Case presentation	patient
		and management of	• Etiology, psychopathology, clinical features,	Su de la contraction	management
		organic brain	diagnosis and Differential diagnosis	Clinical practice	problems
		disorders.	• Nursing Assessment: History, Physical,		
			mental and neurological assessment		
			Treatment modalities and nursing		
			management of organic brain disorders		
			• Follow-up and home care and rehabilitation		
V	6 (T)	Identify psychiatric	Psychiatric Emergencies and Crisis	Lecture cum	Short answer
•	0(1)	emergencies and	Intervention	discussion	
		carry out crisis	Types of psychiatric emergencies (attempted)	. C 1::-	Objective type
		intervention	suicide, violence/ aggression, stupor, delirium	Case discussion	
			tremens and other psychiatric emergencies)	 Case presentation 	
			and their managements	Clinical practice	
			Maladaptive behaviour of individual and	F	
			groups, stress, crisis and disaster(s)		
			Types of crisis		
			Crisis intervention: Principles, Techniques		
			and Process		
			- Stress reduction interventions as per stress		
			adaptation model		
			- Coping enhancement		
			- Techniques of counseling		
VI	4 (T)	Explain legal	Legal Issues in Mental Health Nursing	Lecture	Short answer
		aspects applied in	Overview of Indian Lunacy Act and The	cum	Objective type
		mental health	Mental Health Act 1987	discussio	- Objective type
		settings and role of the nurse	(Protection of Children from Sexual	n	
		uic nuisc	Offence) POSCO Act	 Case discussion 	
			Mental Health Care Act (MHCA) 2017		
			Rights of mentally ill clients		
			Forensic psychiatry and nursing		
			Acts related to narcotic and psychotropic		
			substances and illegal drug trafficking		



Unit	Time (Hrs)	Learning Outcomes	Content	Teaching/Learning Activities	Assessment Methods
			 Admission and discharge procedures as per MHCA 2017 Role and responsibilities of nurses in implementing MHCA 2017 		
VII	5 (T)	Describe the model of preventive psychiatry Describe Community Mental health services and role of the nurse	 Community Mental Health Nursing Development of Community Mental Health Services: National mental health policy viz. National Health Policy National Mental Health Program Institutionalization versus Deinstitutionalization Model of Preventive psychiatry Mental Health Services available at the primary, secondary, tertiary levels including rehabilitation and nurses' responsibilities Mental Health Agencies: Government and voluntary, National and International Mental health nursing issues for special populations: Children, Adolescence, Women Elderly, Victims of violence and abuse, Handicapped, HIV/AIDS etc. 	Lecture cum discussion Clinical/ field practice Field visits to mental health service agencies	 Short answer Objective type Assessment of the field visit reports



(Deemed University u/s of UGC Act,1956) **Grade 'A ++' Accredited by NAAC**

CLINICAL PRACTICUM – 2 Credits (80 hours)

Clinical Practicum for Mental Health Nursing - I & II are given under Mental Health Nursing - I Clinical Practicum

${\bf INTERNAL\ ASSESMENT:\ MENTAL\ HEALTH\ NURSING-II\ THEORY}$

(25 marks)

Item		Marks Allotted	Weightage	Marks
ASSIGNMENT				
Written Assignments (2 X 5 marks)		10		
• Term Paper -1				
• Concept Map -1				
Presentation (2 X 6 marks) • Seminar -1 • Panel Discussion -1		12	40%	10
Group Project / Work / Report (1 x 6 r	marks)	6		
Attendance		2		
Sessional Examinations			60%	15
Sessional Exam I	30marks	60		
Sessional Exam II	30marks			
	Total	90	100%	25



(Deemed University u/s of UGC Act,1956) **Grade 'A ++' Accredited by NAAC**

INTERNAL ASSESMENT: MENTAL HEALTH NURSING – II PRACTICAL (25 marks)

Item	Marks Allotted	Weightage	Marks	
ASSIGNMENT				
Clinical Presentation -1		3		
Drug Report & Presentation -1		2		
Case study Report including Care Plan -1		5		
Clinical Performance Evaluation - 2		10	40%	10
End of Posting OSCE:		5		
Completion of Procedure & Clinical Requirements		3		
Attendance		2		
Sessional Exam				
OSCE	10 marks	30	60%	
DOPS	20 marks		00%	15
Γotal		60	100%	25



(Deemed University u/s of UGC Act,1956) **Grade 'A ++' Accredited by NAAC**

OSCE (Sessional Exam)

Exar	miner I	Examiner II		
Station I	Station II	Station III	Station IV	
Manned	Unmanned	Manned	Unmanned	
5 minutes	5 minutes	5 minutes	5 minutes	
3 marks 2 marks		3 marks	2 marks	

Duration: 20 minutes

OSCE Marks: 10 (to be converted to 5 for End of Posting OSCE)

Directly Observed Practical in the Clinical Setting (DOP)

S.No	Procedure
1	History Taking
2	Physical Examination
3	Individual psycho education

OSCE Bank for Practical Examination:

Station Number	Type of Station	Skill
1	Unmanned	Process Recording
2	Unmanned	Identifying the disease Condition
3	Unmanned	Identifying the Classification of Drugs
4	Manned	Admission & Discharge counseling
5	Manned	Neurological Examination



(Deemed University u/s of UGC Act,1956)

Grade 'A ++' Accredited by NAAC

NURSING MANAGEMENT AND LEADERSHIP

PLACEMENT: VI Semester

Course Code	Course/Subject Title	Lecture(L) Lab/SkillLa (SL)		killLab	Practica	l(P)	Total Credit (C)		
NMLE 330	Nursing Management	Credits	Hrs	Credits	Hrs	Credits	Hrs	Credits	Hrs
	&Leadership	3	60	-	-	1	80	4	140

DESCRIPTION: This course is designed to enable students to acquire knowledge and competencies in areas of administration, and management of nursing services and education. Further prepares the students to develop leadership competencies and perform their role as effective leaders in an organization.

COMPETENCIES: On completion of the course, the students will be able to

- 1. Analyze the health care trends influencing development of nursing services and education in India.
- 2. Describe the principles, functions and process of management applied to nursing.
- 3. Develop basic understanding and beginning competencies in planning and organizing nursing services in a hospital.
- 4. Apply the concept of human resource management and identify the job description for all categories of nursingpersonnel including in service education.
- 5. Discuss the principles and methods of staffing and scheduling in an individual hospital/nursing unit.
- 6. Develop skill in management of materials and supplies including inventory control.
- 7. Develop team working and inter professional collaboration competencies.
- 8. Identify effective leadership styles and develop leadership competencies.
- 9. Utilize the knowledge of principles and line of control and participate in quality management and evaluation activities.
- 10. Utilize the knowledge related to financial planning in nursing services and education during budgetary process.
- 11. Apply the knowledge of nursing informatics in maintenance of records and reports relevant to patient information, nursing care and progress.
- 12. Demonstrate understanding of the INC guidelines for establishment and accreditation of educational institutions in terms of faculty norms, physical infrastructure and clinical facilities.
- 13. Demonstrate beginning competencies in planning, organizing and staffing at college including implementation and evaluation of curriculum.
- 14. Identify the legal issues and laws relevant to nursing practice and education.
- 15 Apply the knowledge and utilize the various opportunities for professional advancement.



(Deemed University u/s of UGC Act,1956)

Grade 'A ++' Accredited by NAAC

NURSING MANAGEMENT & LEADERSHIP PROGRAMME OUTCOME AND COURSE OUTCOME MAPPING

	Course Outcomes	P01	P02	P03	P04	P05	P06	PO7	P08	P09	PO10
Theory	7										
CO 117	Describes the trends of nursing service & basic management principles applied to nursing.								X		X
CO 118	Describes the management of nursing services in hospital and community.				X				X		
CO 119	Explains administrative functioning of nursing education institutions.			-	X				X		
CO 120	Discusses ethical and legal responsibilities of a professional nurse					X			X		

Course Outcomes			Competency	Ir	tegration
		Units	Level	Vertical	Horizontal
	Describes the trends of nursing service & basic management principles applied to nursing.		Knows How	Community Health Nursing II	-
CO 118	Describes the management of nursing services in hospital and community.	III to XII	Shows How	Psychology Health Informatics Community Health Nursing I	-
	Explains administrative functioning of nursing education institutions.	XIII to XVI		Nursing Education	-
CO 120	Discusses ethical and legal responsibilities of a professional nurse		Knows How	Professional Values & Ethics	-



Unit	Time (Hrs)	0	Content	Teaching/ Learning Activities	Assessment Methods
I	` ′	Explore the health care, development of nursing services and education in India and trends	Health Care and Development of Nursing Services in India Current health care delivery system of India – review Planning and development of nursing services and education at global and national scenario Recent trends and issues of nursing service and management	 Lecture cum discussion Directed reading and written assignment 	 Short answer Assessment of assignment
п	2 (T)	Explain the principles and functions of management applied to nursing Describe the introductory concepts of management as a process	Management Basics Applied to Nursing Definitions, concepts and theories of management Importance, features and levels of management Management and administration Functions of management Principles of management Role of a nurse as a manager Introduction to Management Process Planning Organizing Staffing Directing/Leading Controlling MANAGEMENT OF NURSING	Lecture and discussion	• MCQ • Short answer
	4 (Tr)	Describe d	SERVICES	15:	D
III	4(1)	Describe the essential elements of planning	 Planning Nursing Services Vision, Mission, philosophy, objectives Nursing service policies, procedures and manuals Functional and operational planning 	 Lecture and Discussion Visit to specific hospital/ patient care units Demonstration of disaster drill in the respective setting 	 Formulate Mission & Vision Statement for the nursing department/ unit Assessment



Unit	Time (Hrs)	Learning Outcomes	Content	Teaching/ Learning Activities	Assessment Methods
			 Strategic planning Program planning – Gantt chart & milestone chart Budgeting – concepts, principles, types, Budget proposal, cost benefit analysis Planning hospital and patient care unit (Ward) Planning for emergency and disaster 		of problem- solving exercises • Visit Report
IV	4 (T)	Discuss the concepts of organizing including hospital organization	Organizing Organizing as a process – assignment, delegation and coordination Hospital – types, functions & organization Organizational development Organizational structure Organizational charts Organizational effectiveness Hospital administration, Control & line of authority Hospital statistics including hospital utilization indices Nursing care delivery systems and trends Role of nurse in maintenance of effective organizational climate	 Lecture cum discussion Comparison of organizational structure of various organizations Nursing care delivery systems –assignment Preparation of Organizational chart of hospital/ Nursing services 	Short answer Assessment of assignment
V	6 (T)		 Staffing (Human resource management) Definition, objectives, components and functions Staffing & Scheduling Staffing - Philosophy, staffingactivities Recruiting, selecting, deployment Training, development, credentialing, retaining, promoting, transfer, terminating, superannuation Staffing units - Projecting staffing requirements/calculation of requirements of staff resources Nurse patient ratio, Nurse Population ratio as per SIU norms/IPH Norms, and Patient classification system Categories of nursing personnel including job description of all levels Assignment and nursing care responsibilities 	 Lecture and discussion Role play Games self-assessment, case discussion and practice session Calculation of staffing requirements for a specifiedward 	Formulate Job description at different levels of care & compare with existing system Preparation of duty roster



Unit	Time	U	Content	Teaching/ Learning Activities	Assessment
VI	(Hrs)	Explain the procedural steps of material management Develop managerial skill in inventory control and actively participate in procurement process Describe the important methods of supervision and guidance	 Turnover and absenteeism Staff welfare Discipline and grievances In-Service Education Nature and scope of in-service education program Principles of adult learning – review Planning and organizing in-service educational program Methods, techniques and evaluation Preparation of report Material Resource Management Procurement, purchasing process, inventory control & role of nurse Auditing and maintenance in hospital and patient care unit Directing and Leading Definition, principles, elements of directing Supervision and guidance Participatory management Inter-professional collaboration Management by objectives Team management Assignments, rotations Maintenance of discipline Leadership in management 	 Visit to inventory store of the institution Lecture and discussion Demonstration of record & report maintenance in specific wards/ departments 	Preparation of MMF/records Preparation of log book & condemnation documents Visit Report Assignment on Reports & Records maintained in nursing department/ Preparation of protocols and manuals
VII	4 (T)	Discuss the significance and changing trends of nursing leadership Analyze the different leadership styles and develop leadership competencies	Leadership Definition, concepts, and theories Leadership principles and competencies Leadership styles: Situational leadership, Transformational leadership Methods of leadership development Mentorship/preceptorship in nursing Delegation, power & politics, empowerment, mentoring and coaching Decision making and problem solving	 Lecture cum discussion Self-assessment Report on types of leadership adopted at different levels of health care in the given setting Problem solving/ Conflict management exercise Observation of managerial roles at different levels (middle level mangers-ward incharge, ANS) 	 Short answer Essay Assessment of exercise/ report



Unit	Time (Hrs)	Learning Outcomes	Content	Teaching/ Learning Activities	Assessment Methods
			Conflict management and negotiationImplementing planned change		
VIII	4 (T)	Explain the process of controlling and its activities	 Controlling Implementing standards, policies, procedures, protocols and practices Nursing performance audit, patient satisfaction Nursing rounds, Documentation – records and reports Total quality management – Quality assurance, Quality and safety Performance appraisal Program evaluation review technique(PERT) Bench marking, Activity plan (Gantt chart) Critical path analysis 	Lecture cum discussion Preparation of policies/ protocols for nursing units/ department	Assessment of prepared protocols
IX	4 (T)	Explain the concepts of organizational behavior and group dynamics	Organizational Behavior and Human Relations Concepts and theories of organizational behavior Group dynamics Review – Interpersonal relationship Human relations Public relations in the context of nursing Relations with professional associations and employee unions Collective bargaining Review – Motivation and morale building Communication in the workplace – assertive communication Committees – importance in the organization, functioning	Lecture and discussion Role play/ exercise – Group dynamics & human relations	Short answerOSCE
X	2 (T)	Describe the financial management related to nursing services	Financial Management Definition, objectives, elements, functions, principles & scope of financial management Financial planning (budgeting for nursing department) Proposal, projecting requirement forstaff, equipment and supplies for — Hospital & patient care units & emergency and disaster units	 Lecture cum discussion Budget proposal review Preparation of budget proposalfor a specific department 	Short answerEssayAssessment of assignment



Unit	Time	Learning	Content	Teaching/ Learning	Assessment
	(Hrs)	Outcomes		Activities	Methods
			Budget and Budgetary process		
			Financial audit		
XI	1 (T)	Review the	Nursing Informatics/ Information	• Review	 Short answer
		concepts,	Management – Review	Practice session	
		principles and	Patient records		
		methods and use of nursing	Nursing records	Visit to departments	
		informatics	Use of computers in hospital, collegeand		
			community		
			Telemedicine & Tele nursing		
			Electronic Medical Records (EMR),EHR		
XII	1 (T)	Review	Personal Management – Review	• Review	
		personal	Emotional intelligence	Discussion	
		management in	Resilience building	• Discussion	
		terms of management of	• Stress and time management – de-stressing		
		emotions, stress	Career planning		
		and resilience			
			MANAGEMENT OF NURSING		
			EDUCATIONAL INSTITUTIONS		
XIII	4 (T)	Describe the	Establishment of Nursing Educational	 Lecture and discussion 	 Visit report
		process of establishing educational	Institutions	Visit to one of the	
			Indian Nursing Council norms and guidelines – Faculty norms, physical	regulatorybodies	
		institutions and	facilities, clinical facilities, curriculum		
		its accreditation	implementation, and evaluation		
		guidelines	/examination guidelines		
			Coordination with regulatory bodies –INC		
			and State Nursing Council		
			• Accreditation – Inspections		
			Affiliation with university/State council		
			/board of examinations		
XIV	4 (T)	Explain the	Planning and Organizing	Directed reading – INC	• Shor
2 3.1 V	(1)	planning and	Philosophy, objectives and mission of the	Curriculum	tanswer
		organizing	college		
		functions of a	Organization structure of school/college	Preparation of organizational structure	• Essay
		nursing college	Review – Curriculum planning	of the college	 Assessment
			• Planning teaching and learning experiences,		of assignment
			clinical facilities – masterplan, time table and clinical rotation	• Written assignment – writingphilosophy of a	
				teaching department	
			Budget planning – faculty, staff, equipment Statupplies AV side I shoot import library		
			& supplies, AV aids, Labequipment, library books, journals, computers and maintenance		
			 Infrastructure facilities – college, classrooms, 		
			hostel, library, labs,		
			noster, norary, raus,		



Unit	Time	Learning	Content	Teaching/ Learning	Assessment
	(Hrs)	Outcomes		Activities	Methods
			computer lab, transport facilities		
			• Records & reports for students, staff,		
			faculty and administrative		
			Committees and functioning		
			Clinical experiences		
XV	4 (T)	Develop	Staffing and Student Selection	 Guided reading on 	 Short answer
		understanding	• Faculty/staff selection, recruitment and	facultynorms	Activity
		of staffing the college and	placement, job description	Faculty welfare	report
		selecting the	Performance appraisal	activitiesreport	• Assessment
		students	Faculty development	Writing job	of job
			Faculty/staff welfare	description oftutors	description
			Student recruitment, admission, clinical		1
			placement		
XVI	4 (T)	Analyze the	Directing and Controlling	 Review principles of 	• Short
		leadership and	Review – Curriculum implementation and	evaluation	answer
		management	evaluation	• Assignment – Identify	 Assessment of
		activities in an educational	Leadership and motivation, supervision –	disciplinary problems	assignment
		organization	review	amongstudents	and record
			Guidance and counseling	Writing student record	
			Quality management – educational audit	8	
			Program evaluation, evaluation of		
			performance		
			Maintaining discipline		
			Institutional records and reports –		
			administrative, faculty, staff and students		
XVII	4 (T)		PROFESSIONAL CONSIDERATIONS		
			Review – Legal and Ethical Issues		
		laws relevant to nursing	• Nursing as a profession – Characteristics of		
		practice	a professional nurse		
		praetice	Nursing practice – philosophy, aimand		
			objectives		
			 Regulatory bodies – INC and SNC 		
			constitution and functions		
			Review – Professional ethics		
			Code of ethics and professional conduct – INC & ICN		
			• Practice standards for nursing – INC		
			• International Council for Nurses (ICN)		
			Legal aspects in nursing:		
			Consumer protection act, patient rights		
			Legal terms related to practice, legal		



(Deemed University u/s of UGC Act,1956) **Grade 'A ++' Accredited by NAAC**

Unit	Time	Learning	Content	Teaching/	Assessment
	(Hrs)	Outcomes		Learning	Methods
				Activities	
			system – types of law, tort law & liabilities		
			• Laws related to nursing practice –negligence, malpractice,		
			breach, penalties		
			 Invasion of privacy, defamation of character 		
			• Nursing regulatory mechanisms – registration, licensure,		
			renewal, accreditation, nurse practice act, regulation for		
			nurse practitioner/specialist nursing practice		
XVIII	2 (T)	Explain	Professional Advancement	 Prepare 	 Assessment
		various	Continuing Nursing Education	journal list	of
		opportunities	Career opportunities	available	assignments
		for	• Membership with professional organizations – national	in India	
		professional	and international	 Write an 	
		advancement	Participation in research activities	article –	
			• Publications – journals, newspaper	research/	
				clinical	

Note: Less than 1 credit lab hours are not specified

CLINICAL PRACTICUM

Clinical: 2 Credits (80 hours) 2 weeks \times 40 hours per week = 80 hours

Practice Competencies:

Hospital

- 1. Prepare organizational chart of hospital/Nursing services/nursing department
- 2. Calculate staffing requirements for a particular nursing unit/ward
- 3. Formulate Job description at different levels of care
- 4. Prepare duty roster for staff/students at different levels
- 5. Participate in procuring/purchase of equipment & supplies
- 6. Prepare log book/MMF for specific equipment/materials
- 7. Maintain and store inventory and keep daily records
- 8. Prepare and maintain various records & reports of the settings incident reports/adverse reports/audit reports
- 9. Prepare and implement protocols & manuals
- 10. Participate in supervision, evaluation and conducting in service education for the staff

College & Hostel

- 1. Prepare organizational chart of college
- 2. Formulate job description for tutors
- 3. Prepare Master plan, time table and clinical rotation
- 4. Prepare student anecdotes
- 5. Participate in planning, conducting and evaluation of clinical teaching
- 6. Participate in evaluation of students' clinical experience
- 7. Participate in planning and conducting practical examination OSCE end of posting

CLINICAL POSTING: Management experience in hospital & college.



(Deemed University u/s of UGC Act,1956) **Grade 'A ++' Accredited by NAAC**

INTERNAL ASSESMENT: NURSING MANAGEMENT & LEADERSHIP THEORY (25 marks)

Item	Marks Allotted	Weightage	Marks
ASSIGNMENT			
Written Assignments (2 X 5 marks)	10		
• Preparation of Policies & Protocols -1			
Organizational Chart -1			
Presentation (2 X 6 marks) • Seminar-1 • Role Play -1	12	40%	10
Group Project / Work / Report (1 x 6 marks)	6		
Attendance	2		
Sessional Examinations		60%	15
Sessional Exam I 30marks	60		
Sessional Exam II 30marks			
Total	90	100%	25

(Deemed University u/s of UGC Act,1956) **Grade 'A ++' Accredited by NAAC**

UNIVERSITY EXAMINATION: NURSING MANAGEMENT & LEADERSHIP

S. No	Assessment	Marks
1.	NURSING MANAGEMENT & LEADERSHIP	75 marks

FINAL ASSESSMENT: NURSING MANAGEMENT & LEADERSHIP

S. No	Assessment	Marks
1.	Internal Assessment	25
2.	University Exam - Duration 3 hours	75
	100	



(Deemed University u/s of UGC Act,1956) **Grade 'A ++' Accredited by NAAC**

MIDWIFERY/OBSTETRICS AND GYNECOLOGY (OBG) NURSING - I including SBA module

PLACEMENT: VI SEMESTER

Course Code	Course/Subject Title	Lecture(L)		Lab/SkillLab (SL)		Practical(P)		Total Credit (C)	
N-MIDW(I) /OBGN	Midwifery/ Obstetrics and	Credits	Hrs	Credits	Hrs	Credits	Hrs	Credits	Hrs
335	Gynecology (OBG) Nursing I including SBA module	3	60	1	40	3	240	7	340

DESCRIPTION: This course is designed for students to develop knowledge and competencies on the concepts and principles of midwifery. It helps them to acquire knowledge and skills in rendering respectful maternity care to woman during antenatal, intranatal and postnatal periods in hospitals and community settings. It further helps to develop skills in managing normal neonates and participate in family welfare programs.

COMPETENCIES: On completion of the program, the students will be able to

- 1. Demonstrate professional accountability for the delivery of nursing care as per INC standards/ICM competencies that are consistent with moral, altruistic, legal, ethical, regulatory and humanistic principles in midwifery practice.
- 2. Communicate effectively with individuals, families and professional colleagues fostering mutual respect and shareddecision making to enhance health outcomes.
- 3. Recognize the trends and issues in midwifery and obstetrical nursing.
- 4. Review and describe the anatomy and physiology of human reproductive system and conception.
- 5. Describe and apply physiology in the management of normal pregnancy, birth and puerperium.
- 6. Demonstrate competency in providing respectful and evidence based maternity care for women during the antenatal, intranatal and postnatal period.
- 7. Uphold the fundamental human rights of individuals when providing midwifery care.
- 8. Promote physiologic labour and birth, and conduct normal childbirth.
- 9. Provide evidence based essential newborn care.
- 10. Apply nursing process approach in caring for women and their families.
- 11. Describe the methods of contraception and role of nurse/midwife in family welfare services.
- 12. Recognize the importance of and actively participate in family welfare programs.
- 13. Provide youth friendly health services and care for women affected by gender based violence.



(Deemed University u/s of UGC Act,1956) **Grade 'A ++' Accredited by NAAC**

MIDWIFERY/OBSTETRIC & GYNAECOLOGY NURSING I PROGRAMME OUTCOME AND COURSE OUTCOME MAPPING

	Course Outcomes	P01	P02	P03	P04	P05	P06	P07	P08	P09	PO10
Theory											
CO 121	Recognizes the concept of midwifery and obstetrical nursing.	X					X				
CO 122	Describes assessment and management of women during antenatal, intra natal and postnatal period along with their neonates.	X					X				
CO 123	Determines the role of nurse in family welfare programmes.	X					X				
Practica	1	1				I	I	1			
CO 124	Provides comprehensive care to women during antenatal period.		X	X							
CO 125	Demonstrates competency in providing comprehensive care to women during intranatal period.		X	X							
CO 126	Provides comprehensive care to women during post-natal period.		X	X							



Course	Outcomes		Competency]	Integration
		Units	Level	Vertical	Horizontal
Theory					
CO 121	Recognizes the concept of midwifery and obstetrical nursing.	I,II	Knows		-
CO 122	Describes assessment and management of women during antenatal, intra natal and postnatal period along with their neonates.	III,IV, V,VI	Knows How	Child Health Nursing I	-
CO 123	Determines the role of nurse in family welfare programmes.	VII	Knows How	Community health Nursing I	-
		Practio	cal		
CO 124	Provides comprehensive care to women during antenatal period.	III	Does	-	-
CO 125	Demonstrates competency in providing comprehensive care to women during intranatal period.	IV	Does		-
CO 126	Provides comprehensive care to women during post-natal period.	V,VI	Does	Child Health Nursing I	-



(Deemed University u/s of UGC Act,1956)

Grade 'A ++' Accredited by NAAC

COURSE OUTLINE

$T-Theory,\,SL/L-Skill\,\,Lab/Lab,\,C-Clinical$

Un	Time	Learning	Content	Teaching/	Assessment
it	(Hrs)	Outcomes		Learning Activities	Methods
Ī	8 (T)	Explain the history and current scenario of midwifery in India Review vital health indicators	Introduction to midwifery ■ History of midwifery in India ■ Current scenario: □ Trends of maternity care in India □ Midwifery in India — Transformative education for relationship based and transformative midwifery practice in India ■ Vital health indicators — Maternal mortality ratio, Infant Mortality Rate, Neonatal Mortality Rate, perinatalmortality rate, fertility rates □ Maternal death audit ■ National health programs related to RMNCH	Activities Discussion Demonstration Role play Directed reading and assignment: ICM competencies Scenario based learning	Short answerObjective typeEssayQuiz
		Describe the various national health programs related to RMNCH+A Identify the trendsand issues in midwifery	+ A (Reproductive MaternalNewborn and Child Health Adolescent Health) Current trends in midwifery and OBGnursing: Respectful maternity and newborn care (RMNC) Midwifery-led care units (MLCU) Women centered care, physiologic birthing and demedicalization of birth Birthing centers, water birth, lotus birth Essential competencies for midwifery practice (ICM) Universal rights of child-bearing women Sexual and reproductive healthand rights Women's expectations & choices about care Legal provisions in midwifery practicein India: INC/MOH&FW regulations ICM code of ethics		
		Discuss the legal and ethical issues relevantto midwifery practice	 Ethical issues in maternal and neonatal care Adoption laws, MTP act, Pre-Natal Diagnostic Test (PNDT) Act, Surrogate mothers Roles and responsibilities of a midwife / Nurse practitioner midwife in different settings (hospital/ community) Scope of practice for midwives 		
II	6 (T)	Review the	Anatomy and physiology of human	• Lecture	• Quiz
	3 (L)	anatomy and physiology of human reproductive system	reproductive system and conception (Maternal, Fetal & Newborn physiology) Review: Female organs of reproduction Female pelvis – bones, joints, ligaments, planes, diameters, landmarks, inclination, pelvic variations	 Discussion Self-directed learning Models Videos & films 	Short answerEssay



TT- *4	TD2.	I	Cont. 1	T1-1/T	A
Unit	Time	Learning Outcomes	Content	Teaching/Learnin	Assessmen
	(Hrs)		fontanelles, diameters, moulding	gActivities	tMethods
			 Fetopelvic relationship 		
			Physiology of menstrual cycle,		
			menstrual hygiene		
			Fertilization, conception and		
			implantation		
			 Embryological development 		
			• Placental development and function,		
			placental barrier		
			 Fetal growth and development 		
			 Fetal circulation & nutrition 		
III	12 (T)		Assessment and management of	• Lecture	Short answer
			normal pregnancy (ante-natal):		01: 4: 4
	10 (L)		Pre-pregnancy Care	 Discussion 	Objective type
	40 (C)	Provide	Review of sexual development	 Demonstration 	 Assessment
		preconceptioncare to	(SelfLearning)	Self-Learning	ofskills with
		eligible couples	• Socio-cultural aspects of human		check list
			sexuality (Self Learning) • Preconception care	Health talk	 Case study
			Pre-conception counseling	Role play	evaluation
			(including awareness regarding	Counseling session	• OSCE
			normal birth) Genetic counseling	Counseling session	OBCL
			(Self Learning)		
			 Planned parenthood 		
			Pregnancy assessment and antenatal		
			care (I, II & III Trimesters)		
			Normal pregnancy		
			 Physiological changes during pregnancy 	• Case discussion/	
		Describe the	 Assess and confirm pregnancy: 	presentation	
		physiology,	Diagnosis of pregnancy – Signs,	 Simulation 	
		assessmentand	differential diagnosis and	 Supervised 	
		management of	confirmatorytests	clinical	
		normal pregnancy	 Review of maternal nutrition 	practice	
			& malnutrition	1	
			Building partnership with women		
			following RMC protocol		
			• Fathers' engagement in maternity care		
			Ante-natal care:		
		Damanatas	1 st Trimesters		
		Demonstrate	Antenatal assessment: History	Refer SBA	
		knowledge, attitude and skills of	taking,physical examination, breast	module& Safe	
		midwiferypractice	examination, laboratory	motherhood	
		throughout 1st,2nd and	investigation		
		3 rd	Identification and management of		
			minor discomforts of pregnancy		



Unit	Time (Hrs)	Learning Outcomes	Content	Teaching/Learnin	Assessmen
	(1118)	trimesters	Antenatal care : as per GoI guidelines		uvieurous
	(Hrs)	trimesters	 Antenatal care: as per GoI guidelines Antenatal counseling (lifestyle changes, nutrition, shared decision making, riskybehavior, sexual life during pregnancy, immunization etc.) Danger signs during pregnancy Respectful care and compassionatecommunication Recording and reporting: as per the GoIguidelines Role of Doula/ASHAs II Trimester Antenatal assessment: abdominal palpation, fetal assessment, auscultate fetal heart rate – Doppler and pinnard's stethoscope Assessment of fetal well-being: DFMC, biophysical profile, Non stress test, cardio-tocography, 	gActivities booklet • Lab tests – performance and interpretation • Demonstration • Roleplay	tMethods
			USG, Vibro acoustic stimulation, biochemical tests. Antenatal care Women centered care Respectful care and compassionatecommunication Health education on IFA, calciumand vitamin D supplementation, glucose tolerance test, etc. Education and management of physiological changes and discomforts of 2 nd trimester Rh negative and prophylacticanti D Referral and collaboration, empowerment Ongoing risk assessment Maternal Mental Health	Demonstration ofantenatal assessment	
			 III Trimester Antenatal assessment: abdominal palpation, fetal assessment, auscultate fetal heart rate – Doppler and pinnard's stethoscope Education and management ofphysiological changes and discomforts of 3rd trimester Third trimester tests and screening Fetal engagement in late pregnancy 		



Unit	Time	Learning	Content	Teaching/Learnin	Assessment
	(Hrs)	Outcomes		gActivities	Methods
			Birth preparedness and complication	 Scenario based 	
			readiness including micro birth planning	learning	
			• Danger signs of pregnancy – recognition of ruptured membranes	Lecture	
			• Education on alternative birthing positions	 Simulation 	
			– women's preferred choices, birth companion	• Role play	
			Ongoing risk assessment	 Refer GoI 	
			Cultural needs	Guidelines	
			Women centered careRespectful and compassionate	Health talk	
			communication	 Counseling 	
			Health education on exclusive	session	
			breastfeedingRole of Doula/ASHA's	Demonstration of birthing	
				positions	
				Workshop on	
				alternative birthing	
				positions	
IV	12 (T)		Physiology, management and care during	• Lecture	 Essay type
	12 (L)	physiologyof labour in promoting	labourNormal labour and birth	Discussion	• Short answer
	80 (C)	normal childbirth	Onset of birth/labour	 Demonstration 	 Objective
			Per vaginal examination (if necessary)	Bedside clinics	type
		Describe the	Stages of labour		• Case study
		management and	• Organization of labour room – Triage,	• Case	evaluation
		careduring labour	preparation for birth	discussion/ presentation	• Assessment
		caredaring labour	Positive birth environment	Simulated	ofskills with
			Respectful care and communication	practice	check list
			Drugs used in labour as per GoI	-	
			guidelines	• Supervised	• OSCE
		Discuss how to	First Stage	Clinicalpractice – Per vaginal	
		maintain a safe	Physiology of normal labour	examination,	
		environment for	Monitoring progress of labour using	Conduction of	
		labour	Partograph /labour care guide	normal childbirth	
		Work offerting	Assessing and monitoring fetal well being	Refer SBA	
		Work effectively forpain	Evidence based care during 1st stage of labour	module	
		management	• Pain management in labour (non-	• LaQshya guidelines	
		during labour	pharmacological)		
			Psychological support – Managing fear	Dakshata	
			 Activity and ambulation during first stage of 	guidelines	
			labour		
			าลบบนา		



Unit	Time (Hrs)	Learning Outcomes	Content	Teaching/Learnin gActivities	Assessmen tMethods
	(Hrs)	Discuss how the midwife provides careand support for the women during birth toenhance physiological birthing and promote normal birth Assess and provide care of the newborn immediately following birth	 Nutrition during labour Promote positive childbirth experience for women Birth companion Role of Doula/ASHA's Second stage Physiology (Mechanism of labour) Signs of imminent labour Intrapartum monitoring Birth position of choice Vaginal examination Psychological support Non-directive coaching Evidence based management of physiological birth/Conduction ofnormal childbirth Essential newborn care (ENBC) Immediate assessment and care ofthe newborn Role of Doula/ASHA's Third Stage Physiology – placental separation and expulsion, hemostasis Physiological management of third stage of labour Active management of third stage of labour (recommended) Examination of placenta, membranes and vessels Assess perineal, vaginal tear/injuries and suture if required Insertion of postpartum IUCD Immediate perineal care Initiation of breast feeding Skin to skin contact Newborn resuscitation Fourth Stage Observation, Critical Analysis and Management of mother and 	 Refer ENBC, NSSK module Demonstration Group work Scenario based learning Simulation Role play Demonstration Videos 	
		Discuss the impact of labour and birth as a transitional event in the woman's life	 Maternal assessment, observation fundal height, uterine consistency, urine output, blood loss Documentation and Record of birth 		



Time (Hrs)	Learning Outcomes	Content	Teaching/Learnin gActivities	Assessment Methods
	Ensure initiation ofbreast feeding and adequate latching	 Breastfeeding and latching Managing uterine cramp Alternative/complementary therapies Role of Doula/ASHA's Various childbirth practices Safe environment for mother and newborn to promote bonding Maintaining records and reports 		
7 (T) 6 (L) 40 (C)	Describe the physiology, management and careof normal puerperium	Postpartum care/Ongoing care of women Normal puerperium – Physiology, duration Post-natal assessment and care – facility and home-based care Perineal hygiene and care Bladder and bowel function Minor disorders of puerperium and its management Physiology of lactation and lactation management Postnatal counseling and psychological support Normal postnatal baby blues and recognition of post-natal depression Transition to parenthood Care for the woman up to 6 weeks after childbirth Cultural competence (Taboos related to postnatal diet and practices) Diet during lactation-review Post-partum family planning Follow-up of postnatal mothers Drugs used in the postnatal period Records and reports	 Lecture Discussion Demonstration Health talk Simulated practice Supervised clinical practice Refer SBA module 	 Essay type Short answer Objective type Assessment of skills with checklist OSCE
7 (T) 7 (L) 40 (C)	and provision of compassionate,	Assessment and ongoing care of normal neonates • Family centered care • Respectful newborn care and communication • Normal Neonate – Physiological adaptation • Newborn assessment – Screening for congenital anomalies	 Lecture Discussion Demonstration Simulated practice session Supervised clinical practice Refer safe deliver app 	 Essay type Short answer Objective type Assessment of skills with checklist OSCE
	7 (T) 6 (L) 40 (C) 7 (T) 7 (L) 40	Total Compassionate, familycentered midwifery care of the newborn leaves and adequate latching latchin	Ensure initiation ofbreast feeding and adequate latching Postpartum care/Ongoing care of women To (T) Describe the physiology, management and care of normal puerperium Postpartum care/Ongoing care of women Normal puerperium — Physiology, duration Post-natal assessment and care — Facility and home-based care Perineal hygiene and care Bladder and bowel function Minor disorders of puerperium and its management Physiology of lactation and lactation management Postnatal counseling and psychological support Normal postnatal baby blues and recognition of post-natal depression Transition to parenthood Care for the woman up to 6 weeks after childbirth Cultural competence (Taboos related to postnatal diet and practices) Diet during lactation-review Post-partum family planning Follow-up of postnatal mothers Drugs used in the postnatal period Records and reports 7 (T) Discuss the need for and provision of compassionate, familycentered midwifery care of the newborn Describe the assessment and	Ensure initiation of preceding and latching and adequate latching 7 (T) Describe the physiology, management and care of normal puerperium (C) Postpartum care/Ongoing care of women or perium puerperium puerperium puerperium Postpartum care/Ongoing care of women or perium puerperium and its management physiology of lactation and lactation management postnatal counseling and psychological support puerperium puerper



Unit	Time (Hrs)	Learning Outcomes	Content	Teaching/Learnin gActivities	Assessmen tMethods
VII		Explain various methods of family	the childbirth (Routine care ofnewborn) Skin to skin contact andthermoregulation Infection prevention Immunization Minor disorders of newborn and itsmanagement Family welfare services	management • Partial completion of SBA module • Lecture	• Essay type
	2 (L) 40 (C)	planning and role ofnurse/midwife in providing family planning services	 Impact of early/frequent childbearing Comprehensive range of family planning methods Temporary methods – Hormonal, non-hormonal and barrier methods 	practiceField visitsScenario based learning	Short answersObjective typeField visit reports
		Describe youth	 Permanent methods – Male sterilization and female sterilization Action, effectiveness, advantages, disadvantages, myths, misconception and medical eligibility criteria (MEC) for use of various family planning methods Emergency contraceptives Recent trends and research incontraception Family planning counseling using Balanced Counseling Strategy (BCS) Legal and rights aspects of FP Human rights aspects of FP adolescents Youth friendly services – SRHR services, policies affecting SRHR andattitude of nurses and midwives 	 Discussion GoI guidelines – injectable contraceptives, oral contraceptives, IUCD, male and female sterilization 	• Vignettes
		friendly services androle of nurses/ midwives	 in provision of services (Review) Importance of follow up and recommended timing 		
		Recognize the role of nurses/midwives in gender based violence	 Gender related issues in SRH Gender based violence – Physical, sexual and abuse, Laws affecting GBV and role of nurse/midwife Special courts for abused people 		
			Gender sensitive health services including family planning		



(Deemed University u/s of UGC Act,1956)

Grade 'A ++' Accredited by NAAC

RACTICUM

PLACEMENT: VI & VII SEMESTER

VI SEMESTER: MIDWIFERY/OBSTETRICS AND GYNECOLOGY (OBG) NURSING - I

SKILL LAB & CLINICAL: Skill Lab – 1 Credit (40 hours); Clinical – 3 Credits (240 hours)

PRACTICE COMPETENCIES: On completion of the course, the students will be able to:

- 1. Counsel women and their families on pre-conception care
- 2. Demonstrate lab tests ex. urine pregnancy test
- 3. Perform antenatal assessment of pregnant women
- 4. Assess and care for normal antenatal mothers
- 5. Assist and perform specific investigations for antenatal mothers
- 6. Counsel mothers and their families on antenatal care and preparation for parenthood
- Conduct childbirth education classes
- 8. Organize labour room
- 9. Prepare and provide respectful maternity care for mothers in labour
- 10. Perform per-vaginal examination for a woman in labour if indicated
- 11. Conduct normal childbirth with essential newborn care
- 12. Demonstrate skills in resuscitating the newborn
- 13. Assist women in the transition to motherhood
- 14. Perform postnatal and newborn assessment
- 15. Provide care for postnatal mothers and their newborn
- 16. Counsel mothers on postnatal and newborn care
- 17. Perform PPIUCD insertion and removal
- 18. Counsel women on family planning and participate in family welfare services
- 19. Provide youth friendly health services
- 20. Identify, assess, care and refer women affected with gender based violence

SKILL LAB: Procedures/Skills for demonstration and return demonstration:

- Urine pregnancy test
- 2. Calculation of EDD, Obstetrical score, gestational weeks
- 3. Antenatal assessment
- 4. Counseling antenatal mothers
- 5. Micro birth planning
- 6. PV examination
- 7. Monitoring during first stage of labour Plotting and interpretation of partograph
- 8. Preparation for delivery setting up labour room, articles, equipment
- 9. Mechanism of labour normal
- 10. Conduction of normal childbirth with essential newborn care
- 11. Active management of third stage of labour
- 12. Placental examination
- 13. Newborn resuscitation
- 14. Monitoring during fourth stage of labour
- 15. Postnatal assessment
- 16. Newborn assessment
- 17. Kangaroo mother care
- 18. Family planning counseling
- 19. PPIUCD insertion and removal



(Deemed University u/s of UGC Act,1956) **Grade 'A ++' Accredited by NAAC**

CLINICAL POSTINGS (6 weeks × 40 hours per week = 240 hours)

Clinical	Duration	U	Procedural Competencies/Clinical	Clinical	Assessment
Area	(weeks)	Outcomes	Skills	Requirements	Methods
AntenatalOPD andAntenatal ward	1 week	Perform antenatal assessment Perform laboratory tests forantenatal women and assistin selected antenatal diagnostic procedures Counsel antenatal	 History collection Physical examination Obstetric examination Pregnancy confirmation test Urine testing Blood testing for Hemoglobin, grouping & typing Blood test for malaria KICK chart USG/NST Antenatal counseling Preparation for childbirth Birth preparedness and complication 	 Antenatal palpation Health talk Case study 	OSCE Case presentation
Labourroom	3 weeks	Monitor labour using partograph Provide care to women during labour Conduct normal childbirth, provide care to mother and immediate care of newborn	readiness Assessment of woman in labour Partograph Per vaginal examination when indicated Care during first stage of labour Pain management techniques Upright and alternative positions in labour Preparation for labour – articles, physical, psychological Conduction of normal childbirth Essential newborn care Newborn resuscitation Active management of third stage of labour Monitoring and care during fourth stage of labour	 Partograph recording PV examination Assisting/ Conduction ofnormal childbirth Case study Case presentation Episiotomy and suturing if indicated Newborn resuscitation 	 Assignment case study Case presentation OSCE
Post- partum clinic and Postnatal Ward including FP unit	2 weeks	Perform postnatal assessment Provide care to normalpostnatal mothers and newborn	 Postnatal assessment Care of postnatal mothers –normal Care of normal newborn Lactation management 	Postnatal assessmentNewborn assessmentCase study	AssignmentCase studyCase presentation
		Provide post abortion care and counseling Provide family welfareservices	 Postnatal counseling Health teaching on postnatal and newborn care Family welfare counseling 	 Case presentation PPIUCD insertion & removal 	

Note: Partial Completion of SBA module during VI semester



(Deemed University u/s of UGC Act,1956)

Grade 'A ++' Accredited by NAAC

INTERNAL ASSESMENT: MIDWIFERY/OBSTETRIC & GYNAECOLOGY NURSING I

(25 marks)

Item	Marks Allotted	Weightage	Marks
ASSIGNMENT			
Written Assignments (2 X 5 marks)	10		
Term Paper -1			
Concept Map -1			
Presentation (2 X 6 marks) • Seminar -1 • Role Play -1	12	40%	10
Group Project / Work /Report (1 x 6 marks)	6		
Assessment of mandatory Module	10		
SBA Module			
Attendance	2		
Sessional Examinations		60%	15
Sessional Exam I 30marks	60		
Sessional Exam II 30marks			
Total	100	100%	25



(Deemed University u/s of UGC Act,1956) **Grade 'A ++' Accredited by NAAC**

INTERNAL ASSESMENT: MIDWIFERY/OBSTETRIC & GYNAECOLOGY NURSING I (25 marks)

Item	Marks Allotted	Weightage	Marks	
ASSIGNMENT	I			
Clinical Presentation –1		3		
Drug Presentation & Report -1		2		
Case study Report including Care Plan – 1		5		
Clinical Performance Evaluation:		10		
ANC, PNC, Labor room			40%	10
End of Posting OSCE:		5		
Completion of Procedure & Clinical Requirements		3		
Attendance		2		
Sessional Exam				
OSCE	10marks	30	60%	15
DOPS	20 marks		0070	
Total		60	100%	2
				5



(Deemed University u/s of UGC Act,1956) **Grade 'A ++' Accredited by NAAC**

OSCE (Sessional Exam)

Exami	ner I	Examiner II		
Station I	Station II	Station III	Station IV	
Manned	Unmanned	Manned	Unmanned	
5 minutes	5 minutes	5 minutes	5 minutes	
3 marks	2 marks	3 marks	2 marks	

Duration: 20 minutes

OSCE Marks: 10 (to be converted to 5 for End of Posting OSCE)

Directly Observed Practical in the Clinical Setting (DOP)

S.No	Procedure
1	Antenatal palpation
2	Post-natal assessment
3	New Born assessment

OSCE Bank for Practical Examination:

Station Number	Type of Station	Skill
1 Unmanned		Identification of OBY articles
2	Unmanned	Identification of Parts of Pelvic bone
3	Unmanned	Identification of Diameters of Fetal skull
4	Manned	Mechanism of Labour
5	Manned	Episiotomy suturing



(Deemed University u/s of UGC Act,1956) **Grade 'A ++' Accredited by NAAC**

SEVENTH SEMESTER



(Deemed University u/s of UGC Act,1956) Grade 'A ++' Accredited by NAAC

Credit Distribution in Seventh Semester of B.Sc Nursing Programme

Course Code	Course/Subject Title	Lecture (L)	Lab /Skill Lab (SL)	Practical (P)	Total Credit (C)
N-COMH(II)401	Community Health Nursing II	5	-	2	7
NRST 405	Nursing Research & Statistics	2	2	-	4
N-MIDW(II)/ OBGN 410	Midwifery/Obstetrics and Gynaecology (OBG) Nursing II including Safe delivery app module	3	1	4	8
	Self-study/Co-curricular				
	Total	10	3	6	19

Seventh Semester Hours Distribution per Week

		Н	ours Per wee		Total	
Course Code	Course/Subject Title	Lecture (L)	Lab /Skill Lab (SL)	Practical (P)	Hours Per Week	Hours 20 week
N-COMH(II) 401	Community Health NursingII	5	-	8	13	260
NRST 405	Nursing Research & Statistics	2	-	4	6	120
N-MIDW(II)/ OBGN 410	Midwifery/Obstetrics and Gynaecology (OBG) NursingII including Safe delivery app module	3	2	16	21	420
	Self-study/Co-curricular	-	-	-	-	-
	TOTAL	10	2	28	40	800



(Deemed University u/s of UGC Act,1956) **Grade 'A ++' Accredited by NAAC**

COMMUNITY HEALTH NURSING - II

PLACEMENT: VII SEMESTER

Course Code	Course/ Subject Title	Lectu	re(L)		killLab L)	Lab Practical(P)		Total (C	
3 7	Community Health Nursing II	Credits	Hrs	Credits	Hrs	Credits	Hrs	Credits	Hrs
		5	100	-	-	2	160	7	260

DESCRIPTION: This course is designed to help students gain broad perspective of specialized roles and responsibilities of community health nurses and to practice in various specialized health care settings. It helps students to develop knowledge and competencies required for assessment, diagnosis, treatment, and nursing management of individuals and families within the community in wellness and illness continuum.

COMPETENCIES: On completion of the course, the students will be able to

- Demonstrate beginning practice competencies/skills relevant to provide comprehensive primary health care/community-based care to clients with common diseases and disorders including emergency and first aid care at home/clinics/centresas per predetermined protocols/drug standing orders approved by MOH&FW
- 2. Provide maternal, newborn and child care, and reproductive health including adolescent care in the urban and rural health care settings
- 3. Describe the methods of collection and interpretation of demographic data
- Explain population control and its impact on the society and describe the approaches towards limiting family size
- 5. Describe occupational health hazards, occupational diseases and the role of nurses in occupational health programs
- 6. Identify health problems of older adults and provide primary care, counseling and supportive health services
- 7. Participate in screening for mental health problems in the community and providing appropriate referral services
- 8. Discuss the methods of data collection for HMIS, analysis and interpretation of data
- 9. Discuss about effective management of health information in community diagnosis and intervention
- 10. Describe the management system of delivery of community health services in rural and urban areas
- 11. Describe the leadership role in guiding, supervising, and monitoring the health services and the personnel at the PHCs, SCs and community level including financial management and maintenance of records & reports
- 12. Describe the roles and responsibilities of Mid-Level Health Care Providers (MHCPs) in Health Wellness Centers (HWCs
- 13. Identify the roles and responsibilities of health team members and explain their job description
- 14. Demonstrate initiative in preparing themselves and the community for disaster preparedness and management
- 15. Demonstrate skills in proper bio-medical waste management as per protocols
- 16. Explain the roles and functions of various national and international health agencies



(Deemed University u/s of UGC Act,1956) **Grade 'A ++' Accredited by NAAC**

COMMUNITY HEALTH NURSING - II PROGRAMME OUTCOME AND COURSE OUTCOME MAPPING

			~7	~	-	10	\0	_	~		9
	Course Outcomes	P01	PO2	PO?	PO4	P05	P0(P07	P08	P09	PO1
Theory											
CO 127	Identifies management of common illness and emergencies including first aid						X				
CO 128	Describes management of maternal, newborn, child care, and reproductive health including adolescent care in community settings						Х				
CO 129	Explains the concepts of demography, population and its Control, Health management information system	X			X						
CO 130	Discusses preventive measures and primary care for older and mental ill adults.						Х				
CO131	Determines various roles of nurse in national health and family welfare programmes and various other health agencies.						X				
CO 132	Develops skill in Disaster and Bio medical waste management	X			X						
Practica	il					l.		I.			
CO 133	Demonstrates competency in screening diagnosing and referring clients with common illness and emergencies.		X	X							
CO 134	Demonstrates skills in organizing health camp in community		X	X							



Course Outcomes			Competency		Integration			
		Units	Level	Vertical	Horizontal			
Theory								
CO 127	Identifies management of common illness and emergencies including first aid		Knows How	OBGY	-			
CO 128	Describes management of maternal, new-born, child care, and reproductive health including adolescent care in community settings		Shows How	Nursing, Child Health Nursing	OBGY Nursing II			
	Explains the concepts of demography, population and its Control, Health management information system	III,IV,V. VIII	Knows How	Health Informatics	-			
CO 130	Discusses preventive measures and primary care for older and mental ill adults.		Know How	Adult Health Nursing II Mental Health Nursing I &II	-			
CO131	Determines various roles of nurse in national health and family welfare programmes and various other health agencies.		Knows How	OBGY Nursing I	-			
CO 132	Develops skill in Disaster and Bio medical waste management	XI,XII	Shows How	Adult Health Nursing II Nursing Foundation II	-			
Practica	al							
CO 133	Demonstrates competency in screening, diagnosing and referring clients with common illness and emergencies.	, , ,	Does					
	Demonstrates skills in organizing health camp in community	IX	Does					



(Deemed University u/s of UGC Act,1956)

Grade 'A ++' Accredited by NAAC

COURSE OUTLINE T – Theory

	T – Theory										
Unit	Time (Hrs)	Learning Outcomes	Content	Teaching / Learning Activities	Assessment Methods						
I			Management of common conditions and	• Lecture	Short answer						
		in identification,	emergencies including first aid	 Discussion 	• Essay						
		primary	Standing orders: Definition, uses	 Demonstration 	 Field visit 						
		management and referral of clients	Screening, diagnosing/identification,	 Role play 	reports						
		with common	primary care and referral of	• Suggested field visits							
		disorders/	Gastrointestinal System	Field practice	assessment						
		conditions and	o Abdominal pain	• Assessment of clients with common							
		emergencies	Nausea and vomiting	conditions and							
		including first aid	o Diarrhea	provide referral							
			o Constipation	ī							
			o Jaundice								
			o GI bleeding								
			 Abdominal distension 								
			 Dysphagia and dyspepsia 								
			o Aphthous ulcers								
			Respiratory System								
			o Acute upper respiratory infections –								
			Rhinitis, Sinusitis, Pharyngitis, Laryngitis, Tonsillitis								
			o Acute lower respiratory infections –								
			Bronchitis, pneumonia and bronchial asthma								
			o Hemoptysis, Acute chest pain								
			Heart & Blood								
			o Common heart diseases – Heart attack								
			/coronary artery disease, heart failure,								
			arrhythmia								
			o Blood anemia, blood cancers, bleeding								
			disorders								
			Eye & ENT conditions								
			Eye – local infections, redness of eye, conjunctivitis, stye, trachoma and refractive								
			errors								
			• ENT – Epistaxis, ASOM, sore throat, deafness								
			Urinary System								
			• Urinary tract infections – cystitis,								
			pyelonephritis, prostatitis, UTIs in children								
			First aid in common emergency conditions								
			– Review								
			• High fever, low blood sugar, minor injuries,								
			fractures, fainting, bleeding, shock, stroke,								
			bites, burns, choking, seizures, RTAs,								
			poisoning, drowning and foreign bodies								



KAMOTHE, NAVI MUMBAI (Deemed University u/s of UGC Act,1956) Grade 'A ++' Accredited by NAAC

Unit Time	Learning	Content	Teaching / Learning	Assessment
(Hrs)	Outcomes		Activities	Methods
(Hrs)		Reproductive, maternal, newborn, child and adolescent Health (Review from OBG Nursing and application in community setting) • Present situation of reproductive, maternal and child health in India Antenatal care • Objectives, antenatal visits & examination, nutrition during pregnancy, counseling • Calcium and iron supplementation in pregnancy • Antenatal care at health centre level • Birth preparedness • High risk approach – Screening/early identification and primary management of complications – Antepartum hemorrhage, pre-eclampsia, eclampsia, Anemia, Gestational diabetes mellitus, Hypothyroidism, Syphilis • Referral, follow up and maintenance of records and reports Intra natal care • Normal labour – process, onset, stages of labour • Monitoring and active management of different stages of labour • Care of women after labour • Early identification, primary management, referral and follow up – preterm labour, fetal distress, prolonged and obstructed labour, vaginal & perennial tears, ruptured uterus • Care of newborn immediately after birth • Maintenance of records and reports • Use of Safe child birth check list • SBA module – Review • Organization of labour room Postpartum care • Objectives, Postnatal visits, care of mother and baby, breast feeding, diet during lactation, and health counseling • Early identification, primary management, referral and follow up of complications, Danger signs-postpartum hemorrhage, shock, puerperal sepsis, breast conditions,		



KAMOTHE, NAVI MUMBAI (Deemed University u/s of UGC Act,1956) Grade 'A ++' Accredited by NAAC

Unit	Time (Hrs)	Learning Outcomes	Content	Teaching / Learning Activities	Assessment Methods
			Newborn and child care		
			• Review: Essential newborn care		
			Management of common neonatal problems		
			 Management of common child health problems: Pneumonia, Diarrhoea, Sepsis, screening for congenital anomalies and referral Review: IMNCI Module Under five clinics Adolescent Health 		
			Common health problems and risk factors in adolescent girls and boys		
			Common Gynecological conditions – dysmenoorhea, Premenstrual Syndrome (PMS), Vaginal discharge, Mastitis, Breast lump, pelvic pain, pelvic organ prolapse		
			Teenage pregnancy, awareness about legal age of marriage, nutritional status of adolescents National Menstrual Hygiene scheme		
			Youth friendly services:		
		Promote adolescent	o SRH Service needs		
		health and youth friendly services	 Role and attitude of nurses: Privacy, confidentiality, non judgemental attitude, client autonomy, respectful care and communication 	 Screen, manage and refer adolescents 	
			Counseling for parents and teenagers (BCS – balanced counseling strategy)	Counsel adolescents	
			National Programs		
			RMNCH+A Approach – Aims, Health systems strengthening, RMNCH+A strategies, Interventions across life stages, program management, monitoring and evaluation systems		
			Universal Immunization Program (UIP) as per Government of India guidelines – Review		
			Rashtriya Bal Swasthya Karyakaram (RSBK) -children		
			Rashtriya Kishor Swasthya Karyakram (RKSK) – adolscents		
			Any other new programs		



Unit	Time (Hrs)	Learning Outcomes	Content	Teaching / Learning Activities	Assessment Methods
III	4 (T)	Discuss the concepts and scope of demography	 Demography, Surveillance and Interpretation of Data Demography and vital statistics – demographic cycle, world population trends, vital statistics Sex ratio and child sex ratio, trends of sex ratio in India, the causes and social implications Sources of vital statistics – Census, registration of vital events, sample registration system Morbidity and mortality indicators – Definition, calculation and interpretation Surveillance, Integrated disease surveillance project (IDSP), Organization of IDSP, flow of information and mother and child tracking system (MCTS) in India Collection, analysis, interpretation, use of data Review: Common sampling techniques – random and nonrandom techniques Disaggregation of data 		Short answerEssay
IV	6 (T)	Discuss population explosion and its impact on social and economic development of India Describe the various methods of population control	 Population and its Control Population Explosion and its impact on Social, Economic development of individual, society and country. Population Control – Women Empowerment; Social, Economic and Educational Development Limiting Family Size – Promotion of small family norm, Temporary Spacing Methods (natural, biological, chemical, mechanical methods etc.), Terminal Methods (Tubectomy, Vasectomy) Emergency Contraception Counseling in reproductive, sexual health including problems of adolescents Medical Termination of pregnancy and MTP Act National Population Stabilization Fund/JSK (Jansankhya Sthirata Kosh) Family planning 2020 National Family Welfare Program Role of a nurse in Family Welfare Program 	 Lecture Discussion Demonstration Role play Suggested field visits Field practice 	 Short answer Essay OSCE assessment Counseling on family planning
V	5 (T)	Describe occupational health hazards, occupational diseases and the role of nurses in	Occupational Health Occupational health hazards Occupational diseases ESI Act	LectureDiscussionDemonstrationRole play	EssayShort answerClinical performance



Unit	Time (Hrs)	Learning Outcomes	Content	Teaching / Learning Activities	Assessment Methods
		occupational health programs	 National/ State Occupational Health Programs Role of a nurse in occupational health services – Screening, diagnosing, management and referral of clients with occupational health problems 	Suggested field visitsField practice	evaluation
VI	6 (T)	Identify health problems of older adults and provide primary care, counseling and supportive health services	 Geriatric Health Care Health problems of older adults Management of common geriatric ailments: counseling, supportive treatment of older adults Organization of geriatric health services National program for health care of elderly (NPHCE) State level programs/Schemes for older adults Role of a community health nurse in geriatric health services – Screening, diagnosing, management and referral of older adults with health problems 	LectureDiscussionDemonstration	 Visit report on elderly home Essay Short answer
VII	6 (T)	Describe screening for mental health problems in the community, take preventive measures and provide appropriate referral services	 Mental Health Disorders Screening, management, prevention and referral for mental health disorders Review: Depression, anxiety, acute psychosis, Schizophrenia Dementia Suicide Alcohol and substance abuse Drug deaddiction program National Mental Health Program National Mental Health Policy National Mental Health Act Role of a community health nurse in screening, initiation of treatment and follow up of mentally ill clients 	 Lecture Discussion Demonstration Role play Health counseling on promotion of mental health Suggested field visits Field practice 	EssayShort answerCounseling report
VIII	4 (T)	Discuss about effective management of health information in community diagnosis and intervention	Health Management Information System (HMIS) Introduction to health management system: data elements, recording and reporting formats, data quality issues Review: Basic Demography and vital statistics Sources of vital statistics Common sampling techniques, frequency distribution Collection, analysis, interpretation of data	 Lecture Discussion Demonstration Role play Suggested field visits Field practice Group project on community diagnosis – data 	 Group project report Essay Short answer



Unit	Time	Learning	Content	Teaching / Learning	Assessment
	(Hrs)	Outcomes	A 1 1 C1 C	Activities	Methods
			Analysis of data for community needs assessment and proportion of health actionals.	management	
IX	12 (T)	Describe the system	assessment and preparation of health actionplan Management of delivery of community	- T	- F
IA	12(1)	management of	health services:	• Lecture	• Essay
		delivery of	• Planning, budgeting and material	• Discussion	• Short answer
		community health	management of CHC, PHC, SC/HWC	Visits to various	• Filed visit
		services in rural and	Manpower planning as per IPHS	health care delivery systems	reports
		urban areas	standards	Supervised field	reports
			• Rural: Organization, staffing and material	practice	
			management of rural health services provided by		
			Government at village, SC/HWC, PHC, CHC,		
			hospitals – district, state and central		
			• Urban: Organization, staffing, and functions of		
			urban health services providedby Government at		
			slums, dispensaries, special clinics, municipal		
			and corporate hospitals • Defense services		
			Institutional services		
			Other systems of medicine and health: Indian		
			system of medicine, AYUSH clinics, Alternative		
			health care system referral systems, Indigenous		
			health services		
X	15 (T)	Describe the	Leadership, Supervision and Monitoring	Lecture	Report on
		leadership role in	Understanding work responsibilities/job	 Discussion 	interaction
		guiding,	description of DPHN, Health Visitor, PHN,	 Demonstration 	with
		supervising, and	MPHW (Female), Multipurpose health Worker	Role play	MPHWs,
		monitoring the	(Male), AWWs and ASHA	Suggested field	HVs,
		health services and the personnel at the	Roles and responsibilities of Mid-LevelHealth	visits	ASHA,
		PHCs, SCs and	Care Providers (MLHPs)	 Field practice 	AWWs
		community level	Village Health Sanitation and Nutrition Committees (VHSNC): objectives,		 Participatio nin
		including financial	composition and roles & responsibilities		training
		management	Health team management		programs
			• Review: Leadership & supervision –concepts,		• Essay
		D 1 1	principles & methods		 Short answer
		Describe the roles and responsibilities	• Leadership in health: leadership approachesin		
		of Mid-Level Health	healthcare setting, taking control of health of		
		Care Providers	community and organizing health camps,		
		(MHCPs)in Health	village clinics		
		Wellness Centers	Training, Supportive supervision and		
		(HWCs)	monitoring – concepts, principles and process		
			e.g. performance of frontline healthworkers Financial Management and Accounting &		
			Computing at Health Centers (SC)		
			Activities for which funds are received		



Unit	Time	Learning	Content	Teaching / Learning	Assessment
Cint			Content	_	
	(Hrs)	Outcomes	 Accounting and book keeping requirements accounting principles & policies, book of accounts to be maintained, basic accounting entries, accounting process, payments & expenditure, fixed asset, SOE reporting format, utilization certificate (UC) reporting Preparing a budget Audit Records & Reports: Concepts of records and reports – importance, legal implications, purposes, use of records, principles of record writing, filing of records Types of records – community relatedrecords, registers, guidelines for maintaining Report writing – purposes, documentation of activities, types of reports Medical Records Department – functions, filing and retention of medical records Electronic Medical Records (EMR) – capabilities and components of EMR, electronic health record (EHR), levels of automation, attributes, benefits and disadvantages of HER Nurses' responsibility in record keeping and reporting 	Activities	Methods
XI	6 (T)	Demonstrate initiative in preparing themselves and the community for disaster preparedness and management	Disaster Management Disaster types and magnitude Disaster preparedness Emergency preparedness Common problems during disasters and methods to overcome Basic disaster supplies kit Disaster response including emergency relief measures and Life saving techniques Use disaster management module	 Lecture Discussion Demonstration Role play Suggested field visits, and field practice Mock drills Refer Disaster module (NDMA) National Disaster/INC – Reaching out in 	
XII	3 (T)	Describe the importance of biomedical waste management, its process and management	Bio-Medical Waste Management Waste collection, segregation, transportation and management in the community Waste management in health center/clinics Bio-medical waste management guidelines - 2016, 2018 (Review)	 Lecture cum Discussion Field visit to waste management site 	• Field visit report
XIII	3 (T)	Explain the roles and functions of	Health Agencies	• Lecture	• Essay



(Deemed University u/s of UGC Act,1956)

Grade 'A ++' Accredited by NAAC

Unit	Time (Hrs)	Learning Outcomes	Content	Teaching / Learning Activities	Assessment Methods
		various national and international health agencies	 International: WHO, UNFPA, UNDP, World Bank, FAO, UNICEF, European Commission, Red Cross, USAID, UNESCO, ILO, CAR, CIDA, JHPIEGO, any other National: Indian Red Cross, Indian Council for Child Welfare, Family Planning Association of India, Tuberculosis Association of India, Central Social Welfare Board, All India Women's Conference, Blind Association of India, any other Voluntary Health Association of India (VHA) 		• Short answer

COMMUNITY HEALTH NURSING II

Clinical practicum – 2 credits (160 hours)

CLINICAL POSTINGS (4 weeks \times 40 hours per week)

Clinical Area	Duration (Weeks)	Learning Outcomes	Procedural Competencies/ Clinical Skills	Clinical Requirements	Assessment Methods
Urban Rural	2 weeks	Screen, diagnose, manage and refer clients with common conditions/ emergencies	Screening, diagnosing, management and referral of clients	Screening, diagnosing, Primary management and care based on standing orders/protocols approved by MOH&FW	Clinical performance assessmentOSCE during
		Assess and provide antenatal, intrapartum, postnatal and new- born care	with common conditions/ emergencies • Assessment (physical & nutritional) of antenatal, intrapartum, postnatal and newborn • Conduction of normal delivery at health center	 Minor ailments - 2 Emergencies - 1 Dental problems - 1 Eye problems - 1 Ear, nose, and throat problems - 1 High risk pregnant woman - 1 High risk neonate - 1 Assessment of antenatal - 1, intrapartum - 1, postnatal - 1 and newborn - 1 Conduction of normal delivery at health center and 	 Posting posting posting Final clinical examination (University) Clinical performance assessment OSCE
		Promote adolescent health	 Newborn care Counsel adolescents Family planning counselling Distribution of temporary contraceptives – condoms, OCP's, emergency contraceptives 	 documentation - 2 Immediate newborn care and documentation - 1 Adolescent counseling - 1 Family planning counselling - 	



Clinical Area	Duration (Weeks)	Learning Outcomes	Procedural Competencies/ Clinical Skills	Clinical Requirements	Assessment Methods
		Provide family welfare services	Screening, diagnosing, management and referral of clients with occupational health problems	Family case study – 1 (Rural/Urban)	Family Case study evaluation
		Screen, diagnose, manage and refer clients with occupational health problem	Health assessment of elderly		
		Screen, assess and manage elderly with health problems and refer appropriately	Mental health screening	Screening, diagnosing, management and referral of clients with occupational health problems – 1	Clinical performance evaluation
		Screen, diagnose, manage and refer clients who are mentally unhealthy	Participation in Community diagnosis – data management	Health assessment (Physical & nutritional) of elderly – 1	• OSCE
		Participate in community diagnosis –	Writing health center activity report	Mental health screening survey - 1	
		data management Participate in health centre activities	Organizing and conducting clinics/camp	 Group project: Community diagnosis – data management Write report on health center activities – 1 	
		Organize and conduct clinics/health camps in the community	Participation in disaster mock drills	Organizing and conducting Antenatal/under-five clinic/Health camp – 1 Participation in disaster mock	• Project evaluation
		Prepare for disaster preparedness and management		 drills Field visit to bio-medical waste management site 	
		Recognize the importance and observe the biomedical waste management process		Visit to AYUSH clinic	



(Deemed University u/s of UGC Act,1956)

Grade 'A ++' Accredited by NAAC

INTERNAL ASSESMENT: COMMUNITY HEALTH NURSING – II THEORY (25 marks)

Item	Marks Allotted	Weightage	Marks	
ASSIGNMENT				
Written Assignments (2 X 5 marks)		10		
• Term Paper -1				
Concept Map -1				
Presentation (2 X 6 marks) • Seminar -1 • Role Play-1		12	40%	10
Group Project / Work / Report (1 x 6 marks)		6		
Attendance		2		
Sessional Examinations			60%	15
Sessional Exam I	30marks	60		
Sessional Exam II	30marks			
	Total	90	100%	25



(Deemed University u/s of UGC Act,1956) **Grade 'A ++' Accredited by NAAC**

INTERNAL ASSESMENT: COMMUNITY HEALTH NURSING –I I PRACTICAL (50 marks)

Item	Marks Allotted	Weightage	Marks	
ASSIGNMENT				
Health Talk -1	5			
Case study Report -\ Family case study -1		2		
Family folder -2		3	_	
Clinical Performance Evaluation -2	10	40%	20	
End of Posting OSCE:		5		
Completion of Procedure & Clinical Requirements		3	_	
Attendance	2	-		
Sessional Exam				30
OSCE 10 marks		30	60%	
DOPS	20 marks	-	0070	
Total	60	100%	50	

OSCE (Sessional Exam)

Examin	ner I	Examiner II		
Station I	Station II	Station III	Station IV	
Manned	Unmanned	Manned	Unmanned	
5 minutes	5 minutes	5 minutes	5 minutes	
3 marks	2 marks	3 marks	2 marks	



(Deemed University u/s of UGC Act,1956) **Grade 'A ++' Accredited by NAAC**

Duration: 20 minutes

OSCE Marks: 10 (to be converted to 5 for End of Posting OSCE)

Directly Observed Practical in the Clinical Setting (DOP)

S.No	Procedure
1	History taking
2	Health Assessment
3.	Health Talk



(Deemed University u/s of UGC Act,1956)
Grade 'A ++' Accredited by NAAC
B.Sc. NURSING CURRICULUM

OSCE Bank for Practical Examination:

Station Number	Type of Station	Skill
1	Unmanned	First aid management
2	Unmanned	Identification of Nutritional stratus
3	Unmanned	Biomedical waste management
4	Manned	Family planning counselling
5	Manned	Antenatal assessment
6	Manned	New Born Assessment

FINAL ASSESMENT: COMMUNITY HEALTH NURSING - II -THEORY

S.No	Assessment	Marks
1.	Internal Assessment	25
2.	University Exam - Duration 3 hours	75
	100	

FINAL ASSESMENT: COMMUNITY HEALTH NURSING II -PRACTICAL

S.No	Assessment	Marks				
1.	Internal Assessment	50				
2.	University Exam OSPE - 15 marks - 35 marks	50				
	Grand Total					

OSCE (University Exam)

	Examiner I		Examiner II
Station I	Station II	Station III	Station IV
Manned	Unmanned	Manned	Unmanned
5 minutes	5 minutes	5 minutes	5 minutes
5 marks	3 marks	5 marks	2 marks



(Deemed University u/s of UGC Act,1956)
Grade 'A ++' Accredited by NAAC
B.Sc. NURSING CURRICULUM

NURSING RESEARCH & STATISTICS

PLACEMENT: VII SEMESTER

Course Code	Course/Subject Title	Lectu	ecture(L) Lab/SkillLab Prac (SL)		Lecture(L)				l(P)	Total Ci (C)	redit
NRST 405	Nursing Research & Statistics	Credits	Hrs	Credits	Hrs	Credits	Hrs	Credits	Hrs		
		2	40	2	80	-	-	-	120		

DESCRIPTION: The Course is designed to enable students to develop an understanding of basic concepts of research, research process and statistics. It is further, structured to conduct/ participate in need-based research studies in various settings and utilize the research findings to provide quality nursing care. The hours for practical will be utilized for conducting individual/group research project.

COMPETENCIES: On completion of the course, students will be competent to

- 1. Identify research priority areas
- 2. Formulate research questions/problem statement/hypotheses
- 3. Review related literature on selected research problem and prepare annotated bibliography
- 4. Prepare sample data collection tool
- 5. Analyze and interpret the given data
- 6. Practice computing, descriptive statistics and correlation
- 7. Draw figures and types of graphs on given select data
- 8. Develop a research proposal
- 9. Plan and conduct a group/individual research project



(Deemed University u/s of UGC Act,1956)
Grade 'A ++' Accredited by NAAC
B.Sc. NURSING CURRICULUM

NURSING RESEARCH & STATISTICS

PROGRAMME OUTCOME AND COURSE OUTCOME MAPPING

	Course Outcomes	P01	P02	P03	P04	P05	P06	PO7	P08	PO9	PO10
Theory											
CO 135	Explains the research process.									X	
CO 136	Demonstrates skill in conducting research projects.									X	
CO 137	Computes the data and interprets the results.									X	
CO 138	Reports research findings.									X	X

	Course Outcomes	Units	Competency	Inte	gration
		Units	Level	Vertical	Horizontal
Theory					
CO 135	Explains the research process.	I	Knows How		-
CO 136	Demonstrates skill in conducting research projects.	II,III, IV, V	Does	-	-
CO 137	Computes the data and interprets the results.	VI,VII	Does	-	-
CO 138	Reports research findings.	VIII	Does	-	-



(Deemed University u/s of UGC Act,1956)

Grade 'A ++' Accredited by NAAC

B.Sc. NURSING CURRICULUM

COURSE OUTLINE

T-Theory, P-Practicum

Unit	Ti T	me (Hrs.) P	Learning Outcomes	Content	Teaching/ Learning Activities	Assessment Methods
I	6	1	Describe the concept of research, terms, need and areas ofresearch in nursing Explain the stepsof research process State the purposes and steps of Evidence Based Practice	Research and Research Process Introduction and need for nursing research Definition of Research & nursing research Steps of scientific method Characteristics of good research Steps of Research process — overview Evidence Based Practice — Concept, Meaning, Purposes, Steps of EBP Process and Barriers	 Lecture cum Discussion Narrate steps of research process followed from examples of published studies Identify research priorities on a given area/ specialty List examples of Evidence Based Practice 	 Short answer Objective type
П	2	8	Identify and state the research problem and objectives	Research Problem/Question Identification of problem area Problem statement Criteria of a good research problem Writing objectives and hypotheses	 Lecture cum Discussion Exercise on writing statement of problem and objectives 	 Short answer Objective type Formulation of research questions/ objectives/ hypothesis
Ш	2	6	Review the related literature	Review of Literature Location Sources On line search; CINHAL, COCHRANE etc. Purposes Method of review	 Lecture cum Discussion Exercise on reviewing one research report/ article for a selected research problem Prepare annotated Bibliography 	 Short answer Objective type Assessment of review of literature on given topic presented
IV	4	1	Describe the Research approaches and designs	 Research Approaches and Designs Historical, survey and experimental Qualitative and Quantitative designs 	 Lecture cum Discussion Identify types of research approaches used from examples of published and unpublished research Studies with rationale 	Short answerObjective type



(Deemed University u/s of UGC Act,1956)

Grade 'A ++' Accredited by NAAC

B.Sc. NURSING CURRICULUM

Unit	Ti	me (Hrs.)	Learning	Content	Teaching/ Learning	Assessment
	T	P	Outcomes		Activities	Methods
V	6	6	Explain the Sampling process Describe the methods of datacollection	 Sampling and data Collection Definition of Population, Sample Sampling criteria, factors influencing sampling process, typesof sampling techniques Data – why, what, from whom, when and where to collect Data collection methods and instruments Methods of data collection Questioning, interviewing Observations, record analysis andmeasurement Types of instruments, Validity & Reliability of the Instrument Research ethics Pilot study Data collection procedure 	Lecture cum Discussion Reading assignmenton examples of data collection tools Preparation of sample data collection tool Conduct group research project	 Short answer Objective type Developing questionnaire/ Interview Schedule/ Checklist
VI	4	6	Analyze, Interpret and summarize the research data	 Analysis of data Compilation, Tabulation, classification, summarization, presentation, interpretation of data 	Lecture cum DiscussionPreparation of sample tables	 Short answer Objective type Analyze and interpret given data
VII	12	8	Explain the use of statistics, scales of measurement and graphical presentation of data Describe the measures of central tendency and variability andmethods of Correlation	 Introduction to Statistics Definition, use of statistics, scales of measurement. Frequency distribution and graphical presentation of data Mean, Median, Mode, Standarddeviation Normal Probability and tests of significance Co-efficient of correlation Statistical packages and its application 	 Lecture cum Discussion Practice on graphical presentations Practice on computation of measures of central tendency, variability & correlation 	 Short answer Objective type Computation of descripti ve statistics



(Deemed University u/s of UGC Act,1956)

Grade 'A ++' Accredited by NAAC

B.Sc. NURSING CURRICULUM

VIII	4	5	Communicate	Communication and	• Lecture cum	• Short answer
		40 Hrs (Clinical Project)	Indings	 utilization of Research Communication of research findings Verbal report Writing research report Writing scientific article/paper Critical review of published research including publicationethics Utilization of research findings Conducting group research project 	Presentations of a sample published/ unpublished research report	 Objective type Oral Presentation Development ofresearch proposal Assessment of research Project



(Deemed University u/s of UGC Act,1956)
Grade 'A ++' Accredited by NAAC
B.Sc. NURSING CURRICULUM

INTERNAL ASSESMENT: NURSING RESEARCH & STATISTICS THEORY (25 marks)

Item	Marks Allotted	Weightage	Marks
ASSIGNMENT			
Written Assignments (2 X 5 marks)	10		
Critical Review of Published article			
Evidence based practices (one topic)			
Presentation (2 X 6 marks)	12		
• Journal Club presentation -1		40%	10
• Research Proposal Presentation -1			
Group Project / Work / Report (1 x 6 marks)	6		
Research Project			
Attendance	2		
Sessional Examinations		60%	15
Sessional Exam I 30marks	60		
Sessional Exam II 30marks			
To	otal 90	100%	25



(Deemed University u/s of UGC Act,1956)
Grade 'A ++' Accredited by NAAC
B.Sc. NURSING CURRICULUM

UNIVERSITY EXAMINATION: NURSING RESEARCH & STATISTICS

S. No	Assessment	Marks
1.	NURSING RESEARCH & STATISTICS	75 marks

FINAL ASSESSMENT: NURSING RESEARCH & STATISTICS

S.No	S.No Assessment					
1.	Internal Assessment	25				
2.	University Exam - Duration 3 hours	75				
	Grand Total	100				



(Deemed University u/s of UGC Act,1956)
Grade 'A ++' Accredited by NAAC
B.Sc. NURSING CURRICULUM

MIDWIFERY/OBSTETRIC & GYNAECOLOGY NURSING II

PLACEMENT: VII SEMESTER

Course/ Subject Title	Lectur	re(L)	Lab/Sk (Sl		Practio	cal (P)	Total (
Midwifery /Obstetrics and Gynecology (OBG)	Credits	Hrs	Credits	Hrs	Credits	Hrs	Credits	Hrs
Nursing II including Safe Delivery app Module	3	60	1	40	4	320	8	420

DESCRIPTION: This course is designed for students to develop knowledge and competencies on the concepts and principles of obstetric and gynecology nursing. It helps them to acquire knowledge and skills in rendering respectful maternity care to high risk woman during antenatal, natal and postnatal periods in hospitals and community settings and helpto develop skills in initial management and referral of high risk neonates. It would also help students to gain knowledge, attitude and skills in caring for women with gynecological disorders.

COMPETENCIES: On completion of the course, the students will be able to:

- 1. Describe the assessment, initial management, referral and respectful maternity care of women with high risk pregnancy.
- 2. Demonstrate competency in identifying deviation from normal pregnancy.
- 3. Describe the assessment, initial management, referral and nursing care of women with high risk labour.
- 4. Assist in the conduction of abnormal vaginal deliveries and caesarean section.
- 5. Describe the assessment, initial management, referral and nursing care of women with abnormal postnatal conditions.
- 6. Demonstrate competency in the initial management of complications during the postnatal period.
- 7. Demonstrate competency in providing care for high risk newborn.
- 8. Apply nursing process in caring for high risk women and their families.
- 9. Describe the assessment and management of women with gynecological disorders.
- 10. Demonstrate skills in performing and assisting in specific gynecological procedures.
- 11. Describe the drugs used in obstetrics and gynecology.
- 12. Counsel and care for couples with infertility.
- 13. Describe artificial reproductive technology.



(Deemed University u/s of UGC Act,1956)
Grade 'A ++' Accredited by NAAC
B.Sc. NURSING CURRICULUM

MIDWIFERY/OBSTETRIC & GYNAECOLOGY NURSING II PROGRAMME OUTCOME AND COURSE OUTCOME MAPPING

	Course Outcomes	P01	PO2	P03	P04	P05	90d	PO7	P08	P09	PO10
Theory		<u> ' '</u>					<u>' 1</u>	' ']	<u>' 1</u>	' '	, ,
	Recognizes management of women with high risk pregnancy & postnatal complications	X					X				
	Explains management of abnormal labor	X					X				
CO 141	Recognizes management of high risk new born	X					X				
CO 142	Develops plan of care for management of gynecological disorders	X					X				
Practical				<u>I</u>	l.	Į.	Į.	I	L	L	
CO 143	Demonstrates competency in managing women with high risk pregnancy and post natal complications		X	X							
CO144	Demonstrates competency in managing abnormal labor		X	X							
	Demonstrates competency in assessment and management of high risk new born		X	X							
CO 146	Demonstrates competency in assessment and management of gynecological disorders		X	X							



(Deemed University u/s of UGC Act,1956) **Grade 'A ++' Accredited by NAAC**

B.Sc. NURSING CURRICULUM

Course	Outcomes		Competency		Integration		
		Units	Level	Vertical	Horizontal		
Theory	,						
CO 139	Recognizes management of women with high risk pregnancy & postnatal complications	I,III	Knows How	OBG Nursing	-		
CO140	Explains management of abnormal labor	II		- I	-		
CO 141	Recognizes management of high risk new born	IV	Shows How	Child Health Nursing II	-		
CO 142	Develops plan of care for management of gynaecological disorders	V		OBG Nursing I	-		
Practica	1						
CO 143	Demonstrates competency in managing women with high risk pregnancy and post-natal complications	I,III		OBG Nursing I	-		
CO144	Demonstrates competency in managing abnormal labour	II	Does		-		
CO 145	Demonstrates competency in assessment and management of high risk new born	IV		Child Health Nursing II	-		
CO 146	Demonstrates competency in assessment and management of gynaecological disorders	V		OBG Nursing I	-		



(Deemed University u/s of UGC Act,1956)

Grade 'A ++' Accredited by NAAC

B.Sc. NURSING CURRICULUM

COURSE OUTLINE

T – Theory, SL/L – Skill Lab, C – Clinical

Unit Time (Hrs.)	Learning Outcomes	Content	Teaching/ Learning Activities	Assessmen tMethods
I 12 (T) 10 (L) 80 (C)	assessment, initial management,	Recognition and Management of problems during Pregnancy • Assessment of high-risk pregnancy Problems/Complications of Pregnancy	LectureDiscussionDemonstration	 Essay Short answer Objective type
	andreferral of women with problems during pregnancy	 Hyper-emesis gravidarum, Bleeding in early pregnancy – abortion, ectopic pregnancy, vesicular mole Unintended or mistimed pregnancy Post abortion care & counseling 	 Video & films Scan reports Case discussion Case presentation	Assessment ofskills with check listOSCE
	Support women with complicated pregnancy and facilitate safe andpositive birthing outcome	 Bleeding in late pregnancy placenta previa, abruption placenta, trauma Medical conditions complicating pregnancy – Anemia, PIH/Preeclampsia, Eclampsia, GDM, cardiac disease, pulmonary disease, thyrotoxicosis, STDs, HIV, Rh incompatibility Infections in pregnancy – urinary tract infection, bacterial, viral, protozoal, fungal, malaria in pregnancy Surgical conditions complicating pregnancy – appendicitis, acute abdomen COVID-19 & pregnancy and children Hydramnios Multiple pregnancy Abnormalities of placenta and cord Intra uterine growth restriction Intra uterine fetal death Gynaecological conditions complicating pregnancy Mental health issues during pregnancy Mental health issues during pregnancy Elderly primi, grand multiparity Management and care of conditions asper the GoI protocol Policy for the referral services Drugs used in management of high-risk pregnancies 	 Case presentation Drug presentation Health talk Simulation Role play Supervised Clinicalpractice WHO midwifery toolkit GoI guideline – screening for hypothyroidism, screening for syphilis,deworming during pregnancy, diagnosis and management of GDM 	



(Deemed University u/s of UGC Act,1956)

Grade 'A ++' Accredited by NAAC

B.Sc. NURSING CURRICULUM

Unit	Time (Hrs.)	Learning Outcomes	Content	Teaching/ Learning Activities	Assessment Methods
II	20 (T)	Identify, provide	Recognition and management of	Lecture	• Essay
	15 (L)	initial management and refer women	abnormal labourPreterm labour – Prevention and	Discussion	Short answer
	80 (C)	with problems	management of preterm labour; (Use of	Demonstration	Objective type
		during labour within the scope of midwifery	antenatal corticosteroids in preterm labour)Premature rupture of membranes	Case discussion/ presentation	• Assessment of skills with
		practice.	 Malposition's and abnormal presentations (posterior position, breech, brow, face, 	Simulation	check list
			shoulder)	Role play	• OSCE
			 Contracted Pelvis, Cephalo Pelvic Disproportion (CPD) 	Drug presentation	
			• Disorders of uterine action – Prolonged labour, Precipitate labour, Dysfunctional	Supervised clinicalpractice	
			 labour Complications of third stage – Retained placenta, Injuries to birth canal, 	WHO midwifery toolkit	
			Postpartum hemorrhage (bimanual compression of the uterus, aortic compression, uterine balloon tamponade) Obstetric emergencies – Foetal distress, Ruptured uterus, Cord prolapse, Shoulder	GoI guidelines – useof uterotonics duringlabour, antenatal corticosteroids	
			dystocia, Uterine inversion, Vasa previa, Obstetrical shock, Amniotic fluid embolism • Episiotomy and suturing	GoI guidance note onprevention and management of PPH	
			 Obstetric procedures – Forceps delivery, Vacuum delivery, Version 		
			 Induction of labour – Medical & surgical Caesarean section – indications and preparation 		
			 Nursing management of women undergoing 		
			Obstetric operations and proceduresDrugs used in management of abnormal		
			labour		
III	9 (T)	Describe the	Anesthesia and analgesia in obstetrics Recognition and Management	Lecture	• Quiz
111	5 (L)	assessment,	of postnatal problems	Demonstration	• Simulation
		initial	• Physical examination, identification	• Case	• Short answer
	(-)	management,	ofdeviation from normal	discussion/	• OSCE
		referral and	 Puerperal complications and its 	presentation	
		nursing care of	management	• Drug presentation	
		women with	 Puerperal pyrexia 	• Supervised	
		abnormal postnatal conditions.	o Puerperal sepsis	clinicalpractice	



(Deemed University u/s of UGC Act,1956)

Grade 'A ++' Accredited by NAAC

B.Sc. NURSING CURRICULUM

Unit	Time (Hrs.)	Learning Outcomes	Content	Teaching/ Learning Activities	Assessment Methods
	7 (T)		 ○ Urinary complications ○ Secondary Postpartum hemorrhage ○ Vulval hematoma ○ Breast engorgement including mastitis/breast abscess, feeding problem ○ Thrombophlebitis ○ DVT ○ Uterine sub involution ○ Vesico vaginal fistula (VVF), Recto vaginal fistula (RVF) ○ Postpartum depression/psychosis ◆ Drugs used in abnormal puerperium ◆ Policy about referral 		Ci.
IV	7 (T) 5 (L) 40 (C)	Describe high risk neonates and their nursing management	Assessment and management of Highrisk newborn (Review) Models of newborn care in India – NBCC; SNCUs Screening of high-risk newborn Protocols, levels of neonatal care, infection control Prematurity, Post-maturity Low birth weight Kangaroo Mother Care Birth asphyxia/Hypoxic encephalopathy Neonatal sepsis Hypothermia Respiratory distress Jaundice Neonatal infections High fever Convulsions Neonatal tetanus Congenital anomalies Baby of HIV positive mothers Baby of Rh negative mothers Birth injuries SIDS (Sudden Infant Death Syndrome) prevention, Compassionate care Calculation of fluid requirements, EBM/formula feeds/tube feeding Home based newborn care program – community facility integration in newborn care Decision making about management and referral Bereavement counseling Drugs used for high risk newborns Maintenance of records and reports	 Lecture Discussion Demonstration Simulation Case discussion/presentation Drug presentation Supervised Clinical practice Integrated Management of Neonatal Childhood Illnesses (IMNCI) 	 Short answer Objective type Assessment of skills with check list OSCE



(Deemed University u/s of UGC Act,1956)

Grade 'A ++' Accredited by NAAC

B.Sc. NURSING CURRICULUM

Unit	Time (Hrs.)	Learning Outcomes	Content	Teaching/ Learning Activities	Assessment Methods
V	12 (T)	Describe the	Assessment and management of	Lecture	• Essay
•	5 (L)	assessment and	women with gynecological disorders • Gynecological assessment – History	• Discussion	• Short answer
	80 (C)	management	andPhysical assessment	• Demonstration	Objective type
	80 (C)		 andPhysical assessment Breast Self-Examination Congenital abnormalities of femalereproductive system Etiology, pathophysiology, clinical manifestations, diagnosis, treatment modalities and management of women with Menstrual abnormalities Abnormal uterine bleed Pelvic inflammatory disease Infections of the reproductive tract Uterine displacement Endometriosis Uterine and cervical fibroids andpolyps Tumors – uterine, cervical, ovarian, vaginal, vulval Cysts – ovarian, vulval Cystocele, urethrocele, rectocele Genitor-urinary fistulas Breast disorders – infections, deformities, cysts, tumors HPV vaccination Disorders of Puberty and menopause Hormonal replacement therapy Assessment and management of couples with infertility Infertility – definition, causes Counseling the infertile couple Investigations – male and female Artificial reproductive technology Surrogacy, sperm and ovum donation, cryopreservation Adoption – counseling, procedures Injuries and Trauma; Sexual violence 	 Demonstration Case discussion/presentation Drug presentation Videos, films Simulated practice Supervised Clinicalpractice Visit to infertilityclinic and ART centers 	 Objective type Assessment ofskills with check list OSCE
			 Drugs used in treatment of gynaecological disorders 		

Note: Complete safe delivery app during VII Semester.



(Deemed University u/s of UGC Act, 1956)

Grade 'A ++' Accredited by NAAC

B.Sc. NURSING CURRICULUM

SEMESTER

MIDWIFERY/OBSTETRICS AND GYNECOLOGY (OBG) NURSING - IIPRACTICUM

SKILL LAB & CLINICAL: Skill Lab – 1 Credit (40 hours); Clinical – 4 Credits (320 hours)

PRACTICE COMPETENCIES: On completion of the course, the students will be able to:

- 1. Identify, stabilize and refer antenatal women with complications
- 2. Provide care to antenatal women with complications
- 3. Provide post abortion care& counselling
- 4. Assist in the conduction of abnormal vaginal deliveries and caesarean section.
- 5. Demonstrate skills in resuscitating the newborn
- 6. Assist and manage complications during labour
- 7. Identify postnatal and neonatal complications, stabilize and refer them
- 8. Provide care for high risk antenatal, intranatal and postnatal women and their families using nursing process approach
- 9. Provide care for high risk newborn
- 10. Assist in advanced clinical procedures in midwifery and obstetric nursing
- 11. Provide care for women during their non child bearing period.
- 12. Assess and care for women with gynecological disorders
- 13. Demonstrate skills in performing and assisting in specific gynecological procedures
- 14. Counsel and care for couples with infertility

SKILL LAB: Procedures/Skills for demonstration and return demonstration:

- 1. Antenatal assessment and identification of complications
- 2. Post abortion care & counseling
- 3. Counseling antenatal women for complication readiness
- 4. Mechanism of labour abnormal
- 5. Assisting in the conduction of abnormal vaginal deliveries and caesarean section.
- 6. Management of complications during pregnancy/labour/post partum (case studies/simulated scenarios)
- 7. Administration of Inj. Magnesium sulphate
- 8. Starting and maintaining an oxytocin drip for PPH
- 9. Management of PPH Bimanual compression of uterus
- 10. Management of PPH Balloon tamponade
- 11. Instruments used in obstetrics and gynecology
- 12. Visual inspection of cervix with acetic acid
- 13. Cervical biopsy
- 14. Breast examination
- 15. Counseling of infertile couples



(Deemed University u/s of UGC Act,1956)

Grade 'A ++' Accredited by NAAC

B.Sc. NURSING CURRICULUM

Clinical Areas	Duration (Weeks)	Learning Outcomes	Procedural Competencies/	Clinical Requirements	Assessment Methods
Areas Antenatal OPD/ infertility clinics/ Reproductive medicine and antenatal ward Labour room	(Weeks) 2 weeks 2 weeks	Perform/assist in selected advanced antenatal diagnostic procedures Provide antenatal care for women with complications of pregnancy Counsel antenatal mothers Provide post abortion care and postnatal counselling Provide counselling and support to infertile couples Conduction of normal chidlbirth	Clinical Skills Kick chart, DFMC Assist in NST/CTG/USG Assisting in advanced diagnostic procedures Care of antenatal women with complications in pregnancy Antenatal counselling Preparation for childbirth, Birth preparedness and complication readiness Post abortion care Post abortion counselling Counselling infertile couples	Requirements	Methods • Simulation • Case presentation • OSCE • Assignment • Case study
		Conduct/assist in abnormal deliveries Monitor labour using partograph Identify and manage complications during labour	 Pervaginal examination if indicated Obstetric examination Care during first stage of labour Pain management techniques Upright and alternative positions in labour Preparation for labour – articles, physical, psychological Conduction of normal childbirth Essential newborn care Newborn resuscitation Active management of third stage of labour Monitoring and care during fourth stage of labour Identification, stabilization, referal and assisting in management of prolonged labour, cervical dystocia, CPD, contracted pelvis Assist in the management of abnormal deliveries – posterior position, breech deliveries, twin deliveries, vacuum extraction, forceps delivery, shoulder dystocia 	 Pain management during labour Conduction ofnormal childbirth Assisting in abnormal deliveries Managing complication during labour Case study Case presentation 	 Case presentation Simulation OSCE



(Deemed University u/s of UGC Act,1956)

Grade 'A ++' Accredited by NAAC

B.Sc. NURSING CURRICULUM

Clinical		Learning Outcomes	Procedural Competencies/	Clinical	Assessment
Areas	(Weeks)		Clinical Skills	Requirements	Methods
			 Assist in cervical encerclage procedures, D&C, D&E Identify, assist and manage trauma to the birth canal, retained placenta, post partum hemorrhage, uterine atony 		
			Management of obstetric shock		
Postnatal Ward	1 week	Perform postnatal assessment and identify postnatal complications Provide postnatal care Provide family welfare	 Postnatal history collection and physical examination Identify postnatal complications Care of postnatal mothers – abnormal deliveries, caesarean section Care of normal newborn Lactation management Postnatal counselling Health teaching on postnatal and newborn care 	• Doctmotal	 Role play Assignment Case study Case presentation Simulation Vignettes OSCE
		services	Family welfare counselling	removal	
Neonatal Intensive Care Unit		Perform assessment of newborn and identify complications/congenital anomalies Perform neonatal resuscitation Care of high risk newborn Provide care for newborns in ventilator, incubator etc Assist/perform special neonatal procedures	 Neonatal assessment – identification of complication, congenital anomalies. Observation of newborn Neonatal resuscitation Phototherapy and management of jaundice in newborn Assist in Exchange transfusion Neonatal feeding – spoon and katori, paladai, NG tube Care of baby in incubator, ventilator, warmer Infection control in the nursery Neonatal medications Starting IV line for newborn, drug calculation 	 Case study Case presentation Assignments Simulated practice 	 Case presentation Care study Care plan Simulation, Vignettes OSCE
Obstetric/	2weeks	Assist in gynecological	Observe/Assist in caesarean	Assisting in	• Assignment
Gynae operation theatre & Gynecology		and obstetric surgeries	Management of retained placenta	obstetric and gynecological surgery • Tray set-up for	Tray set-up for obstetric and gynecological surgeries
ward		Care for women with gynecological disorders	 Gynecological surgeries Hysterectomy Uterine rupture Care of women with gynecological conditions Health education 	caesarean section • Care plan	Case presentationSimulationVignettes

Note: Completion of safe delivery App module during VII Semester



(Deemed University u/s of UGC Act,1956)
Grade 'A ++' Accredited by NAAC
B.Sc. NURSING CURRICULUM

INTERNAL ASSESMENT: MIDWIFERY/OBSTETRIC & GYNAECOLOGY NURSING II

THEORY (25 marks)

Item		Marks Allotted	Weightage	Marks
ASSIGNMENT	1			
Written Assignments (2 X 5 marks)		10		
• Term Paper –I				
• Concept Map				
Presentation (2 X 6 marks) • Seminar -1 • Panel Discussion -1		12	40%	10
Group Project / Work / Report (1 x 6 n	narks)	6		
Assessment of mandatory Module		10		
Safe Delivery App Module				
Attendance		2		
Sessional Examinations		60	60%	15
Sessional Exam I	30marks			
Sessional Exam II	30marks			
	Total	100	100%	25



(Deemed University u/s of UGC Act,1956)
Grade 'A ++' Accredited by NAAC
B.Sc. NURSING CURRICULUM

INTERNAL ASSESMENT: MIDWIFERY/OBSTETRIC & GYNAECOLOGY NURSING II (25 marks)

Item	Marks Allotted	Weightage	Marks	
ASSIGNMENT		<u> </u>		
Clinical Presentation –1		3		
Drug Report & Presentation -1		2		
Case study Report including Care Plan -1		5	40%	10
Clinical Performance Evaluation:		10		
ANC, PNC, Labor room				
End of Posting OSCE:		5	_	
Completion of Procedure & Clinical Requirements		3		
Attendance		2		
Sessional Exam				
OSCE	10 marks	30	60%	15
DOPS	20 marks		0070	
Total		60	100%	25



(Deemed University u/s of UGC Act,1956)
Grade 'A ++' Accredited by NAAC
B.Sc. NURSING CURRICULUM

OSCE (Sessional Exam)

Exam	niner I	Examiner II				
Station I	Station I Station II		Station IV			
Manned	Manned Unmanned		Unmanned			
5 minutes	5 minutes 5 minutes		5 minutes			
3 marks 2 marks		3 marks	2 marks			

Duration: 20 minutes

OSCE Marks: 10 (to be converted to 5 for End of Posting OSCE)

Directly Observed Practical in the Clinical Setting (DOP)

S.No	Procedure
1	Antenatal palpation
2	Post-natal assessment
3	New Born assessment



(Deemed University u/s of UGC Act,1956)
Grade 'A ++' Accredited by NAAC
B.Sc. NURSING CURRICULUM

OSCE Bank for Practical Examination:

Station Number	Type of Station	Skill
1	Unmanned	Calculation of EDD
2	Unmanned	Identification of OBGY articles
3	Unmanned	Identification of OBGY articles
4	Unmanned	Identification of Parts of Pelvic bone
5	Unmanned	Identification of Diameters of Fetal skull
6	Manned	Mechanism of Labour (abnormal)
7	Manned	Antenatal counselling
8	Manned	Family welfare counselling
9	Manned	Mechanism of Labour (Normal)
10	Manned	Episiotomy suturing

FINAL ASSESSMENT: MIDWIFERY/OBSTETRIC & GYNAECOLOGY NURSING II -THEORY

S.No	Assessment	Marks
1.	Internal Assessment (Sem VI +Sem VII) 25+25/2= 25	25
2.	University Exam - Duration 3 hours	75
	100	

FINAL ASSESSMENT: MIDWIFERY/OBSTETRIC & GYNAECOLOGY NURSING II PRACTICAL

S.No	Assessment	Marks
1.	Internal Assessment (Sem VI +Sem VII) 25+25= 50	50
2.	University Exam - Duration 3 hours	50
	100	



(Deemed University u/s of UGC Act,1956)
Grade 'A ++' Accredited by NAAC
B.Sc. NURSING CURRICULUM

EIGTH SEMESTER



(Deemed University u/s of UGC Act,1956)
Grade 'A ++' Accredited by NAAC
B.Sc. NURSING CURRICULUM

Credit Distribution in Eight Semester of B.Sc Nursing Programme

		Lecture	Lab	Practical	Total Credit
Course Code	Course/Subject Title	(L)	/Skill	(P)	(C)
			Lab		
			(SL)		
INTE 415	Community Health Nursing	-	_		
	- 4 Weeks		_		
INTE 420	Adult Health Nursing	-			
	- 6 weeks				
INTE 425	Child Health Nursing	-	_		
	- 4 weeks		_		
INTE 430	Mental Health Nursing	-		12	-
	– 4 weeks		_		
INTE 435	Midwifery – 4 weeks	-	_		
	Total = 22 weeks	-	_	12	12



(Deemed University u/s of UGC Act,1956)
Grade 'A ++' Accredited by NAAC
B.Sc. NURSING CURRICULUM

INTERNSHIP

PLACEMENT: VII SEMESTER

Course Code	Course/Subject Title	Lecture	Lecture(L) Lab /Skill Lab (SL)		Praction	cal(P)	Total Credit (C)		
		Credits	Hrs	Credits	Hrs	Credits	Hrs	Credits	Hrs
INTE 415	Community Health Nursing-4 weeks	105		1 Credit =4 sx 22 weeks			-)
INTE 420	Adult Health Nursing –6 weeks		U(4111)			ırs per we		ĺ	,
INTE 425	Child Health Nursing –4 weeks								
INTE 430	Mental Health Nursing –4 weeks								
INTE 435	Midwifery – 4 weeks								



(Deemed University u/s of UGC Act,1956)
Grade 'A ++' Accredited by NAAC
B.Sc. NURSING CURRICULUM

INTERNSHIP PROGRAMME OUTCOME AND COURSE OUTCOME MAPPING

	Course Outcomes			P03	P04	P05	P06	P07	P08	P09	PO10
Theory	7										
CO 147	Provides comprehensive care to adult patients with Medical Surgical conditions including emergencies		X	X							
CO 148	Provides comprehensive care to children with Medical Surgical Conditions including neonates.		X	Х							
CO 149	Provides comprehensive care to individual, family and community in rural and urban settings.		X	X							
CO 150	Provides comprehensive care to patients with mental health problems.		X	Х							
CO 151	Provides comprehensive care to women during antenatal, intranatal and postnatal period along with their neonates.		X	Х							



(Deemed University u/s of UGC Act,1956)

Grade 'A ++' Accredited by NAAC

B.Sc. NURSING CURRICULUM

Course Outcomes		Units	Competency	Integration		
		Umis	Level	Vertical	Horizontal	
CO 147	Provides comprehensive care to		Does			
CO 147	adult patients with Medical Surgical conditions including emergencies		Docs	Adult health Nursing I &II		
CO 148	Provides comprehensive care to children with Medical Surgical Conditions including neonates.		Does	Child health Nursing I &II		
CO 149	Provides comprehensive care to individual, family and community in rural and urban settings.		Does	Community Health Nursing I &II		
CO 150	Provides comprehensive care to patients with mental health problems.		Does	Mental Health Nursing I &II		
CO 151	Provides comprehensive care to women during antenatal, intranatal and post-natal period along with their neonates.		Does	OBGY Nursing I &II		



(Deemed University u/s of UGC Act,1956)
Grade 'A ++' Accredited by NAAC
B.Sc. NURSING CURRICULUM

INTERNAL ASSESMENT: INTERNSHIP 100 marks

Item	Marks Allotted	Weightage	Marks
End of Posting OSCE			
Medical Surgical Nursing 30 marks			
Child health Nursing 30 marks	150	50%	50
Mental health Nursing 30 marks			
Community Health Nursing 30 marks			
OBGY Nursing 30 marks			
Clinical Performance Evaluation			
Medical Surgical Nursing - 1 100 marks Child health Nursing - 1 100 marks Mental Health Nursing - 1 100 marks Community Health Nursing - 1 100 marks OBGY Nursing - 1 100 marks	500	30%	30
Attendance	20	20%	20
Total	670	100	100

FINAL ASSESSMENT: INTERNSHIP

S.No	Assessment	Marks
1.	Internal Assessment	100
2.	University Exam - Duration 3 hours	100
Grand Total		200



(Deemed University u/s of UGC Act,1956)
Grade 'A ++' Accredited by NAAC
B.Sc. NURSING CURRICULUM

Assignment & Evaluation Formats (Available in syllabus hard copy)



(Deemed University u/s of UGC Act, 1956)

Grade 'A++' Accredited by NAAC

B.Sc. NURSING CURRICULUM

Question Paper Format (Sessional Exam I &II) First Semester -English

Grand Total = 30 Marks

Duration = 2 hours

Section A:

Q1). Multiple choice questions

 $(4 \times 1 \text{ mark} = 4 \text{ marks})$

Section B: Total: 20 marks

Q2.) Very Short Answer Question: 2 marks each (Any 3) (3x 2 marks=6 marks)

b.

c. d

Q3) Short Answer Questions: 5 marks each (Any 2)

 $(2 \times 5 \text{marks}) = 10 \text{ marks}$

b.

Q4.) Essay Questions: 6 marks (Any one)

 $(1 \times 10 \text{ marks} = 10 \text{ marks})$

a. b.

Question Paper Format (Collegiate Exam) First Semester -English

Grand Total = 25 Marks

Section A:

Q1). Multiple choice questions

 $(4 \times 1 \text{ mark} = 4 \text{ marks})$

Section B: Total: 20 marks

Q2.) Very Short Answer Questions: 2 marks each (Any 3) (3x 2 marks=6 marks)

a. b.

c.

Q3) Short Answer Questions: 5 marks each (Any 1) $(1 \times 5 \text{marks} = 5 \text{ marks})$

Q4.) Essay Questions: 6 marks (Any one)

 $(1 \times 10 \text{ marks} = 10 \text{ marks})$

a.

b.



(Deemed University u/s of UGC Act, 1956) Grade 'A++' Accredited by NAAC **B.Sc. NURSING CURRICULUM**

Question Paper Format (Sessional Exam I &II) First Semester – Applied Anatomy & Applied Physiology

Grand Total = 30 Marks

(1 x6 = 6 marks)

Duration = 2 hours **Section A:** Total: 4 marks Q1). Multiple choice questions (4 MCQ x 1 mark each) Anatomy - 02 marks (2 MCQ) Physiology – 0 2 marks (2 MCQ) **Section B: (Anatomy questions)** Total: 13 marks Q2.) Very Short Answer Questions: (Any 1) (1x 2= 2 marks)a. b. Q3) Short Answer Questions: (Any1) $(1 \times 5 = 5 \text{ marks})$ h. Q4.) Essay Questions: (Any 1) (1 x6=6 marks)b. **Section C: (Physiology Questions)** Total: 13 marks Q5) Very Short Answer Question: (Any1) $(1 \times 2 = 2 \text{ marks})$ a. b. Q6) Short Answer Questions: (Any1) $(1 \times 5 = 5 \text{ marks})$

b.

a. b.

Q7.) Essay Questions: (Any1)



(Deemed University u/s of UGC Act,1956)
Grade 'A++' Accredited by NAAC
B.Sc. NURSING CURRICULUM

Question Paper Format (University Exam) First Semester - Applied Anatomy & Applied Physiology

Grand Total = 75 Marks

	Duration =3 Hours
Section A:	Total: 13 marks
Q1). Multiple choice questions (13 MCQ x 1 mark each) Anatomy - 06 marks (6 MCQ) Physiology - 07 marks (7 MCQ)	
Section B: (Anatomy questions)	Total: 31marks
Q2.) Very Short Answer Questions: (Any Three) a. b. c. d.	(3x 2=6 marks)
Q3) Short Answer Questions: (Any three) a. b. c. d.	(3 x5 = 15 marks)
Q4.) Essay Questions: (Any one) a. b.	(1 x10= 10 marks)
Section C: (Physiology Questions)	Total: 31 marks
Q5) Very Short Answer Questions: (Any Three) a. b. c. d.	(3x 2=6 marks)
Q6) Short Answer Questions: (Any three) a. b. c.	(3 x5 = 15 marks)
d. Q7.) Essay Questions: (Any one) a.	(1 x10= 10 marks)



(Deemed University u/s of UGC Act,1956)

Grade 'A++' Accredited by NAAC

B.Sc. NURSING CURRICULUM

Question Paper Format (Sessional Exam I &II) First Semester –Applied Sociology &Applied Psychology

Grand Total = 30 Marks

Duration =2 Hours

Total: 13 marks

(1x 2= 2 marks)

Section A: Total: 4 marks

Q1). Multiple choice questions (4 MCQ x 1 mark each)

Sociology - 02 marks (2 MCQ)

Psychology – 0 2 marks (2 MCQ)

Section B: (Sociology questions)

Q2.) Very Short Answer Questions: (Any 1)

a. b.

Q3) Short Answer Questions: (Any1) $(1 \times 5 = 5 \text{ marks})$

a. b.

Q4.) Essay Question: (Any one) (1 x6= 6 marks)

a. b.

Section C: (Psychology questions)

Total: 13 marks

Q5) Very Short Answer Questions: (Any1) $(1 \times 2 = 2 \text{ marks})$

a. b.

Q6) Short Answer Questions: (Any1) $(1 \times 5 = 5 \text{ marks})$

a. b.

Q7.) Essay Questions: (Any one)

(1 x6 = 6 marks)

a. b.



(Deemed University u/s of UGC Act,1956)
Grade 'A++' Accredited by NAAC
B.Sc. NURSING CURRICULUM

Question Paper Format (University Exam) First Semester – Applied Sociology & Applied Psychology

Grand Total = 75 Marks
Duration = 03 Hours

	Dulation =03 Hours
Section A:	Total: 13 marks
Q1). Multiple choice questions (13 MCQ x 1 mark each) Sociology - 06 marks (6 MCQ) Psychology - 07 marks (7 MCQ)	
Section B: (Sociology questions)	Total: 31marks
Q2.) Very Short Answer Questions: (Any Three) a. b. c. d.	(3x 2=6 marks)
Q3) Short Answer Questions: (Any three) a. b. c. d.	$(3 \times 5 = 15 \text{ marks})$
Q4.) Essay Questions: (Any one) a. b.	(1 x10= 10 marks)
Section C: (Psychology Questions)	Total: 31 marks
Q5) Very Short Answer Questions: (Any Three) a. b. c. d.	(3x 2=6 marks)
Q6 Short Answer Questions: (Any three) a. b. c.	(3 x5 = 15 marks)
d. Q7.) Essay Questions: (Any one) a. b.	(1 x10= 10 marks)



(Deemed University u/s of UGC Act,1956) Grade 'A++' Accredited by NAAC **B.Sc. NURSING CURRICULUM**

Question Paper Format (Sessional Exam I &II) First & Second Semester -Nursing Foundation I&II

Grand Total = 30 Marks

	Duration =2 Hour
Section A:	
Q1). Multiple choice questions	$(4 \times 1 \text{ mark} = 4 \text{ marks})$
Section B:	Total: 20 marks
Q2.) Very Short Answer Questions: 2 marks each (Any 3) a. b. c. d	(3x 2 marks=6 marks)
Q3) Short Answer Questions: 5 marks each (Any 2) a. b. c.	(2 x 5marks = 10 marks)
Q4.) Essay Questions: 6 marks (Any one) a. b.	(1 x10 marks= 10 marks)



(Deemed University u/s of UGC Act,1956)
Grade 'A++' Accredited by NAAC
B.Sc. NURSING CURRICULUM

Question Paper Format (University Exam) Second Semester –Nursing Foundation II

Grand Total = 75 Marks
Duration = 3 Hours

	Duration =3 Hour
Section A:	
Q1). Multiple choice questions	(12 x 1 mark= 12 marks)
Section B:	Total: 63 marks
Q2.) Very Short Answer Questions:(Any 4) a. b. c. d e.	(4x 2 marks =8 marks)
Q3) Short Answer Questions: (Any5) a. b. c. d. e. f	(5 x 5marks = 25 marks)
Q4.) Essay Questions: (Any two) a. b. c.	(2x15 marks=30 marks)



(Deemed University u/s of UGC Act,1956)
Grade 'A++' Accredited by NAAC
B.Sc. NURSING CURRICULUM

Question Paper Format (Sessional Exam I &II) Second Semester – Applied Biochemistry & Applied Nutrition & Dietetics

Grand Total = 30 Marks
Duration = 2 Hours

Section A:	Total: 4 marks
Q1). Multiple choice questions (4 MCQ x 1 mark each)	
Applied Biochemistry - 02 marks (2 MCQ)	
Applied Nutrition & Dietetics - 0 2 marks (2 MCQ)	
Section B: (Applied Biochemistry questions)	Total: 7 marks
Q2.) Very Short Answer Questions: (Any 1) a. b.	(1x 2= 2 marks)
Q3) Short Answer Questions: (Any1) a. b.	$(1 \times 5 = 5 \text{ marks})$
Section C: (Applied Nutrition & Dietetics Questions)	Total: 19 marks
Q5) Very Short Answer Questions: (Any2) a. b. c.	$(2 \times 2 = 4 \text{ marks})$
Q6) Short Answer Questions: (Any 1) a. b.	$(1 \times 5 = 5 \text{ marks})$
Q7.) Essay Questions: (Any one) a. b.	(1 x10 =10 marks)



(Deemed University u/s of UGC Act,1956) Grade 'A++' Accredited by NAAC **B.Sc. NURSING CURRICULUM**

Ouestion Paper Format (University Exam)

 $(1 \times 10 = 10 \text{ marks})$

Second Semester – Applied Biochemistry & Applied Nu	utrition & Dietetics
	Grand Total = 75 Mark
	Duration 3 Hours
Section A:	Total: 25 marks
Q1). Multiple choice questions (12 MCQ x 1 mark each) Applied Biochemistry – 04 marks (4 MCQ)	
Applied Nutrition & Dietetics - 08 marks (8 MCQ)	
Section B: (Applied Biochemistry questions)	Total: 21marks
Q2.) Very Short Answer Questions: (Any Three) a.	(3x 2=6 marks)
b.	
c. d.	
Q3) Short Answer Questions: (Any three) a. b. c. d.	(3 x5 = 15 marks)
Section C: (Applied Nutrition & Dietetics Questions)	Total: 42 marks
Q5) Very Short Answer Questions: (Any Six) a. b. c. d. e.	(6x 2= 12 marks)
f. g. Q6) Short Answer Questions: (Any Four) a. b. c. d.	(4 x5 =20 marks)

Q7.) Essay Questions: (Any one)

a. b.



(Deemed University u/s of UGC Act, 1956) Grade 'A++' Accredited by NAAC

B.Sc. NURSING CURRICULUM

Question Paper Format (Sessional Exam I &II) Second Semester - HEALTH/NURSING INFORMATICS AND TECHNOLOGY

Grand Total = 30 Marl	СS
-----------------------	----

Duration	=2	Ho	urs
----------	----	----	-----

α	- 4				
•	ecti	\mathbf{n}	n	Λ.	•
176	CU	w	и.	$\overline{}$	•

Q1). Multiple choice questions $(4 \times 1 \text{ mark} = 4 \text{ marks})$

Section B: Total: 20 marks

Q2.) Very Short Answer Question: (Any 3) (3x 2 marks=6 marks)

b.

c. d

Q3) Short Answer Questions: (Any 2)

 $(2 \times 5 \text{marks}) = 10 \text{ marks}$

b.

c.

Q4.) Essay Questions: (Any one)

 $(1 \times 10 \text{ marks} = 10 \text{ marks})$

b.

Question Paper Format (Collegiate Exam) Second Semester - HEALTH/NURSING INFORMATICS AND TECHNOLOGY

Grand Total = 25 Marks

Section A:

Q1). Multiple choice questions $(4 \times 1 \text{ mark} = 4 \text{ marks})$

Section B: Total: 20 marks

Q2.) Very Short Answer Questions: (Any 3) $(3x \ 2 \ marks = 6 \ marks)$

b.

c.

Q3) Short Answer Questions: (Any 1)

 $(1 \times 5 \text{marks}) = 5 \text{marks}$

a.

Q4.) Essay Questions: (Any one)

 $(1 \times 10 \text{ marks} = 10 \text{ marks})$

b.



(Deemed University u/s of UGC Act,1956) **Grade 'A++' Accredited by NAAC**

B.Sc. NURSING CURRICULUM

Question Paper Format (Sessional Exam I & II) Third Semester – APPLIED MICROBIOLOGY AND INFECTION CONTROL INCLUDING SAFETY

Grand Total = 30 Marks

Duration=2 Hours

Section A:	Total: 4 marks
Q1). Multiple choice question (4 MCQ x 1 mark each)	
Applied Microbiology- 02 marks (2 MCQ)	
Infection Control including safety - 02 marks (2 MCQ)	
Section B: (Applied Microbiology questions)	Total: 13 marks
Q2.) Very Short Answer Questions: (Any One) a. b.	(1x 2= 2 marks)
Q3) Short Answer Questions: (Any One) a. b.	$(1 \times 5 = 5 \text{ marks})$
Q4.) Essay Questions: (Any one) a. b.	(1 x6= 6 marks)
Section C: (Infection Control Including Safety Questions)	Total: 13 marks
Q5) Very Short Answer Questions: (Any one) a. b.	$(1 \times 2 = 2 \text{ marks})$
Q6) Short Answer Questions: (Any one) a. b.	$(1 \times 5 = 5 \text{ marks})$
Q7) Essay Questions: (Any one) a.	(1 x6 = 6 marks)

b.



(Deemed University u/s of UGC Act,1956)
Grade 'A++' Accredited by NAAC
B.Sc. NURSING CURRICULUM

Question Paper Format (University Exam) Third Semester - APPLIED MICROBIOLOGY AND INFECTION CONTROL INCLUDING SAFETY

Grand Total = 75 Marks

Duration = 3 Hours
Total: 13 marks

Section A: Total: 13 marks

Section A:	Total: 13 mari
Q1). Multiple choice question (13 MCQ x 1 mark each) Applied Microbiology - 06 marks (6 MCQ) Infection Control Including Safety - 07 marks (7 MCQ)	
Section B: (Applied Microbiology questions)	Total: 31marks
Q2.) Very Short Answer Question: (Any Three)	(3x 2=6 marks)
a. b. c. d.	
Q3) Short Answer Questions: (Any three)	(3 x5 = 15 marks)
 a. b. c. d. Q4.) Essay Questions: (Any one) a. b. Section C: (Infection Control Including Safety Questions) 	(1 x10= 10 marks) Total: 31 marks
Q5) Very Short Answer Questions: (Any Three) a. b. c. d.	(3x 2=6 marks)
Q6) Short Answer Questions: (Any three) a. b. c.	(3 x5 = 15 marks)
d. Q7) Essay Questions: (Any one) a. b	(1 x10= 10 marks)



(Deemed University u/s of UGC Act,1956) Grade 'A++' Accredited by NAAC B.Sc. NURSING CURRICULUM

Question Paper Format (Sessional Exam I &II) Third Semester – PHARMACOLOGY I& PATHOLOGY I

Grand Total = 30 Marks
Duration =02 Hours

Section A:	Total: 7 marks
Q1). Multiple choice question (7MCQ x 1 mark each)	
Pharmacology – 4 marks (4 MCQ)	
Pathology - 03 marks (3 MCQ)	
Section B: (Pharmacology)	Total: 14 marks
Q2.) Very Short Answer Question: (Any two) a. b. c.	(2x 2= 4 marks)
Q.)3 Essay Questions: (Any one) a. b.	(1 x10= 10marks)
Section B: (Pathology)	Total: 07marks
Q4) Very Short Answer Question: (Any two) a. b. c.	$(2 \times 2 = 4 \text{ marks})$
Q5) Short Answer Questions: (Any one)	(1x5 = 05 marks)
a. b.	



(Deemed University u/s of UGC Act,1956) **Grade 'A++' Accredited by NAAC**

B.Sc. NURSING CURRICULUM

Question Paper Format (Sessional Exam I &II)

Third Semester: Adult Health Nursing- I with Integrated PathophysiologyIncluding BCLS Module

Grand Total=30 Marks Duration = 03 Hours Total=04 Marks **Section A:** Q1) Multiple choice question (4MCQx1mark each) **Section B:** Total=26 Marks **Q2) Very Short Answer Question: (Any Three)** (3x2=6marks)b. c. d. Q3) Short Answer Questions : (Any Two) (2x5=10marks)a. b. c. **Section C: Total=10 Marks** Q4) Essay Questions: (Any One) (1x10=10marks) 2marks a i. ii. 3marks iii. 5marks b. i 2 marks ii. 3marks iii. 5 mark



(Deemed University u/s of UGC Act,1956) Grade 'A++' Accredited by NAAC B.Sc. NURSING CURRICULUM

Question Paper Format (University Exam) Third Semester - ADULT HEALTH NURSING-I

WITH INTEGRATED PATHOPHYSIOLOGYINCLUDING BCLS MODULE

	Grand Total=75Marks Duration =03 Hours
Section A:	Total=12 Marks
Q1) Multiple choice question (12MCQx1 mark each)	
Section B:	Total=33 Mark
Q2) Very Short Answer Questions: (Any Four)	(4x2=8marks)
a.	
b.	
c. d.	
e.	
Q3) Short Answer Questions : (Any Five)	
rks)a.	(5x5=25ma
b.	
c.	
d.	
e. f.	
Section C:	Total = 30 Marks
Q4) Essay Questions: (Any Two)	(2x15=30marks)
a i.	2 marks
ii	5 marks
iii.	8 marks
b. i	2 marks
ii	5 marks
iii	8 marks
c. i.	2 marks
ii	5 marks
iii.	8 marks



(Deemed University u/s of UGC Act,1956) Grade 'A++' Accredited by NAAC B.Sc. NURSING CURRICULUM

Question Paper Format (Sessional Exam I &II) Fourth Semester – PHARMACOLOGY II & PATHOLOGY II& GENETICS

Grand Total = 30 Marks
Duration = 02 Hours

Total: 7 marks Section A: Q1). Multiple choice question (7MCQ x 1 mark each) Pharmacology – 3 marks (3 MCQ) Pathology - 03 marks (3 MCQ) Genetics -01 marks (1 MCQ) **Section B: (Pharmacology)** Total: 12 marks Q2.) Very Short Answer Questions: (Any one) (1x 2= 2 marks)b. c. Q3.) Essay Questions: (Any one) $(1 \times 10 = 10 \text{marks})$ a. b. Total: 07marks **Section B: (Pathology)** Q4) Very Short Answer Question: (Any one) $(1 \times 2 = 2 \text{ marks})$ b. c. Q5) Short Answer Questions: (Any one) (1x5 = 05 marks)a. b. **Section C: (Genetics) Total: 04marks Q6.** Very Short Answer Question: (Any two) $(2 \times 2 = 2 \text{ marks})$

a. b. c.



KAMOTHE, NAVI MUMBAI

(Deemed University u/s of UGC Act,1956) Grade 'A++' Accredited by NAAC B.Sc. NURSING CURRICULUM

Question Paper Format (University Exam Fourth Semester – Pharmacology & Pathology (I& II) and Genetics

Grand Total = 75 Marks
Duration = 03 Hours

Section A: Q1). Multiple choice question (14 MCQ x 1 mark each)	Total: 14 marks
Pharmacology - 07 marks (7 MCQ)Pathology - 04 marks (4 N Section B: (Pharmacology)	MCQ) Genetics –03 marks (3MCQ) Total: 31 mark
Q2.) Very Short Answer Question: (Any three)	(3x 2= 6 marks)
a.	
b.	
C.	
d	
Q3) Short Answer Questions: (Any three)	(3x5=15 marks)
a	
b	
C	
d Od) Faran Oraștiana (Annana)	(1 10 10 1)
Q4) Essay Questions: (Any one)	(1 x10= 10marks)
a. b.	
Section B: (Pathology)	Total: 21 marks
Q5) Very Short Answer Question: (Any three)	(3x 2= 6 marks)
a.	(5A 2- 6 HRIKS)
b.	
c	
d	
Q6) Short Answer Questions: (Any three)	(3x5=15 marks)
a	
В	
C	
d	
Section C: (Genetics)	Total: 09 marks
Q7) Short Answer Question: (Any two)	$(2 \times 2 = 4 \text{ marks})$
a.	
b.	
c	
Q 8) Short Answer Questions: (Any one)	(1x5 = 05 marks)
a.	
b.	



KAMOTHE, NAVI MUMBAI

(Deemed University u/s of UGC Act,1956)

Grade 'A++' Accredited by NAAC

B.Sc. NURSING CURRICULUM

Question Paper Format (Sessional Exam I &II) Fourth Semester-ADULT HEALTH NURSING - II WITH INTEGRATED PATHOPHYSIOLOGY INCLUDING GERIATRIC NURSING AND PALLIATIVE CARE MODULE

Grand Total = 30 Marks Duration =02 Hours Section A: Total = 04 MarksQ1) Multiple choice question (4 MCQ x 1 mark each) **Section B:** Total = 16 Marks **Q2) Very Short Answer Question: (Any Three)** $(3 \times 2 = 6 \text{ marks})$ a. b. c. $(2 \times 5 = 10 \text{ marks})$ Q3) Short Answer Questions: (Any Two) b. c. **Section C: Total = 10 Marks** Q4) Essay Questions: (Any One) $(1 \times 10 = 10 \text{ marks})$ 2 marks a.i. 3 marks ii. 5 marks iii. b.i. 2 marks 3 marks ii. 5 marks iii.



KAMOTHE, NAVI MUMBAI

(Deemed University u/s of UGC Act,1956) Grade 'A++' Accredited by NAAC B.Sc. NURSING CURRICULUM

Question Paper Format (University Exam) Fourth Semester -ADULT HEALTH NURSING - II WITH INTEGRATED PATHOPHYSIOLOGYINCLUDING GERIATRIC NURSING AND PALLIATIVE CARE MODULE

Grand Total = 75 Marks Duration = 03 Hours

	Duratio
Section A:	Total = 12 Marks
Q1) Multiple choice question (12 MCQ x 1 mark each)	
Section B:	Total = 33 Marks
Q2) Very Short Answer Question: (Any Four)	$(4 \times 2 = 8 \text{ marks})$
a. b. c. d. e.	
Q3) Short Answer Questions : (Any Five)	$(5 \times 5 = 25 \text{ marks})$
a. b. c. d. e.	
f. Section C:	Total = 30 Marks
Q4) Essay Questions : (Any two)	$(2 \times 15 = 30 \text{ marks})$
a. i. ii. iii.	2 marks 5 marks 8 marks
b. i.	2 marks
ii. iii.	5 marks 8 marks
C i.	2 marks
ii.	5 marks
iii	8 marks



KAMOTHE, NAVI MUMBAI

(Deemed University u/s of UGC Act,1956) Grade 'A++' Accredited by NAAC B.Sc. NURSING CURRICULUM

Question Paper Format (Sessional Exam I &II) Fourth Semester – PROFESSIONALISM, PROFESSIONAL VALUES AND ETHICS INCLUDINGBIOETHICS

Grand Total = 30 Marks Duration =02Hours Section A: $(4 \times 1 \text{ mark} = 4 \text{ marks})$ Q1). Multiple choice question **Section B:** Total: 26 marks Q2.) Very Short Answer Question: 2 marks each (Any 3) (3x 2 marks=6 marks) b. c. d Q3) Short Answer Questions: (Any two) $(2 \times 5 \text{marks}) = 10 \text{ marks}$ b. c. Q4.) Essay Questions: (Any one) $(1 \times 10 \text{ marks} = 10 \text{ marks})$ a. b. Question Paper Format (Collegiate Exam) Fourth Semester - PROFESSIONALISM, PROFESSIONAL VALUES AND ETHICS INCLUDING **BIOETHICS** Grand Total = 25 Marks Section A: Q1). Multiple choice question $(4 \times 1 \text{ mark} = 4 \text{ marks})$ **Section B: Total: 21marks** Q2.) Very Short Answer Question: 2 marks each(Any three) (3x 2 marks = 6 marks)a. b.

 $(1 \times 5 \text{marks} = 5 \text{ marks})$

 $(1 \times 10 \text{ marks} = 10 \text{ marks})$

Q3) Short Answer Questions: (Any one)

Q4.) Essay Question: (Any one)

a. b.

b.



KAMOTHE, NAVI MUMBAI

(Deemed University u/s of UGC Act,1956) Grade 'A++' Accredited by NAAC B.Sc. NURSING CURRICULUM

Question Paper Format (Sessional Exam I &II) Fifth Semester-Community Health Nursing I including Environmental Science & Epidemiology

Grand Total = 30 Marks Duration =02 Hours
Total = 04 Marks
Total = 16 Marks
$(3 \times 2 = 6 \text{ marks})$
(2 x 5 = 10 marks)
Total = 10 Marks (1 x 10 = 10 marks)
2 marks 5 marks 8 marks 2 marks 5 marks 8 marks



KAMOTHE, NAVI MUMBAI

(Deemed University u/s of UGC Act,1956) Grade 'A++' Accredited by NAAC B.Sc. NURSING CURRICULUM

Question Paper Format (University Exam) Fifth Semester-Community Health Nursing I including Environmental Science & Epidemiology

Grand Total = 75 Marks Duration = 03 Hours Total = 12 Marks **Section A:** Q1) Multiple choice question (12 MCQ x 1 mark each) **Section B:** Total = 33 Marks **Q2) Very Short Answer Question: (Any Four)** $(4 \times 2 = 8 \text{ marks})$ a. b. c. d. e. Q3) Short Answer Questions : (Any Five) $(5 \times 5 = 25 \text{ marks})$ a. b. c. d. e. f. **Section C:** Total = 30 Marks Q4) Essay Questions : (Any two) $(2 \times 15 = 30 \text{ marks})$ 2 marks a. i. ii. 5 marks 8 marks iii. b. i. 2 marks 5 marks ii. iii. 8 marks C i. 2 marks ii. 5 marks 8 marks iii.



KAMOTHE, NAVI MUMBAI

(Deemed University u/s of UGC Act,1956) Grade 'A++' Accredited by NAAC B.Sc. NURSING CURRICULUM

Question Paper Format (Sessional Exam I &II) Fifth Semester-Educational Technology/Nursing Education

	Grand Total = 30 Marks Duration =02 Hours
Section A: Q1) Multiple choice question (4 MCQ x 1 mark each	Total = 04 Marks
Section B:	Total = 16 Marks
Q2) Very Short Answer Question: (Any Three)	$(3 \times 2 = 6 \text{ marks})$
 a. b. c. d. Q3) Short Answer Questions: (Any Two) a. b. c. 	(2 x 5 = 10 marks)
Section C:	Total = 10 Marks
Q4) Essay Questions : (Any One)	$(1 \times 10 = 10 \text{ marks})$
a. i. 	2 marks
11 :::	5 marks 8 marks
111. b. i.	2 marks
ii	5 marks
iii.	8 marks



KAMOTHE, NAVI MUMBAI

(Deemed University u/s of UGC Act,1956) Grade 'A++' Accredited by NAAC B.Sc. NURSING CURRICULUM

Question Paper Format (University Exam) Fifth Semester-Educational Technology/Nursing Education

	Grand Total = 75 Marks
	Duration =03Hours
Section A:	Total = 12 Marks
Q1) Multiple choice question (12 MCQ x 1 mark each)	
Section B:	Total = 33 Marks
Q2) Very Short Answer Question: (Any Four)	$(4 \times 2 = 8 \text{ marks})$
a.	
b.	
c.	
d.	
e.	
Q3) Short Answer Questions : (Any Five)	$(5 \times 5 = 25 \text{ marks})$
a.	
b.	
c.	
d.	
e.	
f. Section C:	Total = 30 Marks
Q4) Essay Questions : (Any two)	$(2 \times 15 = 30 \text{ marks})$
a. i.	2 marks
ii	5 marks
iii.	8 marks
b. i.	2 marks
ii	5 marks

8 marks 2 marks

5 marks

8 marks

iii.

ii

iii.

c. i.



KAMOTHE, NAVI MUMBAI

(Deemed University u/s of UGC Act,1956) Grade 'A++' Accredited by NAAC B.Sc. NURSING CURRICULUM

Question Paper Format (Sessional Exam I &II) Fifth Semester – Introduction to Forensic Nursing

Grand Total = 30 Marks Duration =02 Hours Section A: Total = 04 Marks Q1) Multiple choice question (4 MCQ x 1 mark each) **Section B:** Total = 16 Marks**Q2) Very Short Answer Question: (Any Three)** $(3 \times 2 = 6 \text{ marks})$ a. b. c. d. Q3) Short Answer Questions: (Any Two) $(2 \times 5 = 10 \text{ marks})$ b. c. **Section C:** Total = 10 MarksQ4) Essay Questions: (Any One) $(1 \times 10 = 10 \text{ marks})$ 2 marks a. i. 5 marks ii iii. 8 marks 2 marks b. i. 5 marks ii iii. 8 marks



(Deemed University u/s of UGC Act,1956) Grade 'A++' Accredited by NAAC B.Sc. NURSING CURRICULUM

Question Paper Format (Collegiate Exam) Fifth Semester – Introduction to Forensic Nursing

Grand Total = 25 Marks	
Section A:	
Q1). Multiple choice question	(4 x 1 mark = 4 marks)
Section B: Total: 21marks	
Q2.) Very Short Answer Question: 2 marks each(Any 3)	(3x 2 marks = 6 marks)
a.	
b.	
c d	
Q3) Short Notes: 5 marks each (Any 1)	$(1 \times 5 \text{marks} = 5 \text{ marks})$
a. b.	
o.	
Q4.) Long Answer Question: 6 marks (Any one)	(1 x10 marks = 10 marks)
a.	
b.	



(Deemed University u/s of UGC Act,1956) Grade 'A++' Accredited by NAAC B.Sc. NURSING CURRICULUM

Question Paper Format (Sessional Exam I &II) Sixth Semester- Child Health Nursing (I & II)

Grand Total = 30 Marks Duration =02 Hours Total = 04 Marks **Section A:** Q1) Multiple choice question (4 MCQ x 1 mark each) **Section B:** Total = 16 Marks **Q2) Very Short Answer Question: (Any Three)** $(3 \times 2 = 6 \text{ marks})$ a. b. c. d. Q3) Short Answer Questions: (Any Two) $(2 \times 5 = 10 \text{ marks})$ b. c. **Section C:** Total = 10 Marks $(1 \times 10 = 10 \text{ marks})$ Q4) Essay Questions: (Any One) 2 marks a. i. 5 marks ii iii. 8 marks b. i. 2 marks ii 5 marks iii. 8 marks



(Deemed University u/s of UGC Act,1956) Grade 'A++' Accredited by NAAC B.Sc. NURSING CURRICULUM

Question Paper Format (University Exam) Sixth Semester-Child Health Nursing (I & II)

	9 ,
Grand Total = 75 Marks	
Section A:	Total = 12 Marks
Q1) Multiple choice question (12 MCQ x 1 mark each)	
Section B:	Total = 33 Marks
Q2) Short Answer Question: 2 Marks Each (Any Four)	$(4 \times 2 = 8 \text{ marks})$
a.	
b.	
C.	
d.	
e.	
Q3) Short Notes : 5 Marks each (Any Five)	$(5 \times 5 = 25 \text{ marks})$
a.	
b.	
c.	
d.	
e.	
f.	
Section C: Q4) Long Answer Question: 15 marks(Any two)	Total = 30 Marks (2 x 15 = 30 marks)
a.i	2marks
ii	5 marks
iii	8 marks
b.i	2marks
ii	5 marks
iii	8 marks
c.i	2marks
Ii	5 marks

8 marks

iii



(Deemed University u/s of UGC Act,1956) Grade 'A++' Accredited by NAAC B.Sc. NURSING CURRICULUM

Question Paper Format (Sessional Exam I &II) Sixth Semester-Mental Health Nursing (I & II)

Grand Total = 30 Marks Duration =02 Hours Total = 04 Marks **Section A:** Q1) Multiple choice question (4 MCQ x 1 mark each) **Section B:** Total = 16 Marks **Q2) Very Short Answer Question: (Any Three)** $(3 \times 2 = 6 \text{ marks})$ a. b. c. d. Q3) Short Answer Questions: (Any Two) $(2 \times 5 = 10 \text{ marks})$ b. c. **Section C:** Total = 10 Marks $(1 \times 10 = 10 \text{ marks})$ Q4) Essay Questions: (Any One) 2 marks a. i. 5 marks ii iii. 8 marks b. i. 2 marks ii 5 marks iii. 8 marks



(Deemed University u/s of UGC Act,1956) Grade 'A++' Accredited by NAAC B.Sc. NURSING CURRICULUM

Question Paper Format (University Exam) Sixth Semester-Mental Health Nursing (I & II)

	5008 (1 & 11)
	Grand Total = 75 Marks
	Duration =03Hours
Section A:	Total = 12 Marks
Q1) Multiple choice question (12 MCQ x 1 mark each)	
Section B:	Total = 33 Marks
Q2) Very Short Answer Question: (Any Four)	$(4 \times 2 = 8 \text{ marks})$
a.	
b.	
c.	
d.	
e.	
Q3) Short Answer Questions : (Any Five)	$(5 \times 5 = 25 \text{ marks})$
a.	
b.	
c.	
d.	
e.	
f. Section C:	Total 20 Mayles
Q4) Essay Questions : (Any two)	Total = 30 Marks (2 x 15 = 30 marks)
a. i.	2 marks
ii	5 marks
iii.	8 marks
b. i.	2 marks
ii	5 marks
iii.	8 marks
c. i.	2 marks
ii	5 marks
iii.	8 marks



(Deemed University u/s of UGC Act,1956) Grade 'A++' Accredited by NAAC B.Sc. NURSING CURRICULUM

Question Paper Format (Sessional Exam I &II) Sixth Semester-Nursing Management & Leadership

Grand Total = 30 Marks Duration =02 Hours Total = 04 Marks **Section A:** Q1) Multiple choice question (4 MCQ x 1 mark each) **Section B:** Total = 16 Marks **Q2) Very Short Answer Question: (Any Three)** $(3 \times 2 = 6 \text{ marks})$ a. b. c. d. Q3) Short Answer Questions: (Any Two) $(2 \times 5 = 10 \text{ marks})$ a. b. c. **Section C:** Total = 10 Marks $(1 \times 10 = 10 \text{ marks})$ Q4) Essay Questions: (Any One) 2 marks a. i. 5 marks ii iii. 8 marks 2 marks b. i. ii 5 marks iii. 8 marks



(Deemed University u/s of UGC Act,1956) Grade 'A++' Accredited by NAAC B.Sc. NURSING CURRICULUM

Question Paper Format (University Exam) Sixth Semester-Nursing Management & Leadership

Grand Total = 75 Marks Duration = 03 **Hours** Total = 12 Marks **Section A:** Q1) Multiple choice question (12 MCQ x 1 mark each) **Section B:** Total = 33 Marks **Q2) Very Short Answer Question: (Any Four)** $(4 \times 2 = 8 \text{ marks})$ a. b. c. d. Q3) Short Answer Questions : (Any Five) $(5 \times 5 = 25 \text{ marks})$ a. b. c. d. e. f. **Section C:** Total = 30 Marks Q4) Essay Questions : (Any two) $(2 \times 15 = 30 \text{ marks})$ a. i. 2 marks ii 5 marks 8 marks iii. b. i. 2 marks ii 5 marks 8 marks iii. 2 marks c. i. ii 5 marks

8 marks

iii.



(Deemed University u/s of UGC Act,1956) Grade 'A++' Accredited by NAAC B.Sc. NURSING CURRICULUM

Question Paper Format (Sessional Exam I &II) Seventh Semester- Community Health Nursing II

Grand Total = 30 Marks Duration =02 Hours Section A: Total = 04 MarksQ1) Multiple choice question (4 MCQ x 1 mark each) **Section B: Total = 16 Marks Q2) Very Short Answer Question: (Any Three)** $(3 \times 2 = 6 \text{ marks})$ b. c. d. **Q3**) Short Answer Questions: (Any Two) $(2 \times 5 = 10 \text{ marks})$ a. b. c. **Section C: Total = 10 Marks** Q4) Essay Questions: (Any One) $(1 \times 10 = 10 \text{ marks})$ 2 marks a. i. 5 marks ii 8 marks iii. 2 marks b. i. 5 marks ii iii. 8 marks



(Deemed University u/s of UGC Act,1956) Grade 'A++' Accredited by NAAC B.Sc. NURSING CURRICULUM

Question Paper Format (University Exam) Seventh Semester - Community Health Nursing II

Grand Total = 75 Marks Duration = 03 Hours Section A: Total = 12 Marks Q1) Multiple choice question (12 MCQ x 1 mark each) **Section B:** Total = 33 Marks**Q2) Very Short Answer Question: (Any Four)** $(4 \times 2 = 8 \text{ marks})$ a. b. c. d. e. Q3) Short Answer Questions : (Any Five) $(5 \times 5 = 25 \text{ marks})$ a. b. c. d. e. f. Total = 30 Marks **Section C:** $(2 \times 15 = 30 \text{ marks})$ Q4) Essay Questions : (Any two) 2 marks a. i. ii 5 marks 8 marks iii. 2 marks b. i. ii 5 marks iii. 8 marks 2 marks c. i. 5 marks ii

8 marks

iii.



(Deemed University u/s of UGC Act,1956) Grade 'A++' Accredited by NAAC B.Sc. NURSING CURRICULUM

Question Paper Format (Sessional Exam I & II) Seventh Semester- Nursing Research & statistics

Grand Total = 30 Marks Duration = 02 Hours Total = 04 Marks **Section A:** Q1) Multiple choice question (4 MCQ x 1 mark each) Total = 16 Marks **Section B: Q2**) Very Short Answer Question: (Any Three) $(3 \times 2 = 6 \text{ marks})$ a. b. c. d. Q3) Short Answer Questions: (Any Two) $(2 \times 5 = 10 \text{ marks})$ a. b. c. **Section C:** Total = 10 Marks Q4) Essay Questions: (Any One) $(1 \times 10 = 10 \text{ marks})$ 2 marks a. i. 5 marks ii iii. 8 marks 2 marks b. i.

5 marks

8 marks

ii

iii.



(Deemed University u/s of UGC Act,1956) Grade 'A++' Accredited by NAAC B.Sc. NURSING CURRICULUM

Question Paper Format (University Exam) Seventh Semester- Nursing Research & statistics

Grand Total = 75 Marks Duration = 03HoursSection A: Total = 12 MarksQ1) Multiple choice question (12 MCQ x 1 mark each) **Section B:** Total = 33 Marks **Q2) Very Short Answer Question: (Any Four)** $(4 \times 2 = 8 \text{ marks})$ a. b. c. d. e. Q3) Short Answer Questions : (Any Five) $(5 \times 5 = 25 \text{ marks})$ a. b. c. d. e. f. **Section C:** Total = 30 Marks Q4) Essay Questions: (Any two) $(2 \times 15 = 30 \text{ marks})$ 2 marks a. i. 5 marks ii iii. 8 marks 2 marks b. i.

5 marks

8 marks 2 marks

5 marks

8 marks

ii

c. i.

iii.

ii iii.



(Deemed University u/s of UGC Act,1956) Grade 'A++' Accredited by NAAC B.Sc. NURSING CURRICULUM

Question Paper Format (Sessional Exam I &II) Seventh Semester- Midwifery/Obstetrics and Gynecology(OBG)Nursing (I & II)

Grand Total = 30 Marks Duration =02 Hours Total = 04 Marks**Section A:** Q1) Multiple choice question (4 MCQ x 1 mark each) **Section B:** Total = 16 Marks **Q2) Very Short Answer Question: (Any Three)** $(3 \times 2 = 6 \text{ marks})$ a. b. c. d. Q3) Short Answer Questions: (Any Two) $(2 \times 5 = 10 \text{ marks})$ b. c. **Section C:** Total = 10 Marks Q4) Essay Questions: (Any One) $(1 \times 10 = 10 \text{ marks})$ 2 marks a. i. 5 marks ii 8 marks iii. 2 marks b. i. 5 marks ii 8 marks iii.



(Deemed University u/s of UGC Act,1956) Grade 'A++' Accredited by NAAC B.Sc. NURSING CURRICULUM

Question Paper Format (University Exam) Seventh Semester- Midwifery/Obstetrics and Gynecology(OBG) Nursing (I & II)

Grand Total = 75 Marks Duration = 03 Hours Total = 12 Marks **Section A:** Q1) Multiple choice question (12 MCQ x 1 mark each) Total = 33 Marks **Section B: Q2) Very Short Answer Question: (Any Four)** $(4 \times 2 = 8 \text{ marks})$ a. b. c. d. Q3) Short Answer Questions : (Any Five) $(5 \times 5 = 25 \text{ marks})$ b. c. d. e. f. **Section C:** Total = 30 Marks Q4) Essay Questions : (Any two) $(2 \times 15 = 30 \text{ marks})$ 2 marks a. i. ii 5 marks iii. 8 marks b. i. 2 marks ii 5 marks 8 marks iii. 2 marks c. i. 5 marks ii iii. 8 marks



(Deemed to be University u/s 3 of UGC Act, 1956)

Grade 'A' Accredited by NAAC

Sector-01, Kamothe, Navi Mumbai -410 209 Tel 022-27432471, 022-27432994, Fax 022 -27431094

 $E\text{-mail-} \underline{registrar@mgmuhs.com} \ Website: \underline{www.mgmuhs.com}$

